# Troubleshooting FY23 Graduation Reports



The Ohio Department of Education funds development of EMIS training materials as part of the EMIS Alliance grant. There is an expectation that ITCs will utilize these materials in training provided to your districts. That said, there are restrictions on use of the EMIS Alliance materials as follows: Materials developed as part of the EMIS Alliance program must be provided at no cost to your training participants. If you utilize the EMIS Alliance training materials – in whole or in part – you must not charge participants a fee to attend the class where the materials are used. Likewise, you may <u>not</u> use the materials or any portion thereof in any event where a fee is charged to attend. Exceptions must be approved in writing by the Department of Education in advance of scheduling/promoting any event which may violate these restrictions.

Questions regarding appropriate use of EMIS Alliance materials, or requests for exception to the restrictions noted above, should be directed to Melissa Hennon [Melissa.Hennon@education.ohio.gov].



#### Outline

- Brief discussion of FY23 Graduation Requirements
- Overview of Reports
  - Level 2 Reports
    - Newly Assigned to Grad Cohort Report
    - Grad Cohort Year Status Reports
    - CTE Grad Cohort Reports
    - Grad Issues Please Review Report
    - Graduation Gen Issues Reports
  - Received Files
    - RPTCRD CCWMRdy Detail Report
    - RPTCRD CCWMRdy RPTONLY Report



## Class of 2023 Graduation Requirements

#### Graduation requirements and options

- Are extensive and go beyond the scope of this training
  - We will discuss specific parts of graduation requirements and options that are included as part of the current graduation reports
- Can be found by searching the ODE website for "Ohio's Graduation Requirements" or at this link
  - https://education.ohio.gov/Topics/Ohio-s-Graduation-Requirements

## Class of 2023 Graduation Requirements

#### Graduation requirements and options

- Credits
  - 20 credits in specific categories
- Demonstrate Competency
  - Earn 684 or higher on the EOC for ALG 1 and ELA2
    - OR Demonstrate competency thru an alternative demonstration
      - CCP, ACT or SAT, Career Experience or Technical Skill, or Military Enlistment
- Demonstrate Readiness
  - Earn 2 seals
    - One must be a state defined seal



#### Overview

- Graduation Reports
  - Generated using EMIS data reported by traditional districts, JVSDs, community schools, and STEM schools
  - Used to verify students have met certain graduation requirements as expected
  - Available to LEAs who report graduates through the Graduate Collection
    - JVSDs will receive the Level 2 CTE Grad Cohort reports (CTGR-XXX)
- This presentation will focus on troubleshooting the reports to verify graduation data



## **Graduation Reports**

- Can be used to verify
  - Student graduation cohort placement
  - Withdrawal and diploma dates
  - Student demonstration of competency
  - Student demonstration of readiness
  - Student demonstration of meeting course requirements
  - Graduation accountability data
- Graduation reports do not contain all data reported for graduates
- Graduation data not contained within the reports should be verified for accuracy and completeness

## **Accessing Graduation Reports**

#### From the Data Collector Graduate Collection (FY23) select the Level 2 Reports link



#### <u>Graduation Collection (FY23)</u>

FY23-G-Graduate: The FY23 Graduation (G) reporting period captures data related to graduating students. This data will include diploma information and... 🞐



**Submissions:** May 04, 2023 - October 13, 2023 (112 days till close)

Version: 3

Status: The collection was submitted June 20, 2023 at 11:23:48 AM

**Submission Status:** Processing Completed (June 20, 2023 at 11:23:52 AM)

**Submission Number:** 6 (attempt 1)

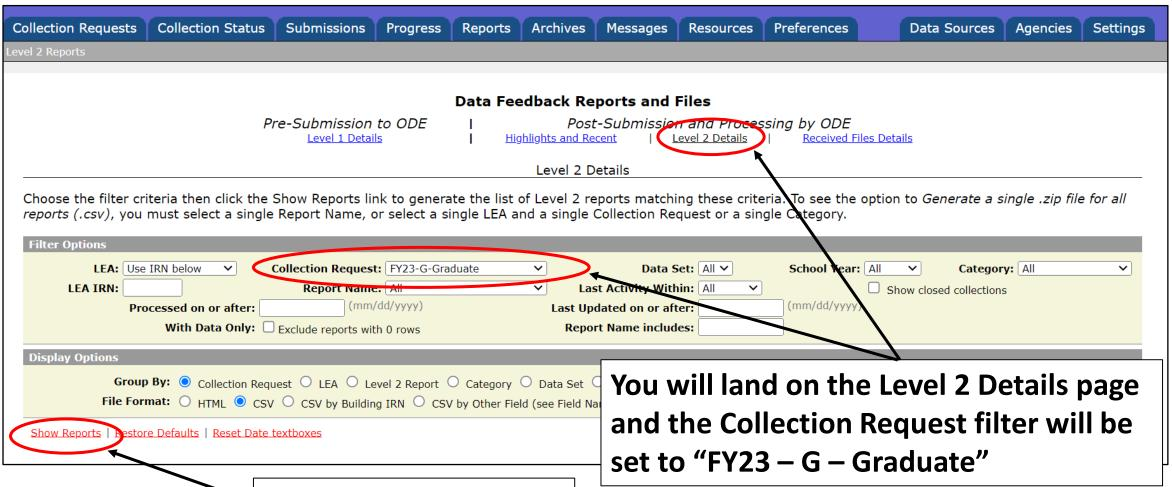
Actions: Start Collection

Add New Scheduled Collection Set Default Collection properties From ODE: Level 2 Reports

Prepare Outputs: View submission 6 Data

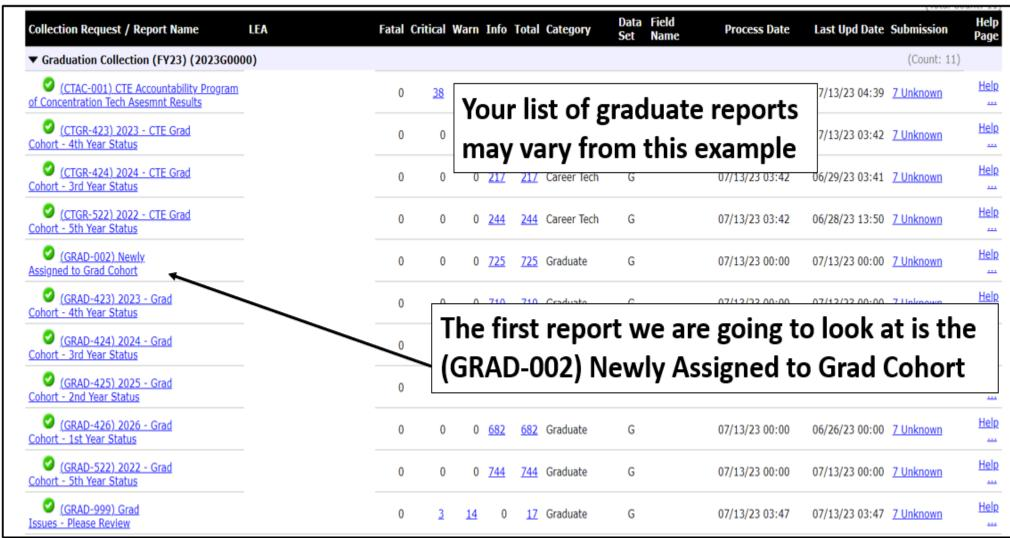


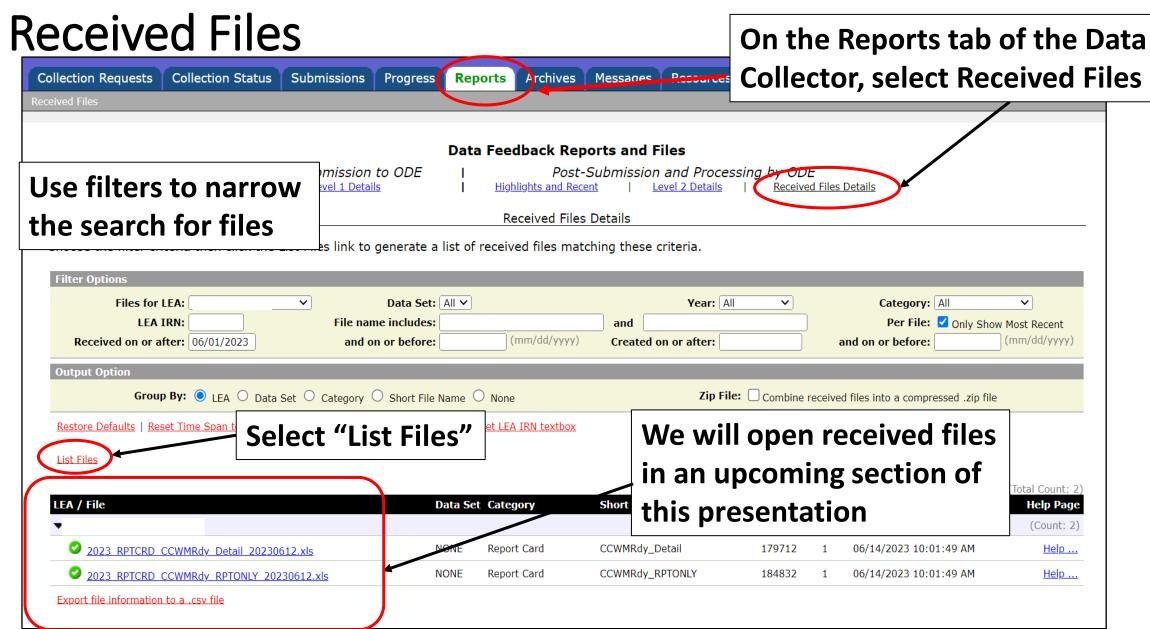
## Level 2 Reports



**Select "Show Reports"** 

## Level 2 Reports, cont'd





## Prepare the Report

#### Prepare your report for analysis

- Select header row and wrap text
- Freeze top row
- Justify column width
- Apply filters
- Better yet, use your macro!
- Use VLOOKUP to add names to Received Files
- See prior year versions of this presentation for step-by-step instructions
  - <a href="https://community.mcoecn.org/display/EM/EMIS+Alliance+Public+Space">https://community.mcoecn.org/display/EM/EMIS+Alliance+Public+Space</a>

#### Quick Check

Students graduating in 2023 have multiple ways to meet graduation requirements. EMIS data will be used to determine how the student met graduation requirements. Graduation reports will aid in determining if EMIS data has been reported correctly.

- What are your district's graduation requirements?
- Who is monitoring student progress?
- Who in your district do you work with to validate this data?

## Newly Assigned to Grad Cohort Report

## Newly Assigned to Grad Cohort Report

- Contains students that are being assigned to a graduation cohort during the first year they are assigned to any cohort
- For FY23, students on the report would not have been in any graduation cohort for any district prior to FY23
- Was previously available in the End of Year Student Collection and is now included in the Graduate Collection
- Important to review while data collections are open if corrections need to be made
- In some cases, a student's placement into an incorrect cohort can be appealed depending on timing of data reporting and appeals

## Newly Assigned to Grad Cohort, cont'd

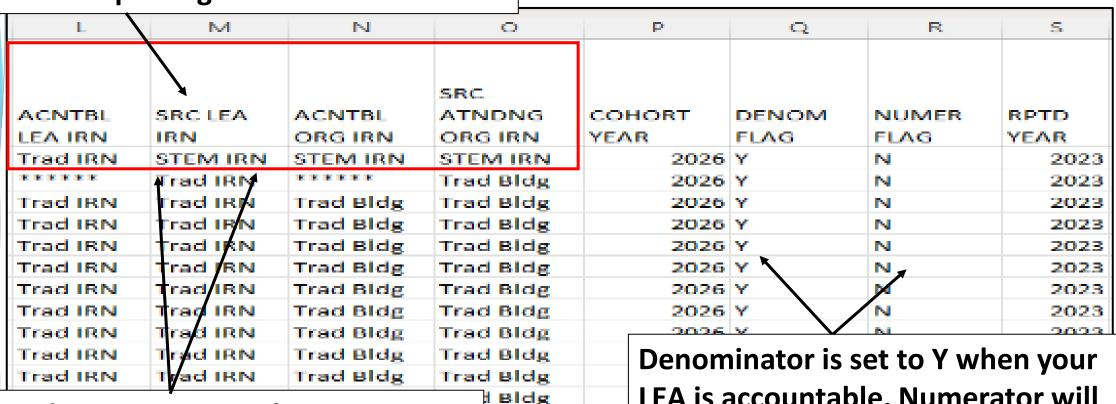
A student with EMIS ID and Name "Not Available" could be a STEM District student for which your LEA is accountable

We will filter on Result Codes in upcoming slides

1	А	В	С	D	E	F	G	Н	1	J	К
1	RPT DEST IRN	ERR SEV CODE	SSID	EmisID	Last Name	First Name	Middle Name	EVEL 2 REC TYPE CODE	REC TYPE DESCR	RESULT CODE	RESULT CODE DESCR
2	Trad IRN	I	MC8686666	Not Available	Not Available	Not Available	Not Available	GRAD-002		GR0000	Student accountable in this LEA
3	Trad IRN	I	QY4206262	Not Available	Not Available	Not Available	Not Available	GRAD-002		GR0000	Student accountable in this LEA
4	Trad IRN	I	MX6624420	Not Available	Not Available	Not Available	Not Available	GRAD-002		GR0000	Student accountable in this LEA
5	Trad IRN	I	GE4220648	Not Available	Not Available	Not Available	Not Available	GRAD-002		GR0000	Student accountable in this LEA
6	Trad IRN	L	PS6042204	123456789	Last	First	Middle	GRAD-002		GR0000	Student accountable in this LEA
7	Trad IRN	I	TG2608086	123456789	Last	First	Middle	GRAD-002		GR9998	Student accountable in State rate but not LEA
8	Trad IRN	I	VX8268462	123456789	Last	First	Middle	GRAD-002		GR9998	Student accountable in State rate but not LEA
9	Trad IRN	I	TC4266628	123456789	Last	First	Middle	GRAD-002		GR9998	Student accountable in State rate but not LEA
10	Trad IRN	I	UA2826202	123456789	Last	First	Middle	GRAD-002		GR0000	Student accountable in this LEA

## Newly Assigned to Grad Cohort, cont'd

IRNs can be used to determine which LEA is reporting the student



Bidg

Bldg

Note the appearance of a STEM IRN. The STEM District and Resident district are both accountable

LEA is accountable. Numerator will be N until the student is reported with an on-time diploma

Alliance

## Newly Assigned to Grad Cohort, cont'd

Т	U	V	W	X	Υ
STATE			ADD		
EQUIV	SUMTV		COHORT BY	SSID CHANGE	
GRADE	RACE	DISAB	GRAD	OR	
LEVEL	ETHNC	CNDTN	EVENT	DEACTIVATE	OVERID
CODE	CODE	FLAG	CODE	FLAG	FLAG
09	M	N	GRDIN	N	N
09	W	N	GRDIN	N	N
09	W	N	FYB9G	N	N
09	W	N	GRDIN	N	N
09	W	N	GRDIN ←	N	N
09	W	Υ	GRDIN	N	N
09	W	N	FYB9G	N	N
09	M	N	GRDIN	N	N
09	W	N	GRDIN	N	N
09	W	N	GRDIN	N	N
09	W	N	GRDIN	N	N
09	W	N	GRDIN	N	N
09	Α	N	GRDIN	N	N
11	В	N	FYB9G	N	N

Student added to the cohort based on grade level = GRDIN, Student added using the Fiscal Year Began 9<sup>th</sup> Grade Element = FYB9G

#### Filter on Result Codes

- Verify that all newly assigned students are appearing on the report as expected
- Filter on Result Code GR0000 Students who appear in the denominator for the district in their graduation cohort
  - Verify the newly assigned students to be in the correct cohort
  - Update EMIS data if appropriate and when collection is still open

## Filter on Result Codes, cont'd

- GR9997 Student accountability moved to another LEA
  - Example would be a student who transferred to another Ohio school district
- GR9998 Students who count at the state level
  - Examples are Autism and Jon Peterson Scholarship students, and students who are placed into institutions (How Received P or T)
- GR9999 Students who have exited the cohort
  - Example would be a student who moved out of state or withdrew to a non-public school

#### Quick Check

The Newly Assigned to Grad Cohort report can be very helpful in identifying students who have been assigned to a cohort during the current fiscal year. This can provide opportunities to make data corrections, or to file an appeal depending on timing.

- Can you verify that the cohort placements are correct for the students listed on the report?
- Are all students appearing on the report as expected?
- Are there any incorrect cohort assignments and can the data be changed, or appealed?

# **Grad Cohort Reports**

## **Graduation Cohort Reports**

- Reflect the status of students who have been assigned to a specific graduation cohort for graduation rate purposes
- Contain student graduate data that should be verified for accuracy and completeness
- Contain numerator and denominator data of the graduation rate for that cohort
- Contain flags that indicate certain graduation requirements were met

#### Graduation Rates and the LRC

2023 four year and 2022 five-year graduation rates will appear on the Local Report Card (LRC) in the fall of 2024.

- 2023 four-year graduation rate uses a denominator of students for which the district is accountable and a numerator of on time graduates
- 2022 five-year graduation rate uses a denominator of students for which the district is accountable and a numerator of four year on time graduates plus students who graduated within five years

## **Graduate Collection Level 2 Reports**

- For LEAs Reporting Graduates
  - (GRAD-423) 2023 Grad Cohort 4th Year Status
  - (GRAD-424) 2024 Grad Cohort 3rd Year Status
  - (GRAD-425) 2025 Grad Cohort 2nd Year Status
  - (GRAD-426) 2026 Grad Cohort 1st Year Status
  - (GRAD-522) 2022 Grad Cohort 5th Year Status
- For Dropout Prevention and Recovery (DPR) Schools Only
  - (GRAD-621) 2021 Grad Cohort 6th Year Status
  - (GRAD-720) 2020 Grad Cohort 7th Year Status
  - (GRAD-819) 2019 Grad Cohort 8th Year Status

## **Grad Cohort Report Columns**

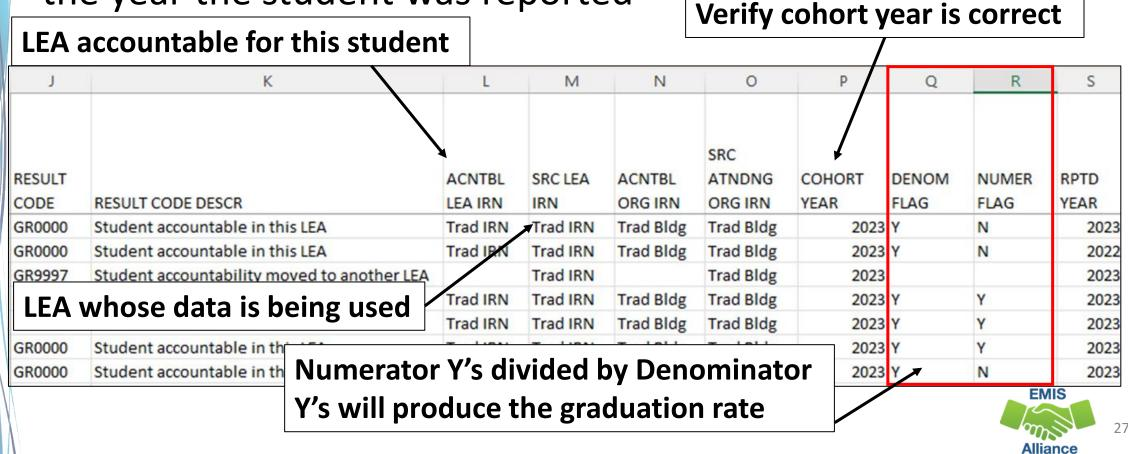
Columns A through G contain the IRN of the LEA receiving the report, Error Severity Codes, Student Names and Student IDs

• "Not Available" in the name columns indicate a student that the district is accountable for, not currently reporting to EMIS such as a STEM District student

A	Α	В	С	D	Е	F	G		Н	1
									LEVEL 2	
	RPT DEST	ERR SEV							REC TYPE	
1	IRN 💌	CODE	SSID	EmisID 💌	Last Name	First Nam 🔻	Middle Name	<b>S</b>	CODE 💌	REC TYPE DESCR
2	Trad IRN	I	XR1234567	Not Availal	Not Available	Not Availab	Not Available		GRAD-423	4YR 2023 Grad Cohort
3	Trad IRN	I <sub>K</sub>	TR1234567	123456803	Last Name	First Name	Middle Name		GRAD-423	4YR 2023 Grad Cohort
4	Trad IRN		RT1234567	123456806	Last Name	First Name	Middle Name		GRAD-423	4YR 2023 Grad Cohort
5	Tra	ovority.	Cadas a	ua lafa uma ati	ional <sup>ne</sup>	Middle Name	Cal	umne U	and I contain	
6	Tra AII C	11013	everity	Loues a	re Informati	ionai <sub>ne</sub>	Middle Name			
7	Trad IRN	<u> </u>	PD 1234567	123456870	Last Name	First Name	Middle Name	the	name d	of the report

Columns J through S contain Result Codes, IRNs, cohort year, graduation rate denominator and numerator values, as well as

the year the student was reported



Columns T through AC contain enrollment and withdrawal dates, withdrawal codes, along with demographic and Student Attribute - Date Effective Record (FD) values

T	U	V	W	X	Υ	Z	AA	AB	AC
ENRL DATE	WTHD DATE	WTHD REASON CODE	STATE EQUIV GRADE LEVEL CODE	SUMTV RACE ETHNC CODE	DISAB CNDTN FLAG	DISADV FLAG	LEP FLAG	FOSTER FLAG	HMLESS FLAG
2022-08-29 00:00:00.0	2023-05-19 00:00:00.0	99	12	W	N	Υ	N	N	N
2022-08-29 00:00:00.0	2023-05-19 00:00:00.0	99	12	В	N	Y	N	N	N
2022-08-29 00:00:00.0	2023-05-19 00:00:00.0	99	12	W	N	Y	N	N	N

Accountability calculations for the graduation rate use the most recently reported disadvantagement data. Students reported with a Disability, LEP, Foster, or Homeless code at any time once they begin 9<sup>th</sup> grade or are newly added to a cohort, will be included for accountability calculations.

Columns AD - AF contain Competency Requirements Met Flags

Did student meet competency graduation requirements?

AD	AE	AF
		*
A		CMPTC BY
		IEP
CMPTNC	CMPTC BY	EXMPT
REQ FLAG	<b>ALT FLAG</b>	FLAG
Y	N	N
N	Y	N
N	N	Y
N	N	N
N	N f	N

Did student meet graduation requirements via IEP exemptions? \*

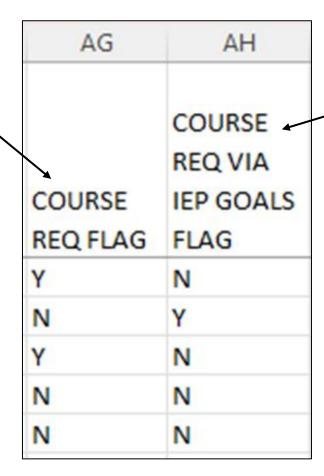
Did student meet competency graduation requirements via alternate assessments?

## **Alternative Competency Program Codes**

- Grad Cohort Reports reflect if a student met these reported alternative competency program codes
  - 520100 Alternative Competency College Credit Plus Requirement Met- Math and English CCP
  - 520101- Alternative Competency College Credit Plus Requirement Met- English CCP Only
  - 520102- Alternative Competency College Credit Plus Requirement Met- Math CCP Only
  - 520105 Alternative Competency Career Experience and Technical Skill Requirement Met

Columns AG and AH contain Credit Requirements Met Flags

Did student meet course graduation requirements?



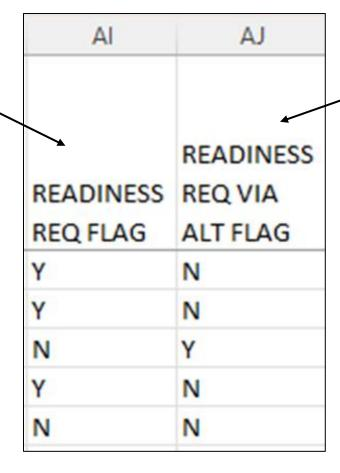
Did student meet course graduation requirements only through meeting IEP goals?

#### **How Elective Credits Are Determined**

- If a student has extra credits in one area, the extra credits are included in the elective count.
  - Any extra credits reported with a Core Area Code in English, Math, Science, or Social Studies get moved to electives.
  - Any credits reported with one of the following Core Area Codes get moved to electives: BUS, CTA, FAR, FLR, HEC, JTC, TEC, TEL, FIN.
  - Any TEM or TES credits where the credit value minus one is greater than zero get moved to electives.
- Any credits that the district believes should count towards the elective requirement need to be reported with one of the options above instead of ELE.

Columns AI and AJ contain Readiness Requirements Met Flags

Did student meet readiness graduation requirements?



Did student meet readiness graduation requirements via alternate assessments? \*

Columns AK through AN contain cohort placement, enrollment after diploma reported and diploma data

Add Cohort by Grad Event Code "GRDIN" –based on grade level "FYB9G" –based on fiscal year began ninth grade "Blank" indicates the student was not assigned to a cohort during this fiscal year

If Y for "Enrolled after Diploma Reported", verify data for accuracy

AK	AL	AM	AN
ADD			
COHORT BY	ENRL		
GRAD	AFTER		
EVENT	DIPLOMA	DIPLOMA	DIPLOMA RECEIV
CODE	RPTD FLAG	TYPE CODE	DATE
	N	1	2023-05-19 00:00:00.0
	N	1	2023-05-19 00:00:00.0
	N	1	2023-05-19 00:00:00.0
	N		
	•	type for a	00.00.00.0
		ne generat	
the CC	CWMRdy [	Detail repo	ort

Columns AO and AP contain SSID changes and override flags

AO	AP
SSID CHANGE	
OR	
DEACTIVATE	OVERID
FLAG	FLAG
N	N
N	N
N	N
N	N
N	N

When a student has an SSID change or deactivated SSID, the flag will be set to Y

- In ODDEX Grad Cohort the student's event code will be-
  - SIDCH SSID Change New SSID
  - SIDPV SSID Change Previous SSID
  - SIDDC SSID Deactivation New Current SSID
  - SIDDP SSID Deactivation Previous SSID

When a student has an approved appeal involving graduation data, the Override Flag will be set to Y

In ODDEX the Override Related Flag will be set to Y

#### Where Students Count for Graduation

In the next series of slides, we will filter on each result code and discuss each situation

- Currently there are four result codes which indicate where the student will count for accountability measures
  - Count in a district
  - Not count in any district or at the state level
  - Count at the state level
  - Count in a different district
- We will show how the student looks in ODDEX as we look at each result code

#### Result Codes and the Graduation Rate

#### Count in this LEA's graduation rate

- GR0000 Student accountable in this LEA
- Students the LEA is educating and or responsible for educating
- Students who are sent to a Special Education Coop
  - Sent to SE
- STEM District students count back to the resident district
  - STEM Building students count at both the building and district at the <u>educating</u> district
- Denominator Flag is set to Y for these students

# Result Codes and the Graduation Rate, cont'd

#### Do not count in this LEA's Graduation Rate

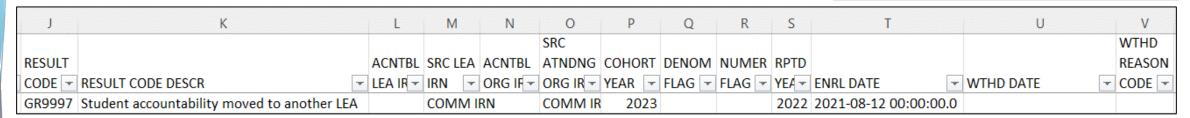
- GR9997 Student accountability moved to another LEA
  - 41 Transferred to Another Ohio School District
  - Could be other withdrawal code or blank
- GR9998 Student accountable in State rate but not LEA
  - Jon Peterson or Autism Scholarship student
  - How Received P, Q, or T
- GR9999 Student has exited Ohio rate
  - 40 Transferred to Another School District Outside of Ohio
  - 42 Transferred to a Private School
  - 43 Transferred to Home Schooling
  - 46 Transferred out of the United States
  - 52 Death
- Denominator Flag is set to N for these students

# Student Accountability Moved to Another LEA

#### Filter on Result Code GR9997

- 41 Transferred to Another Ohio School District
- Could be other withdrawal code or blank

#### **Section of Grad Cohort Report**



#### **Section of ODDEX Grad Cohort tab**

08/29/2022      ENROL - Enrollment/Bldg Change      M      New LEA IRN      2023      2023SBODE      N        07/01/2022      WTHSM - Summer Withdraw      41      Prior LEA IRN      2023      2023S3TRD      N	Event Date	Event Code	Key Event Data	Accountable LEA	Accountable Building	Data Source LEA	Data Source FY	Data Source Collection	Override Related
07/01/2022 WTHSM - Summer Withdraw 41 Prior LEA IRN 2023 2023S3TRD N	08/29/2022	ENROL - Enrollment/Bldg Change	M			New LEA IRN	2023	2023SBODE	N
	07/01/2022	WTHSM - Summer Withdraw	41			Prior LEA IRN	2023	2023S3TRD	N

The withdrawing district will see the enrollment into the new LEA but will not see the cohort placement in ODDEX

New LEA IRN will appear here

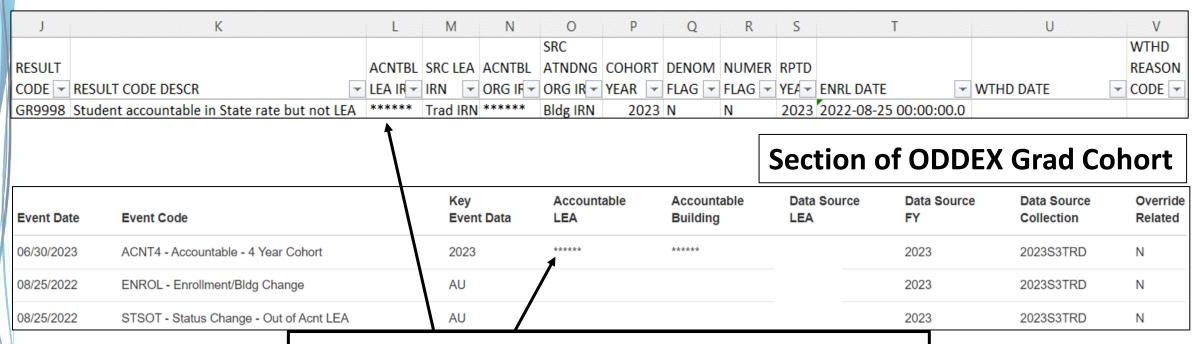


#### Student Accountable in State Rate but not LEA

#### Filter on Result Code GR9998

Example of an Autism Scholarship student

#### **Section of Grad Cohort Report**



Student accountable LEA IRN is \*\*\*\*\* and is not included in the graduation rate (N/N)

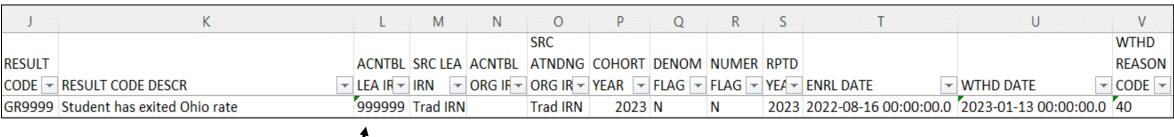


#### Student has Exited Ohio Rate

#### Filter on Result Code GR9999

• Example of a student withdrawn out of state – withdrawal code 40

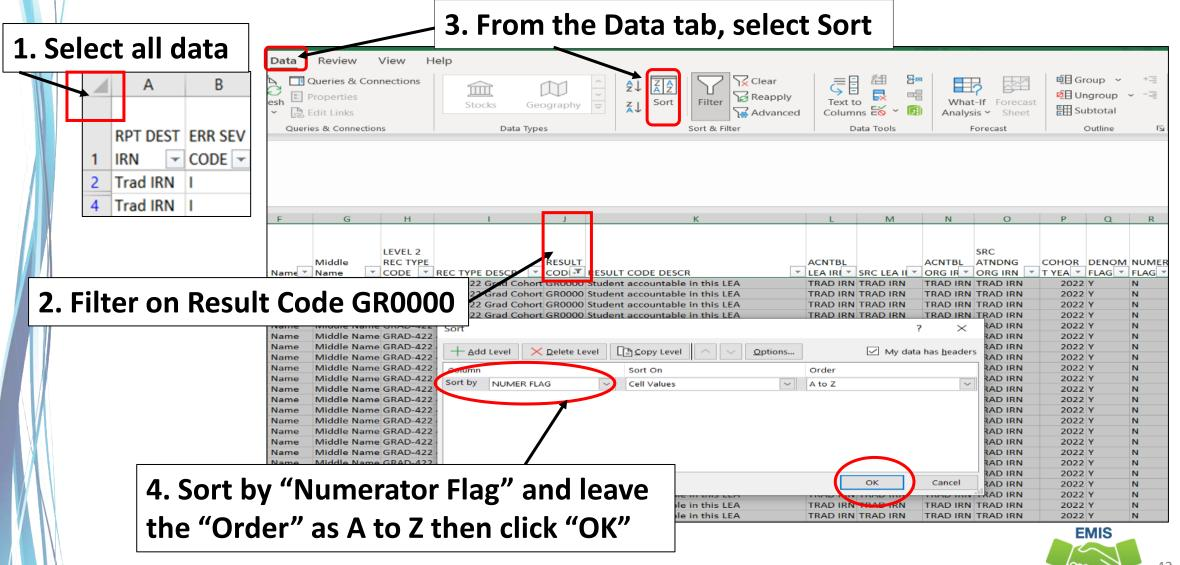
#### **Section of Grad Cohort Report**



						Section of O	DDEX Grad (	Cohort
Event Date	Event Code	Key Event Data	Accountable LEA	Accountable Building	Data Source LEA	Data Source FY	Data Source Collection	Override Related
06/30/2023	ACNT4 - Accountable - 4 Year Cohort	2023	999999	999999		2023	2023S3TRD	N
01/13/2023	WTHSY - School Year Wthdraw	40				2023	2023S3TRD	N
08/16/2022	ENROL - Enrollment/Bldg Change	*				2023	2023S3TRD	N

Student's Accountable IRN is 999999 and is not included in the graduation rate (N/N)

### Student Accountable in This LEA

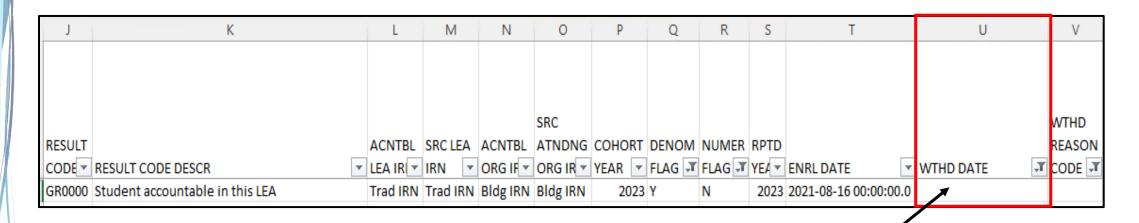


Alliance

# Student Accountable in This LEA, cont'd

Denominator = Y and Numerator = N

- Not Withdrawn/Non-Graduate
- These students not reported as graduates, verify data accuracy



Filter on blank withdrawal dates

# Student Accountable in this LEA, cont'd

Denominator = Y and Numerator = N

- Withdrawn with a 48 or 7# code/Non-Graduate
- These students were reported as dropouts, verify data accuracy

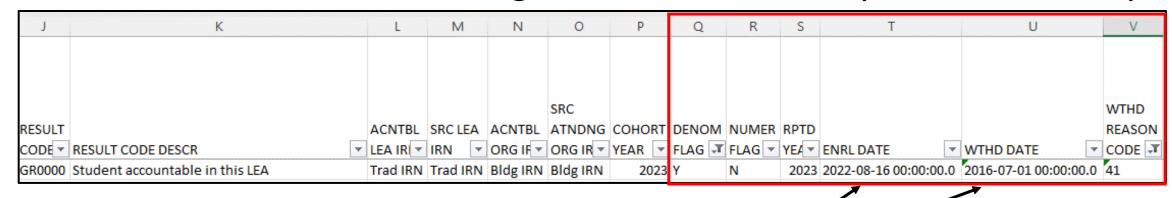
Filter on withdrawal codes of 48 and 7#

J	K	L	M	N	0	Р	Q	R	S	Т	U	V
												<b>→</b>
					SRC							WTHD
RESULT		ACNTBL	SRC LEA	ACNTBL	ATNDNG	COHORT	DENOM	NUMER	RPTD			REASON
CODE 🔻	RESULT CODE DESCR	LEA IRI ▼	IRN ▼	ORG IF ▼	ORG IR	YEAR 💌	FLAG 💌	FLAG 💌	YE/ 🔻	ENRL DATE	WTHD DATE	CODE 📲
GR0000	Student accountable in this LEA	Trad IRN	Trad IRN	Bldg IRN	Bldg IRN	2023	Υ	N	2023	2022-08-16 00:00:00.0	2022-11-15 00:00:00.0	71

### Student Accountable in This LEA, cont'd

#### Denominator = Y and Numerator = N

- Re-enroll after withdrawal (Could be any withdrawal code)
- Enrollment date is after withdrawal date
- No withdrawal of 99 or diploma reported
- Re-enrolled student did not graduate on time, verify data for accuracy

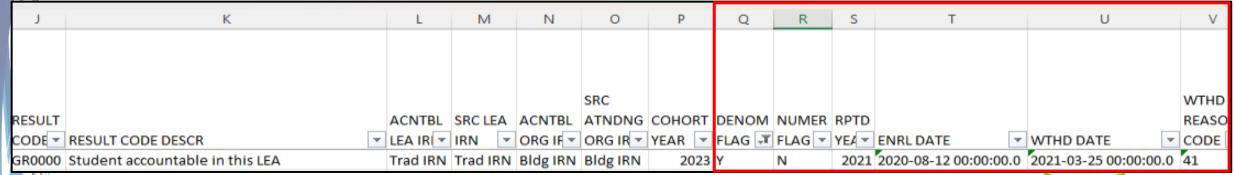


Notice that the enroll date is after the withdrawal date and the student has not graduated on time

## Student Accountable in This LEA, cont'd

Denominator = Y and Numerator = N (withdrawal date after enroll date)

- Withdrawn with a 41 but did not enroll elsewhere with the same SSID
- Did the student withdraw with a code that would have removed them from the cohort? (40, 42, 43, or 46?) If yes and documented, report a Withdraw Override Record (FC) in 23G
- Did the student enroll at another district with a different SSID? See upcoming slide to deactivate and link your SSID
- Did the student fail to enroll anywhere after withdrawing? If YES, leave as is.



# Withdrawal Override (FC) Record

Student reported as withdrawn to another district but remains in the withdrawing district's cohort

- SSIDs whose withdrawal was reported with an incorrect date or reason in a prior school year, and SSIDs for whom the EMIS reporting entity has received new information since the withdrawal was reported which indicates that the withdrawal reason should be updated in order for the student to properly count within the longitudinal graduation rate
- Report a Student Withdrawal Override (FC) Record in 23G to report a correct withdrawal code
- Retain documentation to support this change

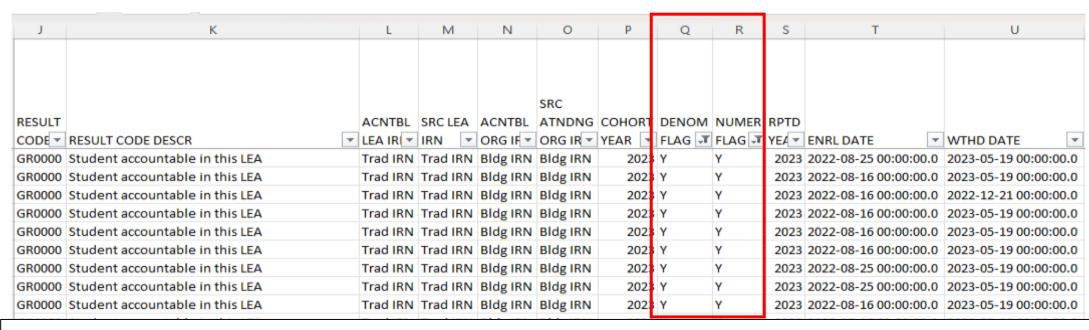
#### SSIDs and the Graduation Rate

- When a student moves from one LEA to another, the subsequent LEA must report the student with the same SSID as the prior district
- When a different SSID is reported by the subsequent LEA, the student will appear in both LEA graduation rates as he or she appears to be two different students
- If the prior district discovers that the withdrawn student remains in their graduation rate after their ability to report the student to EMIS has closed, they should delete (aka deactivate) their SSID on the SSID website and link it to the SSID being reported by the subsequent educating district

## Student Accountable in This LEA, cont'd

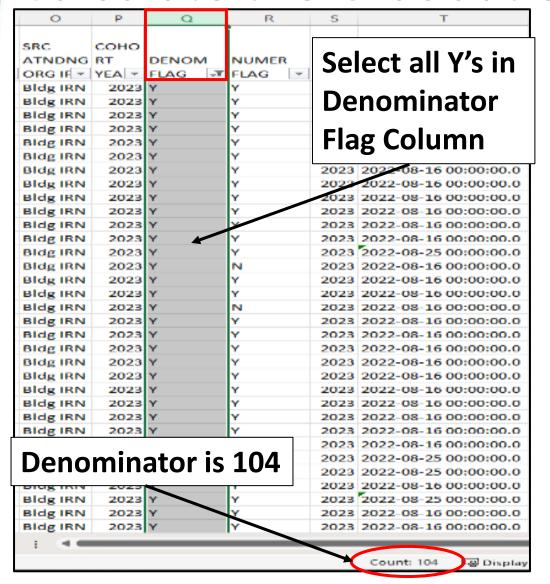
Denominator = Y and Numerator = Y (Filter on Numerator = Y)

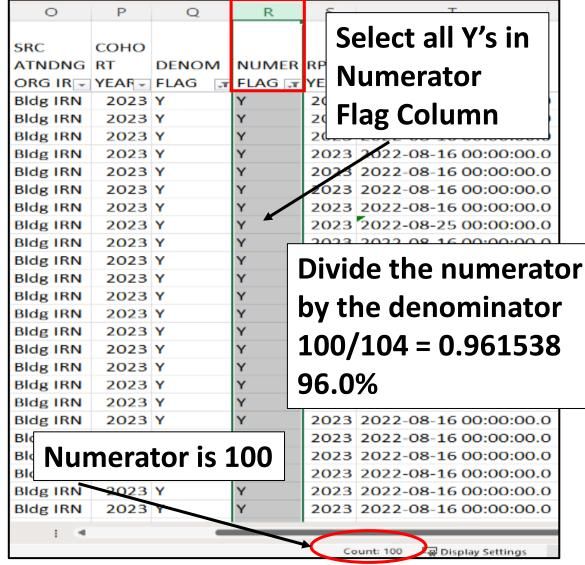
- Withdrawn 99 and Diploma Reported
- Are all graduates listed? Did these students actually graduate?



IMPORTANT! Before proceeding to the next slide, clear the Numerator Flag filter

#### Calculate the Graduation Rate





#### **Quick Check**

**Graduation Cohort** Reports allow districts to verify cohort members and to calculate their graduation rate for current cohort and future cohorts. These reports should be reviewed carefully to verify that all students are counting correctly.

- Are the students counting in your graduation rate correctly?
- Are you able to calculate your graduation rate?
- Have you reported Withdrawal
  Override (FC) Records as needed?

# **CTE Grad Cohort Reports**

### **CTE Grad Cohort Reports**

- Generated for traditional districts, community schools, STEM districts, and JVSDs
- Contain additional CTE related data not on Grad Cohort Year Status reports
  - JVSDs receive these reports
- Contain students who met the definition of a CTE Concentrator by graduation cohort
  - Students appear as accountable or in some cases, not accountable to the LEA
  - Students appear as accountable at only one LEA
  - The CTPD has no bearing on who shows up on the reports
- Data will be used as part of the CTE Local Report Card

# CTE Grad Cohort Reports, cont'd

- Level 2 Reports in the Graduation Collection
  - (CTGR-423) 2023 CTE Grad Cohort 4th Year Status
  - (CTGR-424) 2024 CTE Grad Cohort 3rd Year Status
  - (CTGR-425) 2025 CTE Grad Cohort 2nd Year Status
  - (CTGR-426) 2026 CTE Grad Cohort 1st Year Status
  - (CTGR-522) 2022 CTE Grad Cohort 5th Year Status
- Your LEA may receive none, or any number of these reports

### CTE Grad Cohort Report Columns

IRN of LEA receiving the report

Students will appear on only one row

4	A	В	С	D	E	F	G	Н	1
1	RPT DEST IRN	ERR SEV CODE	SSID	EMISID	LAST NAME	FIRST NAME	MIDDLE NAME	LEVEL 2 REC TYPE CODE	REC TYPE DESCR
2	JVS IRN	I	SQ2842206	123456789	Last	First	Middle	CTGR-423	4YR 2023 CTE Grad Cohort
3	JVS IRN	I	TD2400888	123456790	Last	First	Middle	CTGR-423	4YR 2023 CTE Grad Cohort
4	JVS IRN	I	TU2600208	123456814	Last	First	Middle	CTGR-423	4YR 2023 CTE Grad Cohort
5	JVS IRN	I	SV6008004	123456791	Last	First	Middle	CTGR-423	4YR 2023 CTE Grad Cohort
6	JVS IRN	I	SN4660460	123456795	Last	First	Middle	CTGR-423	4YR 2023 CTE Grad Cohort
7	JVS IRN	I	TX4826648	123456792	Last	First	Middle	CTGR-423	4YR 2023 CTE Grad Cohort
8	JVS IRN	I	TU4468222	123456793	Last	First	Middle	CTGR-423	4YR 2023 CTE Grad Cohort
9	JVS IRN	I .	TU2460280	123456794	Last	First	Middle	CTGR-423	4YR 2023 CTE Grad Cohort
10	JVS IRN	1	UP4628808	123456796	Last	First	Middle	CTGR-423	4YR 2023 CTE Grad Cohort

All Error Severity Codes are Informational

Name of the report

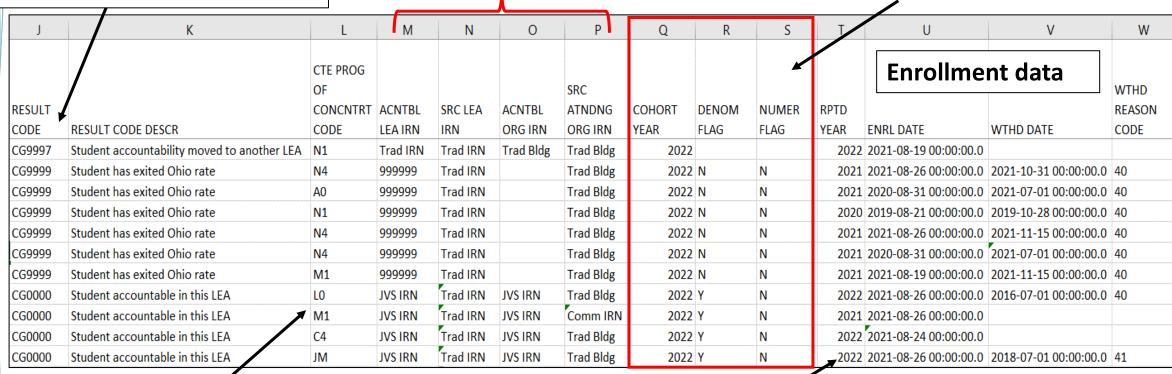


# CTE Grad Cohort Report Columns, cont'd

Four potential Result Codes and Descriptions

Accountable and Source IRNs

**Student's Cohort Year and Graduation Rate from the Grad Cohort Report** 



Last CTE Program of Concentration of the student in the district

The last year the student was a concentrator at your LEA



### CTE Grad Cohort Report Columns, cont'd

Non-traditional Flag will be Y if the student's reported gender is the non-traditional gender for the program of concentration

Single Parent Flag will be Y if the student is reported with the 305010 program code

X	Y	Z	AA	AB	AC	AD	AE	AF	AG	AH	Al	AJ	AK
N								*					
STATE													
EQUIV	SUMTV										ENRL		
GRADE	RACE	SUMTV	DISAB					NON	SINGLE		AFTER		
LEVEL	ETHNC	GENDER	CNDTN	DISADV	LEP	FOSTER	HMLESS	TRDTNL	PARENT	MIGRNT	DIPLOMA	DIPLOMA	DIPLOMA RECEIV
CODE	CODE	CODE	FLAG	FLAG	FLAG	FLAG	FLAG	FLAG	FLAG	FLAG	YEAR FLAG	TYPE CODE	DATE
10	w	M											
12	w	M	Y	Y	N	N	N	N	N	N	N	1	2023-06-17 00:00:00.0
12	В	F	N	Y	N	N	N	N	N	N	N		
12	В	M	N	Y	N	N	N	N	N	N	N		
12	M	F	N	Y	N	N	N	N	N	N	N		
11	w	F	N	N	N	N	N	N	N	N	N	1	2022-05-26 00:00:00.0
12	В	M	Y	Y	N	N	N			N	N		

Accountability calculations for the graduation rate use the most recently reported disadvantagement data. Students reported with a Disability, LEP, Foster, Homeless, or Migrant code at any time once they begin 9<sup>th</sup> grade or are newly added to a cohort, will be included for accountability calculations.

#### Filter on Result Code CG0000 (Informational)

- Student accountable in this LEA
  - Any LEA type receiving this report could be accountable including JVSDs
- Student is in the denominator for the LEA in their CTE Graduation Cohort
- In most cases this should be the most common result code received
- Verify that all students are appearing as expected
  - Check additional EMIS elements are correct

Filter on Result Code CG9997 (Informational)

- Student accountability moved to another LEA
- Student is a CTE Concentrator in the district, but the district is not the accountable LEA
- When a CTE Concentrator completes courses at more than one district during the school year, a tie breaker is used to determine which district is accountable for the CTE Grad measure.
  - First tie breaker-The district that has the greatest amount of actual CTE FTE generated for the student is the accountable district.
  - If the generated CTE FTE is the same for both districts than the second tiebreaker is completed.
  - Second tie breaker- The district that has the greatest amount of credit reported for the student is the accountable district.
- The district that is not accountable receives the CG9997 result code

#### Filter on Result Code CG9998 (Informational)

- Student counts at the state level if reported with "How Received" values-
  - P Court-Placed Students, Excluding Foster Care and facilities defined by ORC §2151.65 or §2152.41
  - Q- Court-Placed Students, facility defined by ORC §2151.65 or §2152.41, reporting district is educating.
  - T- Students Placed in Institutions, Non-Court Ordered

#### Filter on Result Code CG9999 (Informational)

- Student has exited the cohort
- Student was withdrawn with a code that removes them from the cohort
  - 40 Transferred to Another School District Outside of Ohio
  - 42 Transferred to a Private School
  - 43 Transferred to Home Schooling
  - 46 Transferred out of the United States
  - 52 Death
- Denominator Flag is set to N for these students

#### **Quick Check**

**CTE Grad Cohort** reports are designed to assist LEAs in the verification of career tech concentrators who are part of graduation cohorts. The reports can be helpful to district staff beyond the EMIS Coordinator.

- Are you receiving CTE Grad Cohort reports in your Graduate collection level 2 reports?
- Have you verified that grad cohort CTE concentrators are appearing as expected?
- Have you verified that the accountability elements are accurate on the report?

# Grad Issues Report

# **Grad Issues Report**

- Level 2 Report in the Graduate Collection
- Contains Result Codes that identify specific situations that should be reviewed
- Includes students from any current cohort report
  - 4-year 2023 and 5-year 2022 cohorts
  - Dropout Prevention and Recovery (DPR) schools 6-year 2021, 7-year 2020, and 8-year 2019
- In the next series of slides, we will filter on and discuss each result code

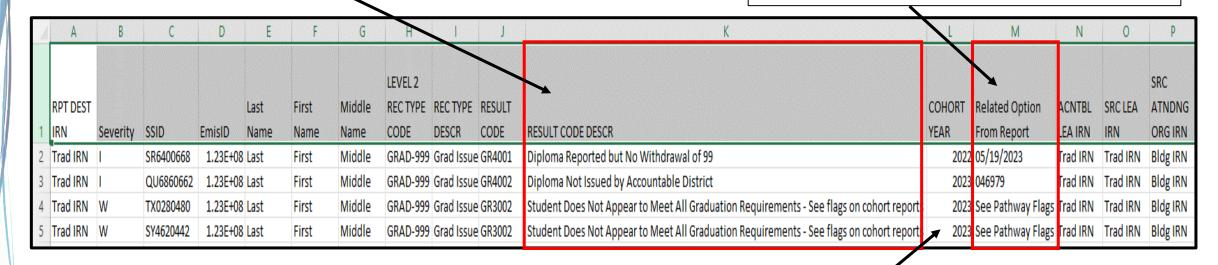
# **Grad Issues Report**

#### Seven result codes

A student can generate more than one result code

We will filter on each result code in the upcoming slides

"Related Option From Report" value contains additional data based on the result code



Student's cohort year

# Filter by Result Code

#### Filter on result code GR1001

- Enrolled after diploma year (Fatal)
  - Verify diploma date reported in 23G is correct
  - Will be generated once the student is reported in the FY24 school year
  - Graduating district would see this if re-reporting the student in FY24 after they were reported as a graduate
  - Graduating district will also see this if student enrolls in a different district after being reported as a graduate

# Filter by Result Code, cont'd

- Filter on result code GR2001
  - Withdrawal 99 with no diploma date/type reported (Critical)
    - Confirm accuracy of withdrawal reported
    - Does a diploma date/type need to be reported
    - If 99 reported in prior year in error, then ignore
    - In ODDEX, on the Grad Cohort tab, summer withdrawal dates will appear as 7/1/20XX and this is as intended

# Filter by Result Code, cont'd

#### Filter on result code GR2002

- No GC records reported for the student (Critical)
  - Verify Student Graduation Core Summary GC Records
    - Preview/Submission files in Graduate Collection
  - Could be received by an accountable district, such as the resident district of a STEM district student, or the resident district of a special education cooperative student
    - Ignore if these records are not required to be reported by your LEA
    - Verify that the educating district is reporting GC records

### **Complete Courses**

Students must meet state minimum requirement of 20 credits\*

• Districts may require more credits to graduate

Courses	Credits
English Language Arts	4
Health	1/2
Mathematics	4
Physical Education	1/2
Science	3
Social Studies	3
Electives	5

# **Graduate Collection Level 1 Validations**

- GC.1002(A) Has credits but less than 20
- GC.1002(B) Has zero credits

<sup>\*</sup>This is not a complete list of course/credit options. LEAs should consult the ODE website for additional information

# Filter by Result Code

#### Filter on result code GR3002

- Student Does Not Appear to Meet All Graduation Requirements
  - This check is looking at the current Competency, Course Requirements, and Readiness flags.
  - This result code is generated when the flag is set to "N" in all 3 areas

#### Filter on result code GR3003 (Currently Deactivated)

- Withdrawal date after diploma date (Warning)
- This check was active for a time but deactivated due to date issues

# Filter by Result Code

#### Filter on Result Code GR4001 -

- Diploma reported but no 99-withdrawal code reported (Informational)
  - Is the student a graduate and the reporting of a diploma is correct?
  - If not, remove the diploma date
  - If yes, then see the following steps to troubleshoot
  - For the following examples, End of Year Student Collection (FY23) is closed and Beginning of Year Student Collection (FY24) or SOES Beginning of Year Student Collection (FY24) are open

# Filter by Result Code, cont'd

- Student withdrew on or before the last day of school for 22-23 and a withdrawal code of 99 was not reported
  - Cannot report a Student Withdrawal Override (FC) record in 23G with a code of 99
    - FC record in Graduate Collection can only be used with withdrawal codes 40, 42, 43, 45, 46, 48, 51, 52, 81
  - Report a Student Withdrawal Override (FC) in 24S
    - Will clear the student from the Missing Student report in 24S
    - Will also clear up the GR4001 result code
- Student is a summer graduate, after the last day of school for 22-23 and before the first day of school for 23-24
  - Report the student's withdrawal in FY24S

### Filter by Result Code, cont'd

Another situation that could cause the GR4001 result code

- The diploma is reported, and the student has been withdrawn but the withdrawal code is not a 99
- Example: The student dropped out in February and was withdrawn with a 7x withdrawal code
  - The student shows up at the end of school and asks the district to accept credit for online classes the student took from a non-EMIS entity after the student dropped out
  - The district gives credit for the courses and issues the student a diploma
  - The district would report the student as a graduate but would not change the withdrawal code, so there would not be a 99-withdrawal code reported

### Filter by Result Code, cont'd

#### Filter on result code GR4002

- Diploma not issued by accountable district (Informational)
- Could be special education cooperative student
  - Diploma reported by educating district
  - Student accountable at resident district
- Could be a Dropout Prevention and Recovery (DPR) school student in the 6, 7 or 8-year cohort who didn't graduate
- Verify the data for accuracy

#### **Quick Check**

The Grad Issues report provides checks that can be used to verify graduation data. The report should be reviewed often as it is updated nightly and could change based on another LEA's reporting.

- Have your graduates been reported with correct diploma dates and withdrawal dates?
- Have you investigated each student on the report to verify data accuracy?
- Are you saving your work between report reviews?

# Graduation Gen Issues Reports

### Gen Issues for LEAs reporting Graduates

- Level 2 Reports in the Graduate Collection
- Appear only for the LEAs for which the check applies
- Typically, are generated 6 to 8 weeks prior to the end of the close of the collection and are generated once or twice per week
- Refer to the (GNIS-xxx) General Issues Report Explanation for additional information regarding these checks
- When a Gen Issues check appears, review the data and make corrections as appropriate. If the data is already correct, then ignore the check

#### Gen Issues 4yr and 5yr Checks

- Four checks on the 4YR Graduation rate and the 5YR Graduation rate
  - Graduation rate is equal to zero
  - Graduation rate is greater than or equal to 100%
  - Graduation rate is appearing as a null value
  - Graduation rate has changed 5% or more since the previous year
- Contact Adam Schiming for assistance if needed
  - adam.schiming@education.ohio.gov

#### Additional Gen Issues for DPR Schools

- Two checks on 6YR, 7YR, and 8YR Graduation rates for dropout recovery community schools\*
  - Graduate rate is equal to zero
  - Graduation rate has changed 5% or more since the previous year
- Contact Karlyn Geis for assistance if needed
  - karlyn.geis@education.ohio.gov

#### **Quick Check** Gen Issues reports are generated by offices outside of EMIS. They are intended to help LEAs identify potential issues with their data. Investigate the issue and contact the appropriate ODE contact for assistance as needed.

- Are you receiving Gen Issues reports in your Graduate collection level 2 reports?
- Are you able to identify if the issue is just stating a fact or if further investigation is needed?
- Do you need to reach out to the ODE contact responsible for the Gen Issues check?

# Report Card College, Career, Workforce, and Military Readiness Reports

### 2023\_RPTCRD\_CCWMRdy Detail Report

- Replaces the Prepared for Success Report
- Based on students in the 4-year graduation cohort only
- Decisions related to the data in this file are ongoing and subject to approval by the State Board of Education
  - ODE will provide updates to data elements and calculation decisions as they are determined
- File contains a single tab showing SSID level information for many metrics and industry credential points earned
- Contact Letitia Linville- Letitia.Linville@education.ohio.gov

### 2023\_RPTCRD\_CCWMRdy Report\_

						_				•	HONORS						
									ACT and SA	λT	DIPLOMA		AP an	d IB			
Α		В	С	С		D E		F	G	Н	I	J	K		L		
L	.EA_IRN	IRN cohort dist_irn org_irn ssid		act	sat	act_sat_met	honors_diploma	total_ap_3_pl	us total_ib_4	l_plus	met_ap_ib_re						
	123456	123456 2022 123456 123456 XXXXXXX		XXXXXXX	No	No	No	No				No					
		CCP CTAG								INDUSTR	Y CREDEN	ΓIALS	<b>LS</b>				
	M	N	N			Р		Q	R	S	Т		U		V		
	dual_enroll_d	nroll_cre ccp_apprvd		ccp_not_s		CTAG_E E_COUF	LIGIBL	Business, Marketing and Finance	Information Technology	Hospitality a	Agriculture nd Environme Sy		and munication	Cons	struction		
		7	23		0		3										
				Ī	INDUS	TRY C	REDEN	ITIALS									
	W	Х		Υ		Z		AA	AB	AC	AD	AE	А	F	AG		
	ducation and	Engineerin	a Ha	alth	Lluman (	Conioco		and Public	Manufacturing	Transportati	credenti	-  -	om		wbl_250plu		
Training		Engineering Health Human Services Safe		Salei	y	Manufacturing	Transportati	on 12_poin	ts plete No	OMJ_ No	Seal	s No					

### 2023\_RPTCRD\_CCWMRdy Report Only

- Contains preliminary information related to the College, Career, Workforce, and Military Readiness (CCWMRdy) report-only elements.
- New measures are based on data collected for graduates within the Exiting Student Follow-Up Collection.
- Data will be published for the first time on the Fall 2023 Report Card.
- The file contains two tabs.
  - "SSID"- displays student-level information for each metric.
  - "Aggregate"- shows aggregate percentages for each CCWMRdy report-only metric.
- Contact Letitia Linville- Letitia.Linville@education.ohio.gov

## 2023\_RPTCRD\_CCWMRdy Report Only- SSID

**DETAIL TAB** 

District and Building Information where student counted as a graduate

Districts can use V LOOKUP to add names to this report

	Α	В	С	D	E	F		G	Н	
1	LEA_IRN	dist_irn	LEA_NAME	ORG_IRN	ORG_NAME	SCHOOL	YEAR	SSID	employed_count	military_rptonly_count a
2	123456	123456	DISTRICT NAME	654897	BUILDING NAME	7	2022	XXXXXXXXXX	0	0
3	123456	123456	DISTRICT NAME	654897	BUILDING NAME		2022	XXXXXXXXXX	0	0

School year the student was reported as a graduate

Student data reported to ODE- 1= Yes, 2= No

			<u> </u>			
J		K	L	M	N	O
		enrl_stdnt_	two_year_ihe_enroll		oh_tech_enroll_co	
apprentice_count	count		_count	oll_count	unt	other_enroll_Count
0		1	0	0	0	0
0		1	1	0	0	0

# 2023\_RPTCRD\_CCWMRdy Report Only-AGGREGATE TAB

#### TOTAL STUDENT COUNTS REPORTED IN EACH AREA

		Α	В	C	D	Е	F	G
/   •	1	LEA_IRN	dist_irn	LEA_NAME	ccwm_rptonly_denom	employed_count	military_rptonly_count	apprentice_count
2	2	123456	654897	DISTRICT NAME	→ 42	6	1	1
1	3							

#### TOTAL NUMBER OF STUDENTS REPORTED AS GRADUATES

#### TOTAL STUDENT COUNTS REPORTED IN EACH AREA

Н	I	J	K	L
ccwm_enrl_stdnt_count	two_year_ihe_enroll_count	four_year_ihe_enroll_count	oh_tech_enroll_count	other_enroll_count
18	4	9	0	1

#### TOTAL PERCENT OF STUDENTS REPORTED IN EACH AREA

																											0.000000
V		M		0 P				Q					R				S				T						
Λ	employ	/ed_pct	military	rptonly	pct	apprentice	pct	ccwm	enrl	pct	two_y	year_	ihe_	enroll	pct	four	year	ihe	enroll	_pct	oh_	tech	enroll	_pct	other	enroll	pct
		14.3			2.4		2.4			42.9					9.5					21.4				0			2.4



#### Summary

- FY23 Graduation reporting closes October 13, 2023 and will be followed by an appeal period that begins October 16, 2023 through October 27, 2023
- Carefully review all graduation reports for accuracy and completeness
- Refer to and review grad cohort data in ODDEX as you troubleshoot graduation reports
- Contact your ITC for assistance

#### Resources

- Current EMIS Manual
  - ODE Home > Topics > Data > EMIS > Documentation > EMIS Manual
- Report Explanations
  - ODE Home > Topics>Data > EMIS > Documentation > EMIS Manual>
    EMIS Validation and Report Explanations
- Graduation Requirements
  - ODE Home> Topics > Graduation Requirements
- If you have questions about graduation requirements
  - call (614) 466-1317
  - email gradrequirements@education.ohio.gov

# Questions?

If you would like a certificate of attendance for this training, you must complete the below feedback form within 5 business days of this training

https://tinyurl.com/EA-District-Feedback