Troubleshooting FY22 Graduation Reports



The Ohio Department of Education funds development of EMIS training materials as part of the EMIS Alliance grant. There is an expectation that ITCs will utilize these materials in training provided to your districts. That said, there are restrictions on use of the EMIS Alliance materials as follows: Materials developed as part of the EMIS Alliance program must be provided at no cost to your training participants. If you utilize the EMIS Alliance training materials – in whole or in part – you must not charge participants a fee to attend the class where the materials are used. Likewise, you may <u>not</u> use the materials or any portion thereof in any event where a fee is charged to attend. Exceptions must be approved in writing by the Department of Education in advance of scheduling/promoting any event which may violate these restrictions.

Questions regarding appropriate use of EMIS Alliance materials, or requests for exception to the restrictions noted above, should be directed to Melissa Hennon [Melissa.Hennon@education.ohio.gov].



Outline

- Overview of Reports and Requirements
 - Level 2 Reports
 - Newly Assigned to Grad Cohort Report
 - Grad Cohort Year Status Reports
 - CTE Grad Cohort Reports
 - Grad Issues Please Review Report
 - Graduation Gen Issues Reports
 - Received Files
 - Graduation Cohort Pathway Reports
 - RPTCRD CCWMRdy Report



Overview

- Graduation Reports
 - Generated using EMIS data reported by traditional districts, JVSDs, community schools, and STEM schools
 - Used to verify students have met certain graduation requirements as expected
 - Available to LEAs who report graduates through the Graduate Collection
 - JVSDs will receive the Level 2 CTE Grad Cohort reports (CTGR-XXX)
- This presentation will focus on troubleshooting the reports to verify graduation data

Graduation Reports

- Can be used to verify
 - Student graduation cohort placement
 - Withdrawal and diploma dates
 - Graduation pathway data (not all pathways)
 - Graduation accountability data
- Graduation reports do not contain all data reported for graduates
- Graduation data not contained within the reports should be verified for accuracy and completeness



Class of 2022 Graduation Requirements

Graduation requirements and options

- Are extensive and go beyond the scope of this training
 - We will discuss specific parts of graduation requirements and options that are included as part of the current graduation reports
- Can be found by searching the ODE website for "Class of 2022 Graduation Requirements" or at this link
 - http://education.ohio.gov/Topics/Ohio-s-Graduation- Requirements/Earning-an-Ohio-High-School-Diploma-for-the-Cl-2

Accessing Graduation Reports

From the Data Collector Graduate Collection (FY22) select the Level 2 Reports link



<u>Graduation Collection (FY22)</u>

FY22-G-Graduate: The FY22 Graduation (G) reporting period captures data related to graduating students. This data will include diploma information and... 🞐



Submissions: May 05, 2022 - October 14, 2022 (92 days till close)

Version: 1

Status: The collection was submitted yesterday at 09:34:20 AM

Submission Status: Processing Completed (yesterday at 09:34:24 AM)

Submission Number: 7 (attempt 1)

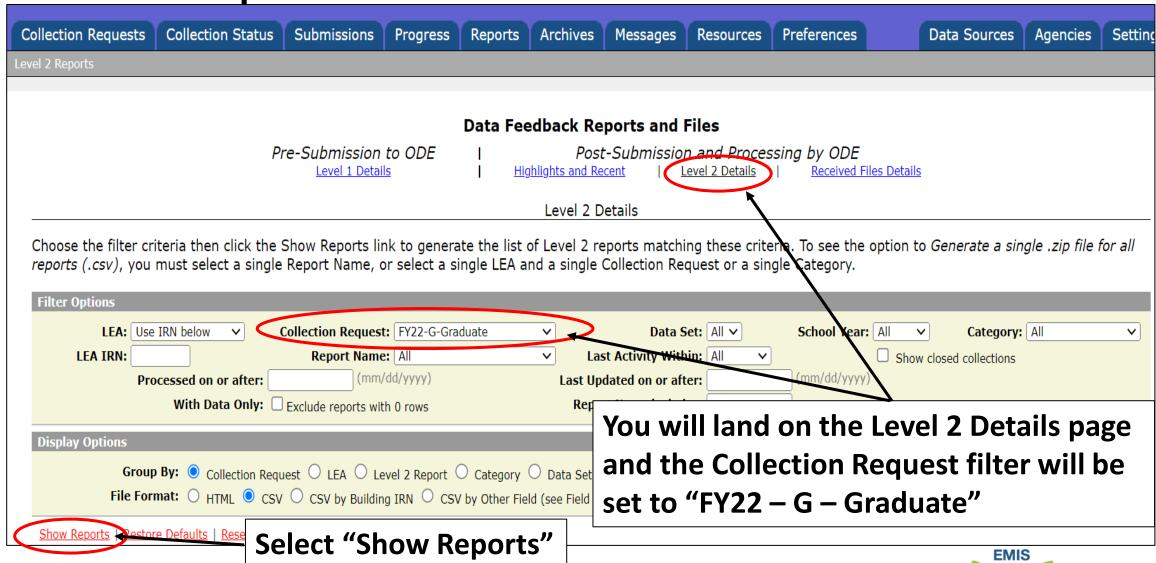
Actions: Start Collection

Add New Scheduled Collection Set Default Collection properties From ODE: Level 2 Reports

Prepare Outputs: View submission 7 Data



Level 2 Reports

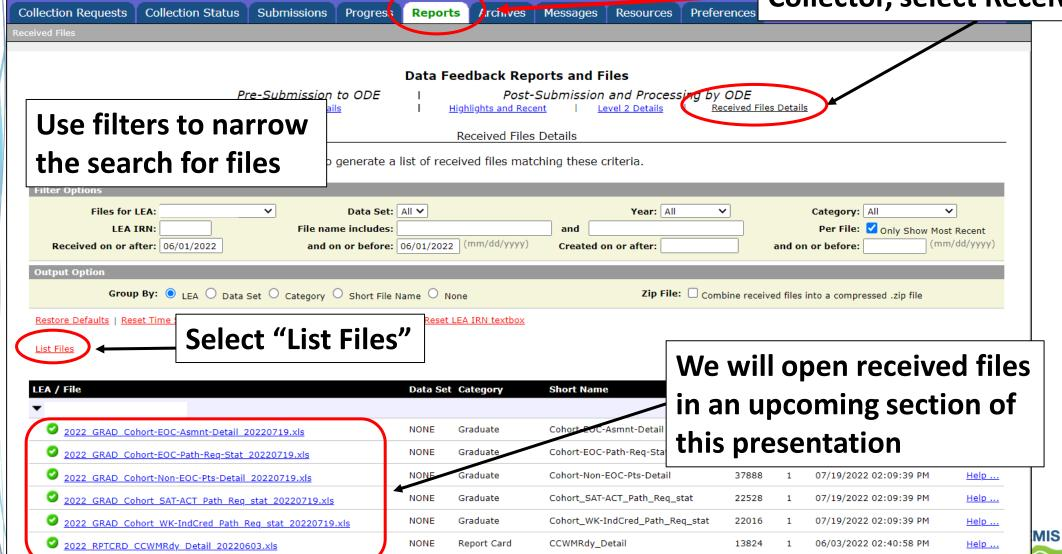


Level 2 Reports, cont'd

Collection Request / Report Name	LEA	Fatal (Critical	Warn I	nfo Tot	tal Category	Data Field Set Name	Process Date	Last Upd Date	Submission	Help Page
▼ Graduation Collection (FY22) (2022G000	00)									(Count: 11)	
<u>✓ (CTAC-001) CTE Accountability Program of Concentration Tech Asesmnt Results</u>	Vol	u list of a					G	07/31/22 04:17	07/26/22 04:06	7 Unknown	<u>Help</u>
(CTGR-422) 2022 - CTE Grad Cohort - 4th Year Status		ır list of g I vary fror				_	G	07/31/22 02:07	07/31/22 02:07	7 Unknown	<u>Help</u>
(CTGR-423) 2023 - CTE Grad Cohort - 3rd Year Status	WIII	i vary iroi	L	113 6	Хаі	libie	G	07/31/22 02:07	07/31/22 02:07	7 Unknown	<u>Help</u>
(GRAD-002) Newly Assigned to Grad Cohort		0	0	0 7	<u>′32</u> <u>7′</u>	32 Graduate	G	07/31/22 00:00	07/31/22 00:00	7 Unknown	<u>Help</u>
(GRAD-422) 2022 - Grad Cohort - 4th Year Status		0	0	0 7	<u>'56 7</u> !	56 Graduate	G	07/31/22 00:00	07/31/22 00:00	7 Unknown	<u>Help</u>
(GRAD-423) 2023 - Grad Cohort - 3rd Year Status			·I.	f:	<u> </u>	10 Craduata		07/21/22 00:00	07/21/22 00:00	7 Uplynown	<u>Help</u>
(GRAD-424) 2024 - Grad Cohort - 2nd Year Status					-		_	oing to look		IOWII	<u>Help</u>
(GRAD-425) 2025 - Grad Cohort - 1st Year Status		_(GK/	4D-(JUZ) ivewi	y Assigi	ned to Grad	Conor	nown	<u>Help</u>
<mark>⊘ (GRAD-521) 2021 - Grad</mark> Cohort - 5th Year Status		0	0	0 7	<u>′34 </u>	34 Graduate	G	07/31/22 00:00	07/31/22 00:00	7 Unknown	<u>Help</u>
<mark>✓ (GRAD-999) Grad</mark> Issues - Please Review		0	0	<u>692</u>	0 69	92 Graduate	G	08/01/22 07:19	08/01/22 07:19	7 Unknown	<u>Help</u>
(STAT-001) Level 2 Status Report		0	0	0	1	1 Status	G	12/31/0 00:00	12/31/0 00:00	<u>0 Unknown</u>	<u>Help</u>
Generate a single.zip file for all reports Export	t report informa	ation to a .csv file									

Received Files

On the Reports tab of the Data Collector, select Received Files



Alliance

Prepare the Report

Prepare your report for analysis

- Select header row and wrap text
- Freeze top row
- Justify column width
- Apply filters
- Better yet, use your macro!
- Use VLOOKUP to add names to Received Files
- See prior year versions of this presentation for step-by-step instructions
 - https://community.mcoecn.org/display/EM/EMIS+Alliance+Public+Space

Quick Check

Students in the class of 2022 have multiple ways to meet graduation requirements. EMIS data will be used to determine which pathway(s) the student meets. The graduation reports will aid in determining if EMIS data has been reported correctly.

- What are your district's graduation requirements?
- Who is monitoring student pathway progress?
- Who in your district do you work with to validate this data?

Newly Assigned to Grad Cohort Report

Newly Assigned to Grad Cohort Report

- Contains students that are being assigned to a graduation cohort during the first year they are assigned to any cohort
- For FY22, students on the report would not have been in any graduation cohort for any district prior to FY22
- Was previously available in the End of Year Student Collection and is now included in the Graduate Collection
- Important to review while data collections are open if corrections need to be made
- In some cases, a student's placement into an incorrect cohort can be appealed depending on timing of data reporting and appeals

Newly Assigned to Grad Cohort, cont'd

A student with EMIS ID and Name "Not Available" could be a STEM District student for which your LEA is accountable

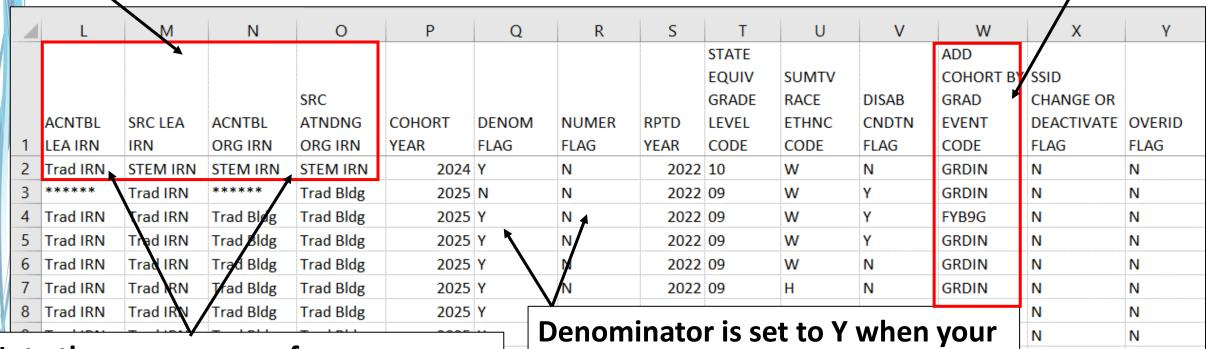
We will filter on Result Codes in upcoming slides

A	Α	В	8	D	E	F	G	Н	1	J	К
	RPT DEST	ERR SEV						LEVEL 2 REC	REC TYPE	RESULT	
1	IRN	CODE	SSID	EmisID	Last Name	First Name	Middle Name	TYPE CODE		CODE	RESULT CODE DESCR
2	Trad IRN	1	NF2686848	123456792	Not Available	Not Available	Not Available	GRAD-002		GR0000	Student accountable in this LEA
3	Trad IRN	I	PB8660242	123456789	Last Name	First Name	Middle Name	GRAD-002		GR9998	Student accountable in State rate but not LEA
4	Trad IRN	1	TB4446080	123456790	Last Name	First Name	Middle Name	GRAD-002		GR0000	Student accountable in this LEA
5	Trad IRN	1	VL4840660	123456791	Last Name	First Name	Middle Name	GRAD-002		GR0000	Student accountable in this LEA
6	Trad IRN	I	VJ2686262	123456793	Last Name	First Name	Middle Name	GRAD-002		GR0000	Student accountable in this LEA
7	Trad IRN	I	VP2648860	123456794	Last Name	First Name	Middle Name	GRAD-002		GR0000	Student accountable in this LEA
8	Trad IRN	I	VX6082800	123456795	Last Name	First Name	Middle Name	GRAD-002		GR0000	Student accountable in this LEA
9	Trad IRN	1	VJ2208242	123456796	Last Name	First Name	Middle Name	GRAD-002		GR0000	Student accountable in this LEA
10	Trad IRN	1	VD8288222	123456797	Last Name	First Name	Middle Name	GRAD-002		GR0000	Student accountable in this LEA
11	Trad IRN	1	VD8288620	123456798	Last Name	First Name	Middle Name	GRAD-002		GR0000	Student accountable in this LEA
12	Trad IRN	I	VL4668602	123456799	Last Name	First Name	Middle Name	GRAD-002		GR9998	Student accountable in State rate but not LEA
1											EMIC

Newly Assigned to Grad Cohort, cont'd

IRNs can be used to determine which LEA is reporting the student

Student added to the cohort based on grade level = GRDIN, Student added using the Fiscal Year Began 9th Grade Element = FYB9G



Note the appearance of a STEM IRN. The STEM District and Resident district are both accountable

Denominator is set to Y when your LEA is accountable. Numerator will be N until the student is reported with an on-time diploma

Filter on Result Codes

- Verify that all newly assigned students are appearing on the report as expected
- Filter on Result Code GR0000 Students who appear in the denominator for the district in their graduation cohort
 - Verify the newly assigned students to be in the correct cohort
 - Update EMIS data if appropriate and when collection is still open

Filter on Result Codes, cont'd

- GR9997 Student accountability moved to another LEA
 - Example would be a student who transferred to another Ohio school district
- GR9998 Students who count at the state level
 - Examples are Autism and Jon Peterson Scholarship students, and students who are placed into institutions (How Received P or T)
- GR9999 Students who have exited the cohort
 - Example would be a student who moved out of state or withdrew to a non-public school

Quick Check

The Newly Assigned to Grad Cohort report can be very helpful in identifying students who have been assigned to a cohort during the current fiscal year. This can provide opportunities to make data corrections, or to file an appeal depending on timing.

- Can you verify that the cohort placements are correct for the students listed on the report?
- Are all students appearing on the report as expected?
- Are there any incorrect cohort assignments and can the data be changed, or appealed?

Grad Cohort Year Status Reports

Graduation Cohort Year Status Reports

- Reflect the status of students who have been assigned to a specific graduation cohort for graduation rate purposes
- Contain student graduate data that should be verified for accuracy and completeness
- Contain numerator and denominator data of the graduation rate for that cohort
- Contain flags to indicate passage of graduation pathways
 - Pathway data comes from the Cohort Pathway Reports in Received Files which are not updated nightly

Graduation Rates and the LRC

2022 four year and 2021 five-year graduation rates will appear on the 22-23 Local Report Card (LRC)

- 2022 four-year graduation rate uses a denominator of students for which the district is accountable and a numerator of on time graduates
- 2021 five-year graduation rate uses a denominator of students for which the district is accountable and a numerator of four year on time graduates plus students who graduated within five years

Graduate Collection Level 2 Reports

- For LEAs Reporting Graduates
 - (GRAD-422) 2022 Grad Cohort 4th Year Status
 - (GRAD-423) 2023 Grad Cohort 3rd Year Status
 - (GRAD-424) 2024 Grad Cohort 2nd Year Status
 - (GRAD-425) 2025 Grad Cohort 1st Year Status
 - (GRAD-521) 2021 Grad Cohort 5th Year Status
- For Dropout Prevention and Recovery (DPR) Schools Only
 - (GRAD-620) 2020 Grad Cohort 6th Year Status
 - (GRAD-719) 2019 Grad Cohort 7th Year Status
 - (GRAD-818) 2018 Grad Cohort 8th Year Status

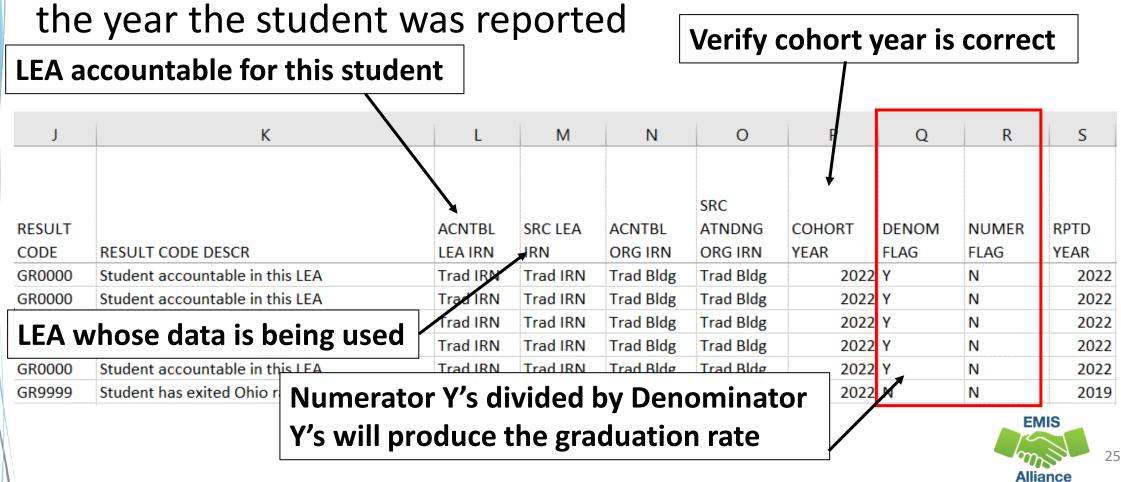
Grad Cohort Report Columns

Columns A through G contain the IRN of the LEA receiving the report, Error Severity Codes, Student Names and Student IDs

 "Not Available" in the name columns indicate a student that the district is accountable for, not currently reporting to EMIS such as a STEM District student

	Α	В	С	D	E	F	G	Н	I
	RPT							LEVEL 2	
	DEST	ERR SEV						REC TYPE	
1	IRN 🔻	CODE -	SSID	EmisID 🔻	Last Name 💵	First Name	Middle Nan ▼	CODE 💌	REC TYPE DESCR
2	Trad IRN	I	XR6428048	Not Available	Not Available	Not Available	Not Available	GRAD-422	4YR 2022 Grad Cohort
3	Trad IRN	1	TR2884226	123456803	Last Name	First Name	Middle Name	GRAD-422	4YR 2022 Grad Cohort
4	Trad IRN		RT0828460	123456806	Last Name	First Name	Middle Name	GRAD-422	4YR 2022 Grad Cohort
5	All Error Severity Codes are Informational Middle N Columns H and I contain								
6	Tr. All L	.11013	evenity	Loues ale	IIIIOIIIIat	ne	Middle N		
7	Trad IRN	I	PD6040602	123456870	Last Name	First Name	Middle N th	e name	of the report

Columns J through S contain Result Codes, IRNs, cohort year, graduation rate denominator and numerator values, as well as



Columns T through AC contain enrollment and withdrawal dates, withdrawal codes, along with demographic and Student Attribute - Date Effective Record (FD) values

Т	U	V	W	Х	Υ	Z	AA	AB	AC
ENRL DATE	WTHD DATE	WTHD REASON CODE	STATE EQUIV GRADE LEVEL CODE	SUMTV RACE ETHNC CODE	DISAB CNDTN FLAG	DISADV FLAG	LEP FLAG	FOSTER FLAG	HMLESS FLAG
2021-08-18 00:00:00.0	2022-06-30 00:00:00.0	99	12	W	N	Υ	N	N	N
2021-08-18 00:00:00.0	2022-05-18 00:00:00.0	99	12	Н	N	N	N	N	N
2021-08-18 00:00:00.0	2022-05-18 00:00:00.0	99	12	В	N	N	N	N	N

Accountability calculations for the graduation rate use the most recently reported disadvantagement data. Students reported with a Disability, LEP, Foster, or Homeless code at any time once they begin 9th grade or are newly added to a cohort, will be included for accountability calculations.

Class of 2022 Graduation Pathways

- Grad Cohort Year Reports look at these three specific pathways from the Grad Cohort Pathway Reports
 - Ohio's State Test Pathway
 - College and Career Readiness Tests Pathway
 - WorkKeys and Industry Credential Pathway
- Grad Cohort Year Reports do not look at the FY23 pathways from these reported program codes
 - 520100 Alternative Competency College Credit Plus Requirement Met-Math and English CCP
 - 520101- Alternative Competency College Credit Plus Requirement Met-English CCP Only
 - 520102- Alternative Competency College Credit Plus Requirement Met-Math CCP Only
 - 520105 Alternative Competency Career Experience and Technical Skill Requirement Met
 - 520110 Military- Intent to Enlist

Columns AD through AH and columns AO and AP contain

Pathway data and Met By data

AD	AE	AF	AG	AH
		WORK	FY18	FY18
		KEYS	ADTNL	ADTNL
EOC	ACT SAT	INDST	GEN	CTE
PTHWY	PTHWY	CRED	PTHWY	PTHWY
FLAG	FLAG	FLAG	FLAG	FLAG
N	N	N	N	N
N	N	N	N	N
N	N	N	N	N
N	N	N	N	N

AO	AP
MET BY	
ALT	MET BY
ASESMNT	IEP EXMPT
FLAG	FLAG
N	N
N	N
N	N
N	N
	N

Grad Cohort reports are generated nightly however, pathway flags and "met by" columns are kept in sync with the pathway reports found in Received Files. These values will be updated when the pathway reports are updated.

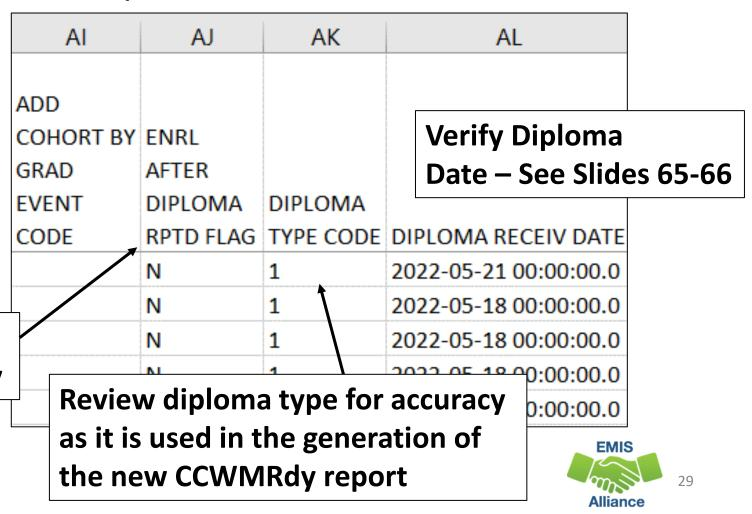
Students reported with additional graduation Pathway program codes will NOT appear as Y

Note that students with a "Y" in this column will not appear on the Pathway reports

Columns AI through AL contain cohort placement, enrollment after diploma reported and diploma data

Add Cohort by Grad Event Code "GRDIN" –based on grade level "FYB9G" –based on fiscal year began ninth grade "Blank" indicates the student was not assigned to a cohort during this fiscal year

If Y for "Enrolled after Diploma Reported", verify data for accuracy



Columns AM and AN contain SSID changes and override flags

AM	AN
SSID	
CHANGE	
OR	
DEACTIVAT	OVERID
E FLAG	FLAG
N	N
N	N
N	N
N	N
N	N
N	N
N	N
N	N

When a student has an SSID change or deactivated SSID, the flag will be set to Y

- In ODDEX Grad Cohort the student's event code will be-
 - SIDCH SSID Change New SSID
 - SIDPV SSID Change Previous SSID
 - SIDDC SSID Deactivation New Current SSID
 - SIDDP SSID Deactivation Previous SSID

When a student has an approved appeal involving graduation data, the Override Flag will be set to Y

In ODDEX the Override Related Flag will be set to Y

Where Students Count for Graduation

In the next series of slides, we will filter on each result code and discuss each situation

- Currently there are four result codes which indicate where the student will count for accountability measures
 - Count in a district
 - Not count in any district or at the state level
 - Count at the state level
 - Count in a different district
- We will show how the student looks in ODDEX as we look at each result code

Result Codes and the Graduation Rate

Count in this LEA's graduation rate

- GR0000 Student accountable in this LEA
- Students the LEA is educating and or responsible for educating
- Students who are sent to a Special Education Coop
 - Sent to SE
- STEM District students count back to the resident district
 - STEM Building students count at both the building and district at the <u>educating</u> district
- Denominator Flag is set to Y for these students

Result Codes and the Graduation Rate, cont'd

Do not count in this LEA's Graduation Rate

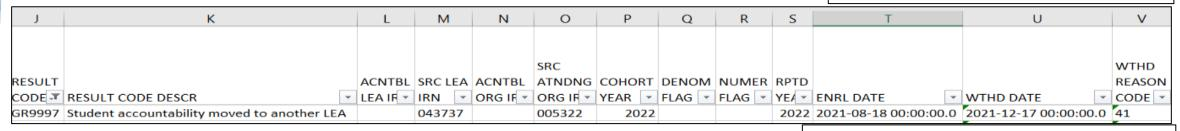
- GR9997 Student accountability moved to another LEA
 - 41 Transferred to Another Ohio School District
 - Could be other withdrawal code or blank
- GR9998 Student accountable in State rate but not LEA
 - Jon Peterson or Autism Scholarship student
 - How Received P, Q, or T
- GR9999 Student has exited Ohio rate
 - 40 Transferred to Another School District Outside of Ohio
 - 42 Transferred to a Private School
 - 43 Transferred to Home Schooling
 - 46 Transferred out of the United States
 - 52 Death
- Denominator Flag is set to N for these students

Student Accountability Moved to Another LEA

Filter on Result Code GR9997

- 41 Transferred to Another Ohio School District
- Could be other withdrawal code or blank

Section of Grad Cohort Report



Section of ODDEX Grad Cohort tab

Event Date	Event Code	Key Event Data	Accountable LEA	Accountable Building	Data Source LEA	Data Source FY	Data Source Collection	Override Related
01/03/2022	ENROL - Enrollment/Bldg Change	*			New School IRN	2022	2022S3TRD	N
12/17/2021	WTHSY - School Year Wthdraw	41			Prior School IRN	2022	2022S3TRD	N

The withdrawing district will see the enrollment into the new LEA but will not see the cohort placement in ODDEX

New LEA IRN will appear here

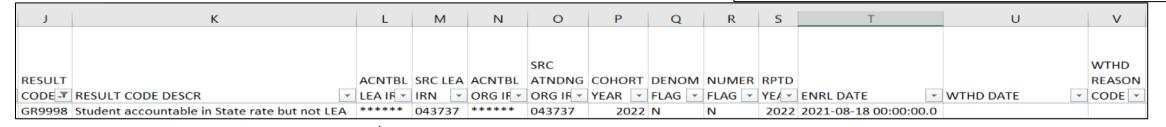


Student Accountable in State Rate but not LEA

Filter on Result Code GR9998

Example of a Jon Peterson Scholarship student

Section of Grad Cohort Report



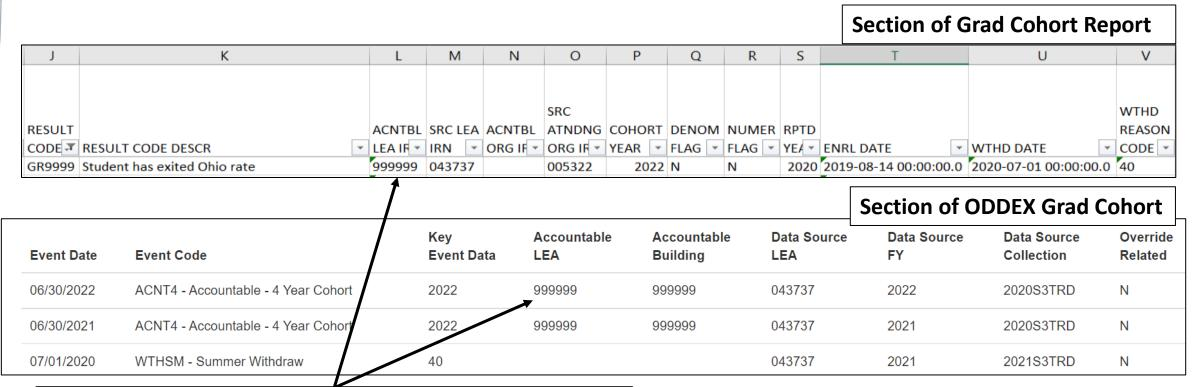
Section of ODDEX Grad Cohort Key Accountable Accountable Data Source Data Source Data Source Override **Event Date Event Code Event Data** LEA Building LEA FΥ Collection Related 06/30/2022 ACNT4 - Accountable - 4 Year Cohort 2022 043737 2022 2022S3TRD Ν 08/18/2021 ENROL - Enrollment/Bldg Change 043737 2022 2022S3TRD Ν

Student accountable LEA IRN is ****** and is not included in the graduation rate (N/N)

Student has Exited Ohio Rate

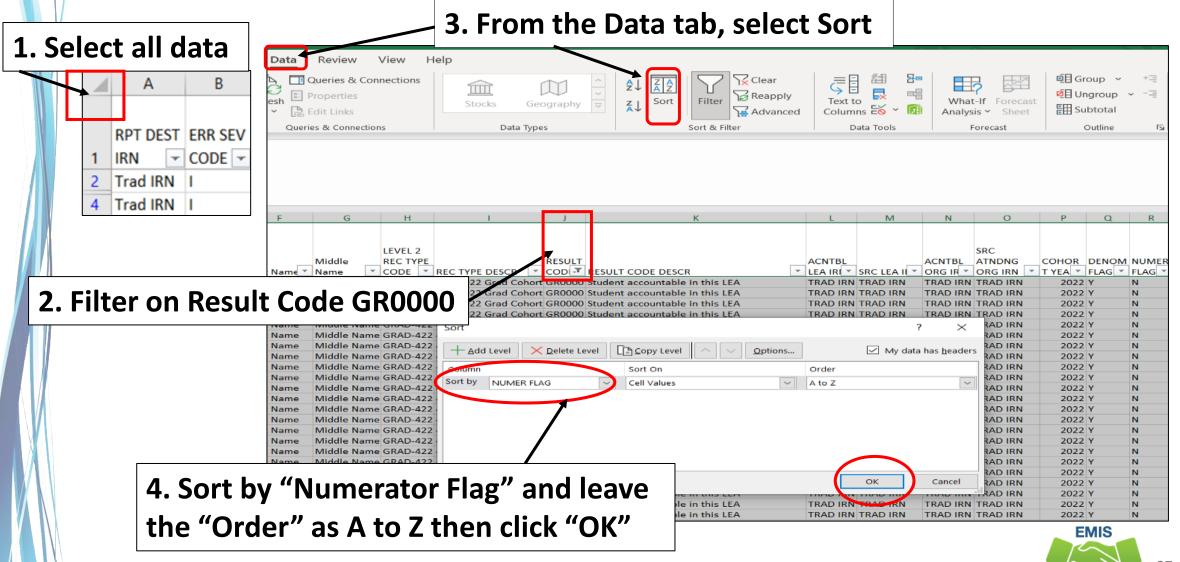
Filter on Result Code GR9999

Example of a student withdrawn out of state – withdrawal code 40



Student's Accountable IRN is 999999 and is not included in the graduation rate (N/N)

Student Accountable in This LEA



Alliance

Student Accountable in This LEA, cont'd

Denominator = Y and Numerator = N

- Not Withdrawn/Non-Graduate
- These students not reported as graduates, verify data accuracy

J	K	L	М	N	0	Р	Q	R	S	Т	U	V
					CDC							MATUR
					SRC							WTHD
RESUL [*]	Г	ACNTBL	SRC LEA	ACNTBL	ATNDNG	COHORT	DENOM	NUMER	RPTD			REASON
CODE	RESULT CODE DESCR	LEA IRI ▼	IRN ▼	ORG IR ▼	ORG IRN ▼	YEAR 🔻	FLAG 🔻	FLAG 🔻	YE/ 🔻	ENRL DATE ▼	WTHD DATE	CODE ▼
GR000	Student accountable in this LEA	Trad IRN	Trad IRN	Trad Bldg	Trad Bldg	2022	Υ	N	2022	2021-08-18 00:00:00.0		
GR000	Student accountable in this LEA	Trad IRN	Trad IRN	Trad Bldg	Trad Bldg	2022	Y	N	2022	2021-08-18 00:00:00.0		
GR000	Student accountable in this LEA	Trad IRN	Trad IRN	Trad Bldg	Trad Bldg	2022	Υ	N	2022	2021-08-18 00:00:00.0		
GR000	Student accountable in this LEA	Trad IRN	Trad IRN	Trad Bldg	Trad Bldg	2022	Υ	N	2022	2021-08-18 00:00:00.0	_	
GR000	Student accountable in this LEA	Trad IRN	Trad IRN	Trad Bldg	Trad Bldg	2022	Υ	N	2022	2021-08-18 00:00:00.0		
GR000	Student accountable in this LEA	Trad IRN	Trad IRN	Trad Bldg	Trad Bldg	2022	Υ	N	2022	2021-08-18 00:00:08.0		
GR000	Student accountable in this LEA	Trad IRN	Trad IRN	Trad Bldg	Trad Bldg	2022	Y	N	2022	2021-08-18 00:00:00.0		
GR000	Student accountable in this LEA	Trad IRN	Trad IRN	Trad Bldg	Trad Bldg	2022	Y	N	2021	2020-08-24 00:00:00.0	2020-10-20 00:00:00.0	73
GR000	Student accountable in this LEA	Trad IRN	Trad IRN	Trad Bldg	Trad Bldg	2022	Υ	N	2022	2021-08-18 00:00:00.0	2022-01-18 00:00:00.0	73

Filter on blank withdrawal dates

Student Accountable in this LEA, cont'd

Denominator = Y and Numerator = N

- Withdrawn with a 48 or 7# code/Non-Graduate
- These students were reported as dropouts, verify data accuracy

										er on with		
J	К	L	М	N	0	Р	Q	R	codes of 48 and 7#			V
								_				
					SRC							WTHD
RESULT		ACNTBL	SRC LEA	ACNTBL	ATNDNG	COHORT					_	REASON
CODE .T	RESULT CODE DESCR	LEA IR ▼	IRN ▼	ORG IR 💌	ORG IRN *	YEAR 💌	FLAG 💌	FLAG 💌	YE/ -	ENRL DATE	WTHD DATE	CODE 🖫
GR0000	Student accountable in this LEA	Trad IRN	Trad IRN	Trad Bldg	Trad Bldg	2022	Υ	N	2021	2020-08-24 00:00:00.0	2020-10-20 00:00:00.	73
GR0000	Student accountable in this LEA	Trad IRN	Trad IRN	Trad Bldg	Trad Bldg	2022	Υ	N	2022	2021-08-18 00:00:00.0	2022-01-18 00:00:00.	73
GR0000	Student accountable in this LEA	Trad IRN	Trad IRN	Trad Bldg	Trad Bldg	2022	Υ	N	2022	2021-08-18 00:00:00.0	2021-11-11 00:00:00.	79
GR0000	Student accountable in this LEA	Trad IRN	Trad IRN	Trad Bldg	Trad Bldg	2022	Υ	N	2021	2020-08-24 00:00:00.0	2021-07-01 00:00:00.	73
GR0000	Student accountable in this LEA	Trad IRN	Trad IRN	Trad Bldg	Trad Bldg	2022	Υ	N	2022	2021-08-18 00:00:00.0	2022-03-14 00:00:00.0	73
GR0000	Student accountable in this LEA	Trad IRN	Trad IRN	Trad Bldg	Trad Bldg	2022	Y	N	2022	2021-08-18 00:00:00.0	2021-09-09 00:00:00.0	73
GR0000	Student accountable in this LEA	Trad IRN	Trad IRN	Trad Bldg	Trad Bldg	2022	Υ	N	2021	2020-08-24 00:00:00.0	2021-04-15 00:00:00.0	79
GR0000	Student accountable in this LEA	Trad IRN	Trad IRN	Trad Bldg	Trad Bldg	2022	Υ	N	2020	2019-08-14 00:00:00.0	2020-07-01 00:00:00.	74

Student Accountable in This LEA, cont'd

Denominator = Y and Numerator = N

- Re-enroll after withdrawal (Could be any withdrawal code)
- Enrollment date is after withdrawal date
- No withdrawal of 99 or diploma reported
- Re-enrolled student did not graduate on time, verify data for accuracy

J	K	L	М	N	0	Р	Q	R	S	Т	U	V
					SRC							WTHD
RESULT		ACNTBL	SRC LEA	ACNTBL	ATNDNG	COHORT	DENOM	NUMER	RPTD			REASON
CODE .T	RESULT CODE DESCR	LEA IR	IRN ▼	ORG IR	ORG IRN 🔻	YEAR 🔻	FLAG 🔻	FLAG 🔻	YE/ 🔻	ENRL DATE	WTHD DATE	CODE 🕶
GR0000	Student accountable in this LEA	Trad IRN	Trad IRN	Trad IRN	Trad IRN	2022	Υ	N	2022	2021-10-18 00:00:00.0	2018-08-31 00:00:00.0	40
GR0000	Student accountable in this LEA	Trad IRN	Trad IRN	Trad Bldg	Trad Bldg	2022	Υ	N	2022	2021-08-18 00:00:00.0	2019-07-01 00:00:00.0	41

Notice that the enroll date is after the withdrawal date and the student has not graduated on time

Student Accountable in This LEA, cont'd

Denominator = Y and Numerator = N (withdrawal date after enroll date)

- Withdrawn with a 41 but did not enroll elsewhere with the same SSID
- Did the student withdraw with a code that would have removed them from the cohort? (40, 42, 43, or 46?) If yes and documented, report a Withdraw Override Record (FC) in 22G
- Did the student enroll at another district with a different SSID? See upcoming slide to deactivate and link your SSID
- Did the student fail to enroll anywhere after withdrawing? If YES, leave as is.

J	К	L	М	N	0	Р	Q	R	S	Т	U	V
					SRC							WTHD
RESULT		ACNTBL	SRC LEA	ACNTBL		COHORT	DENOM	NUMER	RPTD			REASON
CODE	RESULT CODE DESCR	LEA IR	IRN ▼	ORG IR	ORG IRN 🕶	YEAR 🔻	FLAG 🔻	FLAG 🔻	YE/ -	ENRL DATE	WTHD DATE	CODE 🔻
GR0000	Student accountable in this LEA	Trad IRN	Trad IRN	Trad Bldg	Trad Bldg	2022	Υ	N	2020	2019-08-14 00:00:00.0	2021-07-01 00:00:00.	0 41

Withdrawal Override (FC) Record

Student reported as withdrawn to another district but remains in the withdrawing district's cohort

- SSIDs whose withdrawal was reported with an incorrect date or reason in a prior school year, and SSIDs for whom the EMIS reporting entity has received new information since the withdrawal was reported which indicates that the withdrawal reason should be updated in order for the student to properly count within the longitudinal graduation rate
- Report a Student Withdrawal Override (FC) Record in 22G to report a correct withdrawal code
- Retain documentation to support this change

SSIDs and the Graduation Rate

- When a student moves from one LEA to another, the subsequent LEA must report the student with the same SSID as the prior district
- When a different SSID is reported by the subsequent LEA, the student will appear in both LEA graduation rates as he or she appears to be two different students
- If the prior district discovers that the withdrawn student remains in their graduation rate after their ability to report the student to EMIS has closed, they should delete (aka deactivate) their SSID on the SSID website and link it to the SSID being reported by the subsequent educating district

Student Accountable in This LEA, cont'd

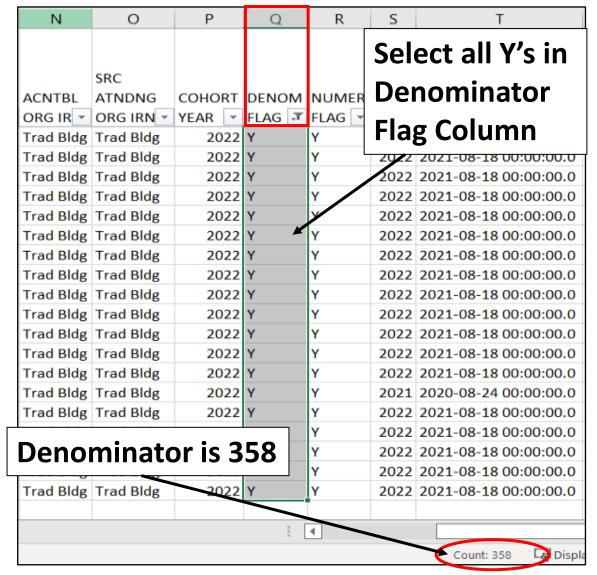
Denominator = Y and Numerator = Y (Filter on Numerator = Y)

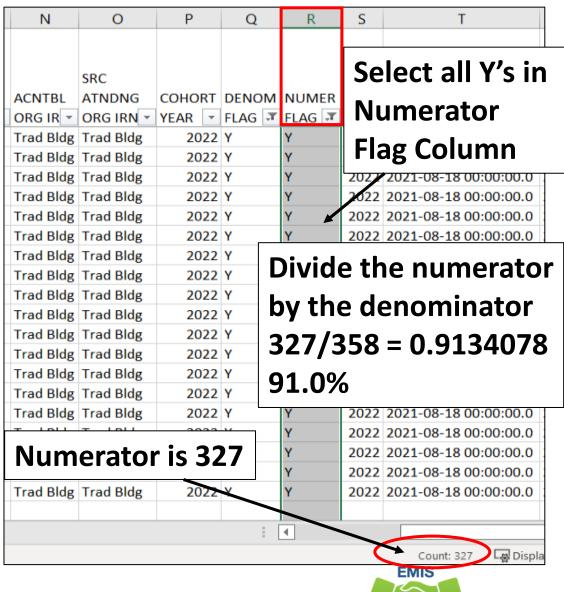
- Withdrawn 99 and Diploma Reported
- Are all graduates listed? Did these students actually graduate?

	V.			N.		Б			_	en.	_	1.1
J	K	L	М	N	0	Р	Q	R	S		1000	U
					SRC							
RESULT		ACNTBL	SRC LEA	ACNTBL	ATNDNG	COHORT	DENOM	NUMER	RPTD			
CODE *	RESULT CODE DESCR	LEA IR	IRN 🔻	ORG IR	ORG IRN 🔻	YEAR 💌	FLAG 🏋	FLAG 🔻	YE/ ▼	ENRL DA	TE 🔻	WTHD DATE
GR0000	Student accountable in this LEA	Trad IRN	Trad Bldg	Trad Bldg	Trad Bldg	2022	Υ	Υ	2022	2021-08-	18 00:00:00.0	2022-06-30 00:00:00.0
GR0000	Student accountable in this LEA	Trad IRN	Trad IRN	Trad Bldg	Trad Bldg	2022	Υ	Υ	2022	2021-08-	18 00:00:00.0	2022-05-18 00:00:00.0
GR0000	Student accountable in this LEA	Trad IRN	Trad IRN	Trad Bldg	Trad Bldg	2022	Υ	Υ	2022	2021-08-	18 00:00:00.0	2022-05-18 00:00:00.0
GR0000	Student accountable in this LEA	Trad IRN	Trad IRN	Trad Bldg	Trad Bldg	2022	Υ	Υ	2022	2021-08-	18 00:00:00.0	2022-05-18 00:00:00.0
GR0000	Student accountable in this LEA	Trad IRN	Trad IRN	Trad Bldg	Trad Bldg	2022	Υ	Υ	2022	2021-08-	18 00:00:00.0	2022-05-18 00:00:00.0
GR0000	Student accountable in this LEA	Trad IRN	Trad IRN	Trad Bldg	Trad Bldg	2022	Υ	Υ	2022	2021-08-	18 00:00:00.0	2022-05-18 00:00:00.0
GR0000	Student accountable in this LEA	Trad IRN	Trad IRN	Trad Bldg	Trad Bldg	2022	Υ	Υ	2022	2021-08-	18 00:00:00.0	2022-05-18 00:00:00.0
GR0000	Student accountable in this LEA	Trad IRN	Trad IRN	Trad Bldg	Trad Bldg	2022	Υ	Υ	2022	2021-08-	18 00:00:00.0	2022-05-18 00:00:00.0
GR0000	Student accountable in this LEA	Trad IRN	Trad IRN	Trad Bldg	Trad Bldg	2022	Υ	Υ	2022	2021-08-	18 00:00:00.0	2022-05-18 00:00:00.0

IMPORTANT! Before proceeding to the next slide, clear the Numerator Flag filter

Calculate the Graduation Rate





Alliance

Quick Check

Graduation Cohort Reports allow districts to verify cohort members and to calculate their graduation rate for current cohort and future cohorts. These reports should be reviewed carefully to verify that all students are counting correctly.

- Are the students counting in your graduation rate correctly?
- Are you able to calculate your graduation rate?
- Have you reported Withdrawal
 Override (FC) Records as needed?

CTE Grad Cohort Reports

CTE Grad Cohort Reports

- Generated for traditional districts, community schools, STEM districts, and JVSDs
- Are very similar to the Grad Cohort Year Status reports and contain additional CTE related data
 - JVSDs receive these reports
- Contain students who met the definition of a CTE Concentrator by graduation cohort
 - Students appear as accountable or in some cases, not accountable to the LEA
 - Students appear as accountable at only one LEA
 - The CTPD has no bearing on who shows up on the reports
- Data will be used as part of the CTE Local Report Card

CTE Grad Cohort Reports, cont'd

- Level 2 Reports in the Graduation Collection
 - (CTGR-422) 2022 CTE Grad Cohort 4th Year Status
 - (CTGR-423) 2023 CTE Grad Cohort 3rd Year Status
 - (CTGR-424) 2024 CTE Grad Cohort 2nd Year Status
 - (CTGR-425) 2025 CTE Grad Cohort 1st Year Status
 - (CTGR-521) 2021 CTE Grad Cohort 5th Year Status
- Your LEA may receive none, or any number of these reports

CTE Grad Cohort Report Columns

IRN of LEA receiving the report

Students will appear on only one row

Α	/ B	С	D	E	F	G	Н	I
RPT DEST	ERR SEV			LAST	FIRST	MIDDLE	LEVEL 2 REC	
IRN	CODE	SSID	EMISID	NAME	NAME	NAME	TYPE CODE	REC TYPE DESCR
JVS IRN	1	RR8864606	123456789	Last Name	First Name	Middle Name	CTGR-422	4YR 2022 CTE Grad Cohort
JVS IRN	I	LX6404002	123456790	Last Name	First Name	Middle Name	CTGR-422	4YR 2022 CTE Grad Cohort
JVS IRN	1	RR8240488	123456791	Last Name	First Name	Middle Name	CTGR-422	4YR 2022 CTE Grad Cohort
JVS IRN	1	RT8628400	123456792	Last Name	First Name	Middle Name	CTGR-422	4YR 2022 CTE Grad Cohort
JVS IRN	I	RX0042800	123456793	Last Name	First Name	Middle Name	CTGR-422	4YR 2022 CTE Grad Cohort
JVS IRN	1	TN4028244	123456794	Last Name	First Name	Middle Name	CTGR-422	4YR 2022 CTE Grad Cohort
JVS IRN	1	TJ0004442	123456795	Last Name	First Name	Middle Name	CTGR-422	4YR 2022 CTE Grad Cohort
JVS IRN	1	RH4820606	123456796	Last Name	First Name	Middle Name	CTGR-422	4YR 2022 CTE Grad Cohort
JVS IRN	1	TL2006244	123456797	Last Name	First Name	Middle Name	CTGR-422	4YR 2022 CTE Grad Cohort
IVS IRN		T74460268	123456798	Last Name	First Name	Middle Name	CTGR-422	4YR 2022 CTE Grad Cohort
All Error	Severit	ty Codes	3456799	Last Name	First Name	Middle Name	CTGR-422	4YR 2022 CTE Grad Cohort

All Error Severity Codes are Informational

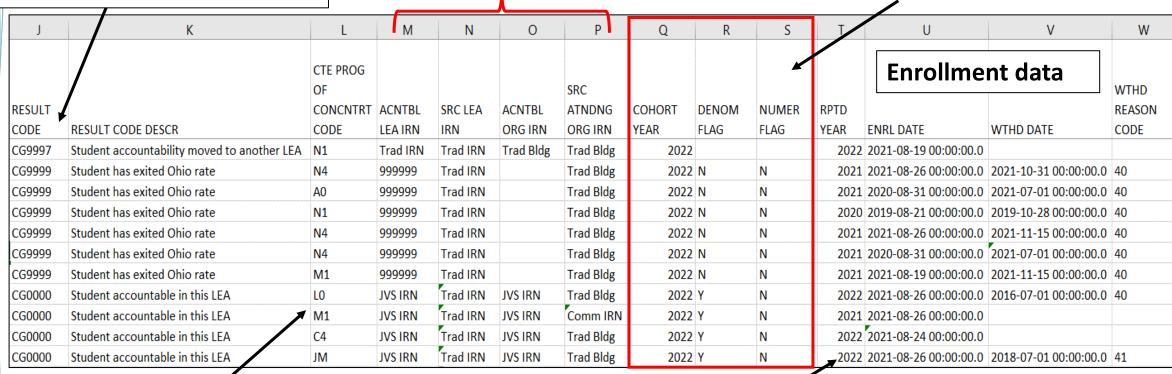
Name of the report

CTE Grad Cohort Report Columns, cont'd

Four potential Result Codes and Descriptions

Accountable and Source IRNs

Student's Cohort Year and Graduation Rate from the Grad Cohort Report



Last CTE Program of Concentration of the student in the district

The last year the student was a concentrator at your LEA



CTE Grad Cohort Report Columns, cont'd

Non-traditional Flag will be Y if the student's reported gender is the non-traditional gender for the program of concentration

Single Parent Flag will be Y if the student is reported with the 305010 program code

X	Υ	Z	AA	AB	AC	AD	AE	AF	AG	AH	Al	AJ	AK
STATE								1					
EQUIV	SUMTV												
GRADE	RACE	SUMTV	DISAB					NON	SINGLE		ENRL AFTER		
LEVEL	ETHNC	GENDER	CNDTN	DISADV		FOSTER	HMLESS	TRDTNL	PARENT	MIGRNT	DIPLOMA	DIPLOMA	
CODE	CODE	CODE	FLAG	FLAG	LEP FLAG	FLAG	FLAG	FLAG	FLAG	FLAG	YEAR FLAG	TYPE CODE	DIPLOMA RECEIV DATE
12	W	M	N	Y	N	N	N			N	N		
12	W	M	N	Υ	N	N	N	N	N	N	N		
12	W	F	N	N	N	N	N	Y	N	N	N	1	2022-06-05 00:00:00.0
12	W	M	N	N	N	N	N	N	N	N	N		
12	W	M	N	N	N	N	N	N	N	N	N		
12	W	M	Y	N	N	N	Υ	N	N	N	N		
11	W	M											

Accountability calculations for the graduation rate use the most recently reported disadvantagement data. Students reported with a Disability, LEP, Foster, Homeless, or Migrant code at any time once they begin 9th grade or are newly added to a cohort, will be included for accountability calculations.

Filter on Result Code CG0000 (Informational)

- Student accountable in this LEA
 - Any LEA type receiving this report could be accountable including JVSDs
- Student is in the denominator for the LEA in their CTE Graduation Cohort
- In most cases this should be the most common result code received
- Verify that all students are appearing as expected
 - Check additional EMIS elements are correct

Filter on Result Code CG9997 (Informational)

- Student accountability moved to another LEA
- Student is a CTE Concentrator in the district, but the district is not the accountable LEA
- When a CTE Concentrator completes courses at more than one district during the school year, a tie breaker is used to determine which district is accountable for the CTE Grad measure.
 - First tie breaker-The district that has the greatest amount of actual CTE FTE generated for the student is the accountable district.
 - If the generated CTE FTE is the same for both districts than the second tiebreaker is completed.
 - Second tie breaker- The district that has the greatest amount of credit reported for the student is the accountable district.
- The district that is not accountable receives the CG9997 result code

Filter on Result Code CG9998 (Informational)

- Student counts at the state level if reported with "How Received" values-
 - P Court-Placed Students, Excluding Foster Care and facilities defined by ORC §2151.65 or §2152.41
 - Q- Court-Placed Students, facility defined by ORC §2151.65 or §2152.41, reporting district is educating.
 - T- Students Placed in Institutions, Non-Court Ordered

Filter on Result Code CG9999 (Informational)

- Student has exited the cohort
- Student was withdrawn with a code that removes them from the cohort
 - 40 Transferred to Another School District Outside of Ohio
 - 42 Transferred to a Private School
 - 43 Transferred to Home Schooling
 - 46 Transferred out of the United States
 - 52 Death
- Denominator Flag is set to N for these students

Quick Check

CTE Grad Cohort reports are designed to assist LEAs in the verification of career tech concentrators who are part of graduation cohorts. The reports can be helpful to district staff beyond the EMIS Coordinator.

- Are you receiving CTE Grad Cohort reports in your Graduate collection level 2 reports?
- Have you verified that grad cohort CTE concentrators are appearing as expected?
- Have you verified that the accountability elements are accurate on the report?

Grad Issues Report

Grad Issues Report

- Level 2 Report in the Graduate Collection
- Contains Result Codes that identify specific situations that should be reviewed
- Includes students from any current cohort report
 - 4-year 2022 and 5-year 2021 cohorts
 - Dropout Prevention and Recovery (DPR) schools 6-year 2020, 7-year 2019, and 8-year 2018
- In the next series of slides, we will filter on and discuss each result code

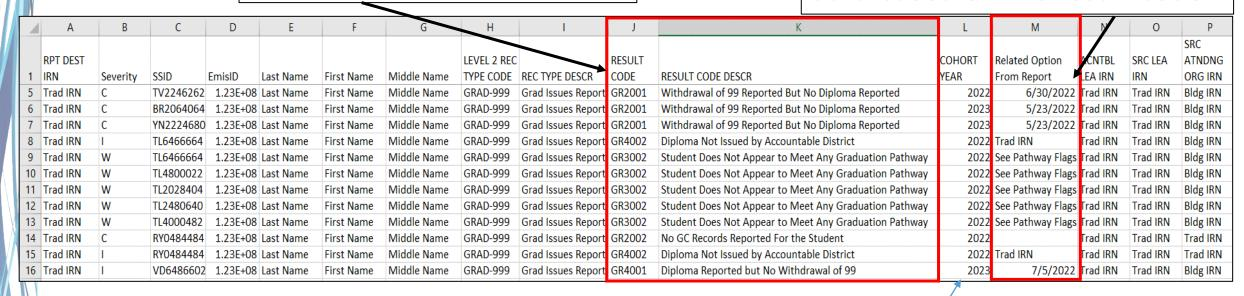
Grad Issues Report

Seven result codes

A student can generate more than one result code

We will filter on each result code in the upcoming slides

"Related Option From Report" value contains additional data based on the result code



Student's cohort year



Filter by Result Code

Filter on result code GR1001

- Enrolled after diploma year (Fatal)
 - Verify diploma date reported in 22G is correct
 - Will be generated once the student is reported in the FY23 school year
 - Graduating district would see this if re-reporting the student in FY23 after they were reported as a graduate
 - Graduating district will also see this if student enrolls in a different district after being reported as a graduate

Filter on result code GR3003 (Currently Deactivated)

- Withdrawal date after diploma date (Warning)
- This check was active for a time but deactivated due to date issues



Filter on result code GR2002

- No GC records reported for the student (Critical)
 - Verify Student Graduation Core Summary GC Records
 - Preview/Submission files in Graduate Collection
 - Could be received by an accountable district, such as the resident district of a STEM district student, or the resident district of a special education cooperative student
 - Ignore if these records are not required to be reported by your LEA
 - Verify that the educating district is reporting GC records

Complete Courses

Students must meet state minimum requirement of 20 credits*

Districts may require more credits to graduate

Courses	Credits
English Language Arts	4
Health	1/2
Mathematics	4
Physical Education	1/2
Science	3
Social Studies	3
Electives	5

Graduate Collection Level 1 Validations

- GC.1002(A) Has credits but less than 20
- GC.1002(B) Has zero credits

^{*}This is not a complete list of course/credit options. LEAs should consult the ODE website for additional information

- Filter on result code GR2001
 - Withdrawal 99 with no diploma date/type reported (Critical)
 - Confirm accuracy of withdrawal reported
 - Does a diploma date/type need to be reported?
 - If 99 reported in prior year in error, then ignore
 - In ODDEX, on the Grad Cohort tab, summer withdrawal dates will appear as 7/1/20XX and this is as intended
 - We will talk about diploma date reporting next

Diploma Date Element Definition

- The Diploma Date reported should be the date that students completed graduation requirements and finished formal secondary education. In most cases, that will be the last day of school for seniors.
- Current rules are to allow graduates from the first day of school up to the day before the start of the next school year (using the date at which 50% of the school year start dates of all the calendars reported for a district); this data is loaded into REF_ORG_CAL and is used throughout the Graduation manifest. (EMIS Change 21-95)
- For students with disabilities, the diploma date is the date that students completed their IEP goals and received a Free Appropriate Public Education (FAPE).

Diploma Date Clarification, cont'd

- Per ODE-
 - The rule is to use the date that is one day before the date when at least 50% of the schools become "open"
 - For example, if a district has 10 schools and one opens in July and all the others open August 15th, it's August 15th when they hit at least 50% being open, and thus the day before (August 14th) is the last day a student could graduate and be counted as being 'on time'.
- Verify that students are counting in the graduation rate as expected

Filter by Result Code

Filter on Result Code GR4001 -

- Diploma reported but no 99-withdrawal code reported (Informational)
 - Is the student a graduate and the reporting of a diploma is correct?
 - If not, remove the diploma date
 - If yes, then see the following steps to troubleshoot
 - For the following examples, End of Year Student Collection (FY22) is closed and Beginning of Year Student Collection (FY23) or SOES Beginning of Year Student Collection (FY23) are open

- Student withdrew on or before the last day of school for 21-22 and a withdrawal code of 99 was not reported
 - Cannot report a Student Withdrawal Override (FC) record in 22G with a code of 99
 - FC record in Graduate Collection can only be used with withdrawal codes 40, 42, 43, 45, 46, 48, 51, 52, 81
 - Report a Student Withdrawal Override (FC) in 23S
 - Will clear the student from the Missing Student report in 23S
 - Will also clear up the GR4001 result code
- Student is a summer graduate, after the last day of school for 21-22 and before the first day of school for 22-23
 - Report the student's withdrawal in FY23S

Another situation that could cause the GR4001 result code

- The diploma is reported, and the student has been withdrawn but the withdrawal code is not a 99
- Example: The student dropped out in February and was withdrawn with a 7x withdrawal code
 - The student shows up at the end of school and asks the district to accept credit for online classes the student took from a non-EMIS entity after the student dropped out
 - The district gives credit for the courses and issues the student a diploma
 - The district would report the student as a graduate but would not change the withdrawal code, so there would not be a 99-withdrawal code reported

Filter on result code GR4002

- Diploma not issued by accountable district (Informational)
- Could be special education cooperative student
 - Diploma reported by educating district
 - Student accountable at resident district
- Could be a Dropout Prevention and Recovery (DPR) school student in the 6, 7 or 8-year cohort who didn't graduate
- Verify the data for accuracy

Filter by Result Code

Filter on result code GR3002

- Student does not meet any pathway See Pathway Flags (Warning)
 - This check is looking at a file that is created when the Grad Cohort Pathway reports are updated in Received Files
 - Grad Cohort Pathway Reports are not updated nightly
 - Only looks at the Ohio's State Test Pathway, the College and Career Readiness Test Pathway, and the Industry-Recognized Credential and score on Workforce Readiness Test Pathway

Quick Check

The Grad Issues report provides checks that can be used to verify graduation data. The report should be reviewed often as it is updated nightly and could change based on another LEA's reporting.

- Have your graduates been reported with correct diploma dates and withdrawal dates?
- Have you investigated each student on the report to verify data accuracy?
- Are you saving your work between report reviews?

Graduation Gen Issues Reports

Gen Issues for LEAs reporting Graduates

- Level 2 Reports in the Graduate Collection
- Appear only for the LEAs for which the check applies
- Typically, are generated 6 to 8 weeks prior to the end of the close of the collection and are generated once or twice per week
- Refer to the (GNIS-xxx) General Issues Report Explanation for additional information regarding these checks
- When a Gen Issues check appears, review the data and make corrections as appropriate. If the data is already correct, then ignore the check

Gen Issues 4yr and 5yr Checks

- Four checks on the 4YR Graduation rate and the 5YR Graduation rate
 - Graduation rate is equal to zero
 - Graduation rate is greater than or equal to 100%
 - Graduation rate is appearing as a null value
 - Graduation rate has changed 5% or more since the previous year
- Contact Adam Schiming for assistance if needed
 - adam.schiming@education.ohio.gov

Additional Gen Issues for DPR Schools

- Two checks on 6YR, 7YR, and 8YR Graduation rates for dropout recovery community schools*
 - Graduate rate is equal to zero
 - Graduation rate has changed 5% or more since the previous year
- Contact Karlyn Geis for assistance if needed
 - karlyn.geis@education.ohio.gov

Quick Check

Gen Issues reports are generated by offices outside of EMIS. They are intended to help LEAs identify potential issues with their data. Investigate the issue and contact the appropriate ODE contact for assistance as needed.

- Are you receiving Gen Issues reports in your Graduate collection level 2 reports?
- Are you able to identify if the issue is just stating a fact or if further investigation is needed?
- Do you need to reach out to the ODE contact responsible for the Gen Issues check?

Graduation Cohort Pathway Reports

Class of 2022 Graduation Pathways

Grad Cohort Pathway Reports look at three specific pathways

- Ohio's State Test Pathway
 - Assessments, Substitute tests, Graduation Exemption (FE) Records
- College and Career Readiness Tests Pathway
 - Assessments
- WorkKeys and Industry Credential Pathway
 - Assessments

Assessments used in Pathway Reports

- Report all assessments that students took
 - AC American College Testing Assessment (ACT)
 - AP Advanced Placement Assessments*
 - GE End of Course Tests*
 - GW Industry Credential
 - GX High School Alternate Assessment (OGT)
 - IB International Baccalaureate Assessment*
 - WK WorkKeys Assessment
 - SA Scholastic Aptitude Test
- Report substitute tests that are used in the Ohio's State Test Pathway
 - CCP course grades substitution for End of Course tests in certain subjects
 - Some subject specific AP and IB assessments are also considered to be substitute tests

Ohio's State Tests Pathway Substitute Tests

Substitute tests

- See specific information as to timelines, subjects and graduation points for substitute tests at
 - http://education.ohio.gov/Topics/Ohio-s-Graduation-Requirements/18-Points-on-State-Tests
- It is recommended that you consult the EMIS Manual and the ODE website for details regarding the reporting of substitute tests

2022 Graduation Cohort Pathway Reports

- Ohio's State Test Pathway
 - 2022_GRAD_Cohort-EOC-Path-Req-Stat_2022XXXX.xls
 - 2022 GRAD Cohort-EOC-Asmnt-Detail 2022XXXX.xls
 - 2022_GRAD_Cohort-Non-EOC-Pts-Detail_2022XXXX.xls
- College and career readiness tests pathway
 - 2022_GRAD_Cohort_SAT-ACT_Path_Req_stat_2022XXXX.xls
- Industry-recognized credential and score on workforce readiness test pathway
 - 2022_GRAD_Cohort_WK-IndCred_Path_Req_stat_2022XXXX.xls
- These reports do not reflect graduation requirements for the Class of 2023 and beyond. Information related to those graduation requirements will be included in ODDEX in the coming months.

2022 Graduation Cohort Pathway Reports

Three pathway reports and two assessment detail reports

- All five reports contain the same students (could be sorted differently)
- Updated about once a month beginning in late spring of the cohort graduation year and will be updated more frequently through the end of the graduate collection
- Indicate met or not met for a specific pathway
- Include assessments reported by any LEA
- Do not contain students who most recently tested with an Alternate Assessment
- Do not calculate total points for students who have any transfer credit reported (SNR = Y)
 - Those students will appear on the detail reports with information, but all totals on the pathway report will appear as blank

2022_GRAD_Cohort-EOC-Path-Req-Stat_2022XXXX.xls

Result, Result Description, Severity, and L2_rec_ type columns currently contain default values Report is by cohort and contains one row per student

	Α	В	С	D	E	F	G	Н	1
								cohort_ye	grad_poin
1	LEA_IRN	BLDG_IRN	Result	Result_Description	Severity	L2_rec_type	ssid	ar	ts_ALG1
2	Trad IRN	Bldg IRN	GR0000	Current graduation status	I	GRAD_0004	TF4880840	2022	5
3	Trad IRN	Bldg IRN	GR0000	Current graduation status	I	GRAD_0004	TF6208882	2022	3
4	Trad IRN	Bldg IRN	GR0000	Current graduation status	I	GRAD_0004	TH4462024	2022	1
5	Trad IRN	Bldg IRN	GR0000	Current graduation status	I	GRAD_0004	TH6062082	2022	
6	Trad IRN	Bldg IRN	GR0000	Current graduation status	I	GRAD_0004	TJ4866206	2022	
7	Trad IRN	Bldg IRN	GR0000	Current graduation status	I	GRAD_0004	TL8060882	2022	2
8	Trad IRN	Bldg IRN	GR0000	Current graduation status	I	GRAD_0004	TL0686488	2022	3
9	Trad IRN	Bldg IRN	GR0000	Current graduation status	I	GRAD_0004	TN4882680	2022	2
10	Trad IRN	Bldg IRN	GR0000	Current graduation status	I	GRAD_0004	TN8486028	2022	4
11	Trad IRN	Bldg IRN	GR0000	Current graduation status	I	GRAD_0004	TP4064804	2022	3

Graduation Points

- After the cohort year column, the next 9 columns contain graduation points earned by subject
- Graduation points are calculated from actual assessments taken, substitute tests, and graduation exemptions that are reported to EMIS

When both a substitute test and an actual test taken are reported to EMIS,
 the higher score will be used on the pathway reports

н	1	J	K	L	M	N	0	P	D
			grad_point						
ar	ts_ALG1	s_GEOM	s_MTH1	s_MTH2	ts_ELA1	ts_ELA2	ts_HIST	s_GOVM	ts_BIOL
2022	5	2			3	5	5	3	5
2022	3	2			3	2	3	5	3
2022	1	2			1	2	2	2	2
2022					3				3
2022									
2022	2	1/01	مط الله و م	, blank,	مله مرحمان	4	_ 3	3	4
2022	3	- vaiue	es will be	e biank v	wnen tn	e stuaer	IT 5	3	3
2022	2		_	_			2	3	3
2022	4	oxdot has n	o points	s in an as	ssessme	nt area	5	4	5

Total Graduation Points

The next 5 columns provide total graduation points earned for ELA, Math, and Social Studies/Science

R	S	Т	U	V
			total_grad	
total_grad	total_grad	total_grad	_points_G	
_points_E	_points_M	_points_S	E_M2_EL	total_grad
LA	ATH	S_SCI	A2	_points
8	7	13		28
5	5	11		21
3	3	6		12
3		3		6
7	4	10		21
9	8	11		28
5	5	8		18
10	9	14		33
7	4	10		21
5	4	9		18

Required - 4 points on English tests, 4 points on Math tests, 6 points on Science and Social Studies tests

Total of 18 points required with subject area required points met

Points/Pathway Met

- Columns to the far right of the report indicate if the pathway has been met or not met
- When not met, the met points columns will indicate which area has not been met

W	X	Y	Z	AA	AB	AC
			met_points			
met_points	met_points	met_points	_GE_M2_	req_total_	met_total_	met_EOC
_ELA	_MATH	_SS_SCI	ELA2	points	points	_pathway
YES	YES	YES		18	YES	YES
YES	YES	YES		18	YES	YES
NO	NO	YES		18	NO	NO
NO	NO	NO		18	NO	NO
YES	YES	YES		18	YES	YES
YES	YES	YES		18	YES	YES
YES	YES	YES		18	YES	YES
YES	YES	YES		18	YES	YES
YES	YES	YES		18	YES	YES

Students with a "YES" in the last column have met the pathway



2022 GRAD Cohort EOC Asmnt Detail

Contains EOC assessment data by subject

- Assessments that were actually taken by students
- Highest score and graduation points earned
- Assessment date and test type
- Alternate assessment students are not included
- Assessments can appear that were reported by another LEA

EOC Assessment Detail

Report contains the highest score and graduation points along with the test type and test date in eight assessment areas

I	J	K	L	М	N	0	Р
			req_test_t				
e_EOC_A	ts_EOC_A	e_EOC_A	ype_EOC	e_EOC_G	s_EOC_G	e_EOC_G	ype_EOC
LG1	LG1	LG1	_ALG1	EOM	EOM	EOM	_GEOM
				681	2	Apr-21	STR
				688	2	Apr-21	STR
631	1	Арг-22	STR				
687	2	Apr-22	STR	667	1	Apr-22	STR
722	3	Apr-19	STR				
655	1	Jul-21	STR	642	1	Apr-21	STR
752	4	Apr-19	STR				
709	3	Арг-21	STR	674	1	Apr-21	STR
677	1	Dec-21	STR	633	1	Dec-21	STR
693	2	Dec-21	STR	678	2	Apr-21	STR
				669	1	Apr-21	STR
1	-144	- ! . -		703	3	Apr-21	STR
his screens	snot cont	ains the	STR	702	3	Dec-19	STR
				681	2	Apr-21	STR
irst two ass	sessment	areas,	STR				
Algebra 1 a	nd Geom	etry			I		E

2022 GRAD Cohort Non EOC Pts Detail

Contains data from Substitute Tests

- Highest score and graduation points earned
- Substitute tests included on the report
 - EOC assessments (GE) with Score Not Reported reasons of W, X, and 2
 - W- Includes FY20 and FY21 COVID Flexibility
 - X- completion of a dual credit course
 - 2- non-public transfers
 - AP or IB exams reported

2022 GRAD Cohort Non EOC Pts Detail, cont'd

Contains assessment data for students with disabilities who have been exempted from the consequences of the EOC

- Student Special Education Graduation Requirement (FE) Record must be reported
- Report assessments that the student takes or was required to take and did not test
- Three graduation points will be awarded for each area of exemption where the student attempts the EOC and whose score earns less than three points

2022 GRAD Cohort Non EOC Pts Detail, cont'd

- Based on the highest number of graduation points earned via a substitute test or a special education exemption, the maximum graduation points for each assessment area will be included on the report
- Assessments can appear that were reported by another LEA
- Not all substitutes apply to all subject areas

Non-EOC Points Detail

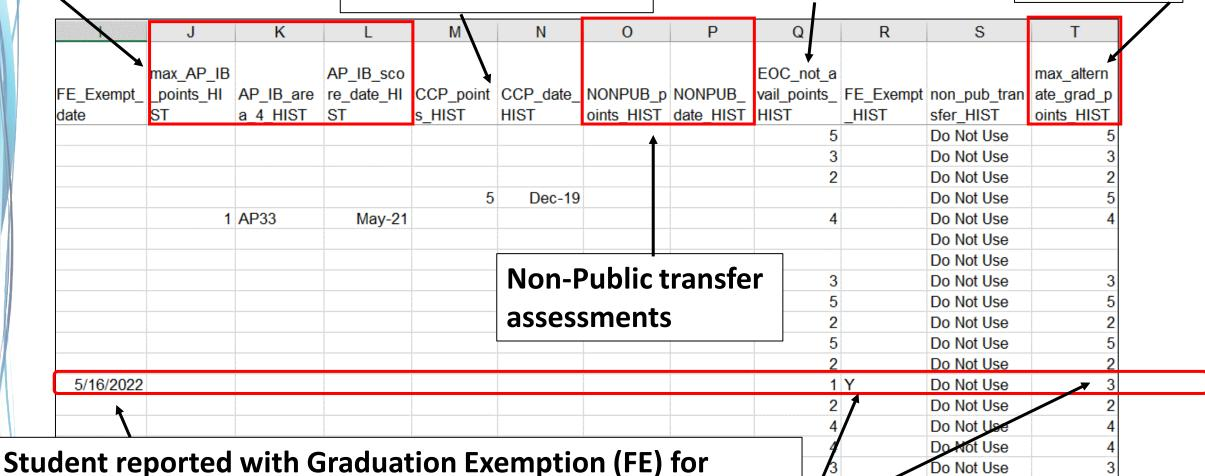
AP and IB test data

EOC records reported for CCP Courses

History, three graduation points awarded with assessment

EOC records reported for courses taken prior to EOC availability

Maximum
Non-EOC
points for
History



EMIS

Alliance

College and Career Readiness Tests Pathway

2022_GRAD_Cohort_SAT-ACT_Path_Req_stat_2022XXXX.xls

- Contains highest score earned across all administrations of the ACT or SAT
- Scores must come from either the ACT or the SAT and cannot be a combination between both tests
- ACT test scores are used for Reading, Math, and English
- SAT test scores are used for Reading, Math, and Writing
- Remediation free scores will be indicated on the report as "YES"
- If no points have been reported in an assessment area, the data for that student in that assessment area will be blank
- When a pathway is met for ACT or SAT, the report will indicate "YES"

SAT ACT Pathway Reports Update

SAT/ACT Reports

- Contain all SAT/ACT records reported for each student in the 2022 cohort
- Should be reviewed to ensure reporting accuracy and completeness
- Reports are reflective of current graduation requirements to meet the SAT/ACT college ready pathway
- For additional information on scores and timelines go to http://education.ohio.gov/Topics/Ohio-s-Graduation-Requirements/College-and-Career-Readiness-Test

2022 GRAD Cohort SAT ACT Path Req Stat

This is a section of the report that contains ACT data

 ACT scores and the date of the exam appear along with a Yes or No value to indicate a remediation free score

1	J	К	L	М	N	О	Р	Q	R
							ACT_reme		
ACT_scor	ACT_reme	ACT_M_d	ACT_scor	ACT_reme	ACT_R_d	ACT_scor	d_free_EN	ACT_ENG	ACT_rem
e_M	d_free_M	ate	e_R	d_free_R	ate	e_ENG	G	_date	d_free
14	NO	Feb-21	14	NO	Feb-21	12	NO	Feb-21	NO
31	YES	Арг-22	32	YES	Apr-22	35	YES	Apr-22	YES
21	NO	Apr-21	29	YES	Apr-21	20	YES	Feb-21	NO
14	NO	Dec-21	18	NO	Feb-21	15	NO	Feb-21	NO
15	NO	Feb-21	10	NO	Feb-21	10	NO	Feb-21	NO
17	NO	Feb-22	19	NO	Feb-21	15	NO	Feb-22	NO
21	NO	Jun-21	27	YES	Feb-21	27	YES	Jun-21	NO
27	YES	Feb-21	31	YES	Feb-21	31	YES	Feb-21	YES
25	YES	Dec-21	28	YES	Dec-21	21	YES	Dec-21	YES
15	NO	Feb-21	14	NO	Feb-21	10	NO	Feb-21	NO

2022 GRAD Cohort SAT ACT Path Req Stat

This is a section of the report that contains SAT data and pathway values

- SAT scores and the date of the exam appear along with a Yes or No value to indicate a remediation free score
- Final column indicates if the student has met either ACT or SAT pathway with a Yes or No value

S	Т	U	V	W	X	Υ	Z	AA	AB	AC
										ACT_SAT
SAT_scor	SAT_reme	SAT_M_d	SAT_scor	SAT_reme	SAT_R_dat	SAT_scor	SAT_reme	SAT_W_d	SAT_reme	_remed_fr
e_M	d_free_M	ate	e_R	d_free_R	e	e_W	d_free_W	ate	d_free	ee
	NO			NO			NO		NO	NO
	NO			NO			NO		NO	YES
	NO			NO			NO		NO	NO
	NO			NO			NO		NO	NO
	NO			NO			NO		NO	NO
	NO			NO			NO		NO	NO

Industry Credential and Workkeys Pathway Report

Contains all Workkeys and Industry Credential records reported for each student in the 2022 cohort

- Report all assessment scores received
- Reports are reflective of current graduation requirements to meet this pathway
- Review to ensure reporting accuracy
- For more information on this graduation pathway including graduation flexibility, go to http://education.ohio.gov/Topics/Ohio-s-Graduation-Requirements/Industry-Recognized-Credentials

2022 GRAD Cohort WK Ind Cred Path Req Stat

- Contains the highest score from the Workkeys assessment
- Contains Industry Credentials earned
- Student must meet remediation free score of 14 on the Workkeys exam (at least three points in each subject area)
 - AND obtain 12 points for industry credentials in a single career field
- Assessment data for a student on this report will be blank if not earned or reported
- Last column will contain a Yes or No value to indicate this pathway as met or not met

2022_GRAD_Cohort_WK-IndCred_Path_Req_stat

WorkKe	ys
Version	1

I	J	K	L	M	N	0	Р	Q	R
workkey_sc	workkey_me	workkey_dat	workkey_sc	workkey_me	workkey_dat	workkey_sc	workkey_me	workkey_dat	met_workke
ore_LCIF	t_LCIF	e_LCIF	ore_M	t_M	e_M	ore_R	t_R	e_R	y_req_1
_	NO			NO			NO		NO
	NO			NO			NO		NO
	NO			NO			NO		NO
	NO			NO			NO		NO

WorkKeys Version 2

Totals for both versions

S	Т	U	V	W	X	Υ	Z	AA	AB	AC	AD	AE
workkey_sc	workkey_me	workkey_dat	workkey_sc	workkey_me	workkey_dat	workkey_sc	workkey_met	workkey_dat	met_workke	met_workke	workkey_tota	workkey_tota
ore_amth	t_amth	e_amth	ore_glit	t_glit	e_glit	ore_wdoc	_wdoc	e_wdoc	y_req_2	y_req	I_points_1	I_points_2
5	YES	Oct-21	5	YES	Oct-21	5	YES	Oct-21	YES	YES		15
	NO		3	YES	Oct-21		NO		NO	NO		3
4	YES	Oct-21	3	YES	Oct-21	3	YES	Oct-21	NO	NO		10
	NO			NO			NO		NO	NO		

Industry Credentials

Pathway Met

AF	AG	AH	Al	AJ	AK	AL	AM	AN	AO	AP	AQ	AR	AS	AT
			cred_pts_Co	cred_pts_Ed	cred_pts_En	cred_pts_Hlt	cred_pts_Ho	cred_pts_Hu		cred_pts_La	cred_pts_Ma	cred_pts_Tr	Cred_points	cred_work_r
cred_pts_Ag	cred_pts_Art	s_fin	nst	u	gnr	h	sp_tour	m_svcs	cred_pts_IT	W	n	ans	_met	eq_met
15	14	14	15	14	15	14	14	14	14	14	15	14	YES	YES
2	1	1	2	1	2	1	1	1	1	1	2	13	YES	NO
4	2	2	4	2	4	2	2	2	2	2	4	2	NO	NO
													NO	NO
													NO	NO



Quick Check

Graduation reports contain EMIS data that is used to determine if the student has met one or more graduation pathways. The data should be reviewed now to look for additional EMIS data that still needs to be reported.

- Are all expected 2022 cohort students appearing on the pathway reports?
- Is there EMIS data missing from the report that needs to be reported?
- Are these reports being shared with others in the district to verify accuracy and completeness of the data?

Report Card College, Career, Workforce, and Military Readiness Report

2022_RPTCRD_CCWMRdy Report

- Replaces the Prepared for Success Report on FY22 Report Card
- Based on students in the 4-year graduation cohort only
- Decisions related to the data in this file are ongoing and subject to approval by the State Board of Education
 - ODE will provide updates to data elements and calculation decisions as they are determined
- File contains a single tab showing SSID level information for many metrics and industry credential points earned
- Contact Letitia Linville- Letitia.Linville@education.ohio.gov

2022_RPTCRD_CCWMRdy Report

										AC	T and SA	T		H	ONORS		ı	4P ar	nd IB	
	Α	В	С	5	D	ļ	Е		F		G		Н	DI	PLOMA		J		<	L
LE	EA_IRN (cohort	dist_irn		org_irn		ssid		act	Si	at	act_s	sat_met h	nono	ors_diploma_to	otal_a	ap_3_plus	total_ib_	4_plus	met_ap_ib_
	123456	2022		123456		123456	XXXXXXX	XX	No	N	lo	No	N	Vo.						No
		ССР СТА									I	IND	USTRY (' CREDENTIALS						
	М	N		0			Р		Q		R		S		Т		U			V
	lual_enroll_cre lits	e ccp_apprvd		cp_not_ pending		CTAG_ E_COU			ness, ceting and nce		ormation hnology	Hosp Tour	pitality and rism		griculture ar invironmenta y		Arts and Communions	cation	Const	ruction
		7	23		0		3													
Γ				11	NDUS	TRY (CREDE	NTI	ALS											
	W	Х	,	Υ		Z		А	A		AB		AC		AD	1	AE	AF		AG
	cation and	Engineering	Hea	alth	Human S	Service			Public	Manı	ıfacturing	Tran	nsportation		credential_	1	_appre e_com te	OMJ_8		wbl_250plu
		Engineering Health Human Services									_				No	No		No		No

Summary

- FY22 Graduation reporting closes October 14,2022 and will be followed by an appeal period that begins October 18, 2022 through November 1, 2022
- Carefully review all graduation reports for accuracy and completeness
- Refer to and review grad cohort data in ODDEX as you troubleshoot graduation reports
- Contact your ITC for assistance

Resources

- Current EMIS Manual
 - ODE Home > Topics > Data > EMIS > Documentation > EMIS Manual
- Report Explanations
 - Home > Data > EMIS > Documentation > EMIS Validation and Report Explanations
- Graduation Requirements
 - ODE Home> Topics > Graduation Requirements > Earning an Ohio High School Diploma for the Class of 2022
- If you have questions about graduation requirements
 - call (614) 466-1317
 - email gradrequirements@education.ohio.gov



Questions?

If you would like a certificate of attendance for this training, you must complete the below feedback form within 5 business days of this training

https://tinyurl.com/EA-District-Feedback