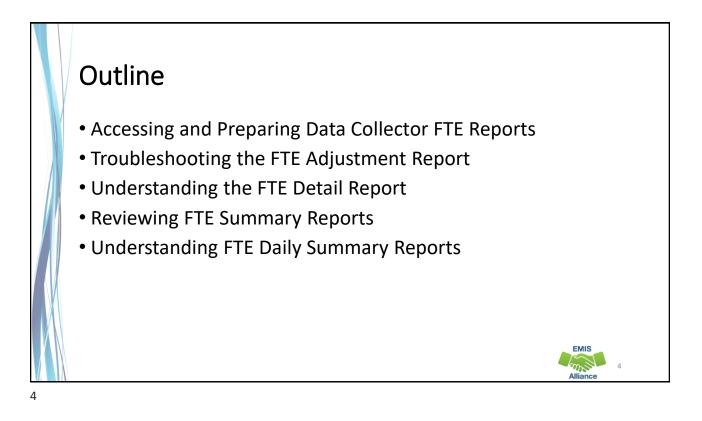


The Ohio Department of Education funds development of EMIS training materials as part of the EMIS Alliance grant. There is an expectation that ITCs will utilize these materials in training provided to your districts. That said, there are restrictions on use of the EMIS Alliance materials as follows: Materials developed as part of the EMIS Alliance program must be provided <u>at no cost</u> to your training participants. If you utilize the EMIS Alliance training materials – in whole or in part – you must <u>not</u> charge participants a fee to attend the class where the materials are used. Likewise, you may <u>not</u> use the materials or any portion thereof in any event where a fee is charged to attend. Exceptions must be approved in writing by the Department of Education in advance of scheduling/promoting any event which may violate these restrictions.

Questions regarding appropriate use of EMIS Alliance materials, or requests for exception to the restrictions noted above, should be directed to Melissa Hennon [Melissa.Hennon@education.ohio.gov].



Overview FTE Reports generated using EMIS data from traditional districts, JVSDs, ESCs, community schools and STEM schools contain student annualized full-time equivalent enrollment (FTE) figures cross-checked against EMIS data from other local education agencies (LEAs) contain adjustments to FTEs This presentation will focus on troubleshooting the FTE Reports in order to resolve data reporting issues and verify data for accuracy and completeness




EMIS



FTE Reports

- Traditional, JVSDs, and ESCs
 - Beginning of Year Student collection
 - Midyear Student collection
 - End of Year Student collection
- Community schools and STEM schools
 - SOES Beginning of Year Student collection
 - SOES End of Year Student collection
- Collections must be processed by ODE for reports to be generated
- FTE Reports use data from the Calendar collections and can also use data from the Staff and Course collections



	Data Feedback Reports and Files mission to ODE I Post-Submission and Processing by ODE
	Infostori to Concernization and Received Files Details
	Level 2 Details
	eports link to generate the list of Level 2 reports matching these criteria. To see the option to Generate a single .zip file for all Name, or select a single LEA and a single Collection Request or a single Category.
Filter Options	
	n Request: Pr20-5-TRAD Hid V Data Set: All V School Year: All V Category: All V port Name: All V Last Activity Within: All V Show closed collections
Processed on or after:	(mm/dd/yyyy) Last Uddated on or after: (mm/dd
With Data Only: Exclude repo	reports with 0 rows Report Name includes: FTE Filtering can reduce results
Display Options	LEA O Level 2 Report O Category O Data Set O None File Format: @ CSV O HTHL
Collection Request ULEA	
Show Recorts Restore Defaults	
Show Records Restore Defaults Select "	
Select "	"Show Reports" Select individual reports
Show/shide Category: Funding Reports	"Show Reports" Select individual reports
Select "	
Funding Reports Select	"Show Reports" Select individual reports or "Generate a single .zip
Show/shide Category: Funding Reports	"Show Reports" Select individual reports or "Generate a single .zip
Funding Reports Select	"Show Reports" Select individual reports or "Generate a single .zip
Collection Reports Collection Reports LLA	"Show Reports" Select individual reports or "Generate a single .zip
Select 4 Se	"Show Reports" Select individual reports or "Generate a single .zip file for all reports"
Collection Reports Collection Reports Collection Reports Collection Reports Collection Reports / Report Name May Holyens Student Collection (Y20) (2005/TRD) (TEC-00) TEL Advanceds Collection Reports / Collection (Y20) (2005/TRD) (TEL-00) TEL Advanceds	"Show Reports" Select individual reports or "Generate a single .zip file for all reports" 2
Select 4 Se	"Select individual reports Select individual reports Teld Gredd Were tots for deference Select individual reports
Collection Reports Collection Reports Collection Reports Collection Reports Collection Reports / Report Name May Holyens Student Collection (Y20) (2005/TRD) (TEC-00) TEL Advanceds Collection Reports / Collection (Y20) (2005/TRD) (TEL-00) TEL Advanceds	"Show Reports" Select individual reports or "Generate a single .zip file for all reports" 1 1 22 Forder Reports 5 01/2020 17:16 01/31/20 04:24 1.0460000 1166
Select 4 Catopurs Audio Reports Catopurs C	"Select individual reports Select individual reports Teld Gredd Were tots for deference Select individual reports
Select 4 Se	"Select individual reports Select individual reports Teld Guided Ware Indo Teld Categor Teld Guided Ware Indo Teld Categor Select individual reports Select individual reports Teld Guided Ware Indo Teld Categor Select individual reports
Select Al Category: Central Al Category:	"Select individual reports Select individual reports Teld Guided Ware Indo Teld Categor Teld Guided Ware Indo Teld Categor Select individual reports Select individual reports Teld Guided Ware Indo Teld Categor Select individual reports
Select Al Catogory Charles Report Control of the select	"Select individual reports Select individual reports Teld Guided Ware Indo Teld Categor Teld Guided Ware Indo Teld Categor Select individual reports Select individual reports Teld Guided Ware Indo Teld Categor Select individual reports
Select 4 Construction of control of contro	"Show Reports" Select individual reports or "Generate a single .zip file for all reports" 23 14 0 01 1005 Total Ottor 23 14 0 01 1005 Total Ottor 1005 Total Ottor 23 14 0 01 1005 Total Ottor 0 1/0/20 1716 01/3/20 0424 100000 Total 20 14 10 01 1005 Total Ottor 0 1/0/20 1716 01/3/20 0424 1000000 Total 0 0 1 10 10 100 Total Ottor 0 1/0/20 1716 01/3/20 0424 1000000 Total 0 0 0 201 201 201 10 100000 Total 00 100000 Total 00 1000000 Total 00 1000000000000000000000000000000000
Select 41 Selects attracts (Trippon) TFL back is (Trippon) TFL ba	"Show Reports" Select individual reports or "Generate a single .zip file for all reports" 23 14 0 10 100 1000 Trade Trade Reports 5 01/20/20 17:16 01/71/20 04:24 12/04/2000 Trade Trade Reports 5 01/20/20 17:16 01/71/20 04:24 12/04/2000 Trade Trade Reports 5 01/20/20 17:16 01/71/20 04:24 12/04/2000 Trade Trade Reports 5 01/20/20 17:16 01/71/20 04:24 12/04/2000 Trade Trade Reports 5 01/20/20 17:16 01/71/20 04:24 12/04/2000 Trade Trade Reports 5 01/20/20 17:16 01/71/20 04:24 12/04/2000 Trade Trade Reports 5 01/20/20 17:16 01/71/20 04:24 12/04/2000 Trade Reports 100 Reports 5 01/20/20 17:16 01/71/20 04:24 12/04/2000 Trade Reports 100 Reports 5 01/20/20 17:16 01/71/20 04:24 12/04/2000 Trade Reports 100 Reports 5 01/20/20 17:16 01/71/20 04:24 12/04/2000 Trade Reports 100 Reports 5 01/20/20 17:16 01/71/20 04:24 12/04/2000 Trade Reports 100 Reports 5 01/20/20 17:16 01/71/20 04:24 12/04/2000 Trade Reports 100 Reports 5 01/20/20 17:16 01/71/20 04:24 12/04/2000 Trade Reports 100 Repo

Level 2 Re	port [Dates			
for the entire s	state date – wł	DE successfully pro	lated with data t	hat added, cl	nanged
or removed ro • Submission – v		0			J
		0	Last Upd Date		J
 Submission – v 	when LEA Data	submitted data			J
 Submission – v 	when LEA Data	submitted data		Submission	J
 Submission – v Category 	when LEA Data Set	submitted data Process Date	Last Upd Date	Submission	J

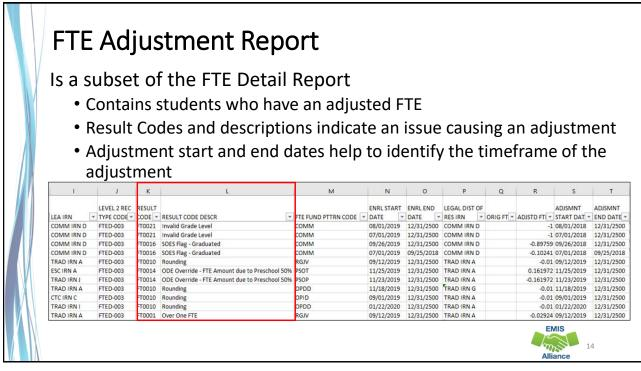
Fatal C	Critical	Warn	Info	Total	Fatal rows are those where the Adjusted FT
					is zero or where the Fund Pattern Code indicates that this is a non-fundable student
<u>3</u>	9	0	<u>423</u>	<u>435</u>	Critical rows are those where the Adjusted
<u>3</u>	11	1	0	<u>15</u>	FTE is greater than zero, but less than the
0	0	0	1	1	Original FTE All other rows are classified
0	0	0	<u>416</u>	<u>416</u>	as warning or informational
0	0	0	416	416	It is recommended to view the entire



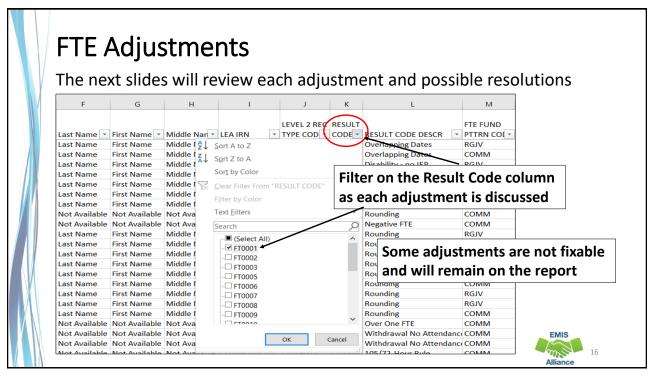
Open the FTE Adjustment Report

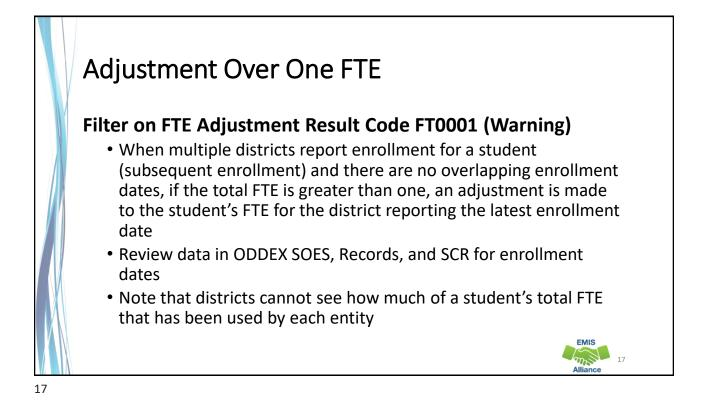
	Name	Туре	Compressed size	Password
	(FTED-001) FTE Detail048	Microsoft Excel Comma S	64 KB	No
Λ	(FTED-003) FTE Adjustme	Microsoft Excel Comma S	2 KB	No
	(FTES-001) FTE Total by F	Microsoft Excel Comma S	1 KB	No
	(FTES-002) FTE Total by S	Microsoft Excel Comma S	45 KB	No
	(FTES-003) FTE Total by S	Microsoft Excel Comma S	43 KB	No
	(FTES-004) FTE Summary	Microsoft Excel Comma S	1 KB	No
	(FTES-005) FTE Daily Sum	Microsoft Excel Comma S	1 KB	No
	(FTES-006) FTE Daily Sum	Microsoft Excel Comma S	2 KB	No
	(FTES-007) FTE Daily Sum	Microsoft Excel Comma S	2 KB	No
				EMIS

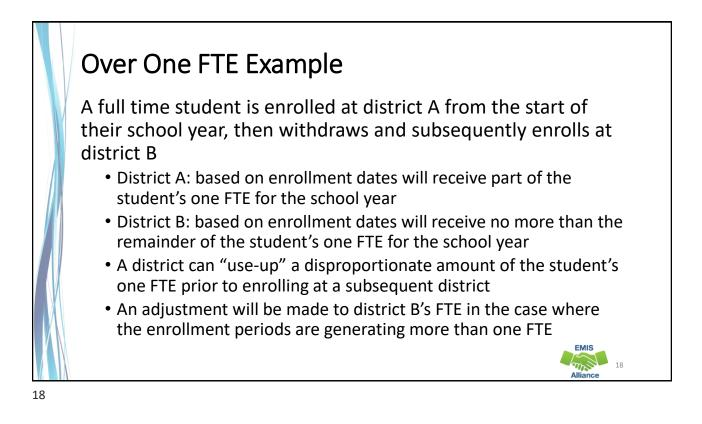
<section-header><section-header><section-header><list-item><list-item><list-item><list-item><list-item> Prepare the FTE Adjustment Report Select Header Row and Wrap Text Freeze Top Row Justify column width Apply Filters Better yet, use a macro!

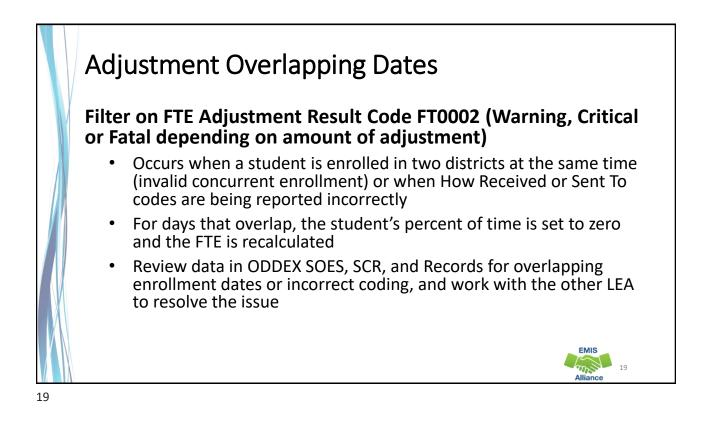


Review the FTE A							E Det	ail Rep	ort t	oget	her to	o see	the
complete picture	e for	r a sp	ecific	: stu	dent	t							
 FTE Detail Rep 	ort	conta	ins the	e FTE	E that	: will	be fur	ded "A	DJSTD	FTE"			
• FTE Adjustme	nt R	≏n∩rt	conta	ins t	he an	nour	nt hein	σadius	۵" ha	ודצום	ο FTF ⁴	,	
						noui		g aujusi		0,511			
FTE Detail Report	м	N	0	Р	Q	R	S	T U	V	W	X STAT	Y Z	AA
ADJSTD FTE is the	FTE										EQU	IV	
amount of FTE	FUND	ENRL	ENRL END		ADJSTD	ADJSTD SPECED	-	TDNT CT OF SENT	SENT REASON 1	-	ENT GRA EASON 2 LEVE		SPECED
generated	CODE		DATE • 0	ORIG FTE	FTE •		OF RES IRN - T	IME REASON	• PCT •	REASON 💌 P	CT COD	E CODE	 CAT CO 2
generateu	COMM		0 12/31/2500	0.28114			TRAD IRN A	60 -			10	15	2
FTE Adjustment			1	K				N	0	р	0	R	
Report ADJSTD FTE		1	J	K		L	M	N	0	P	Q	к	S
•	-	EAIRN	LEVEL 2 REC		DESLIET CO		FTE FUN	_	ENRLEND		• ORIG F •		ADJSMN START DA
							RGJV			TRAD IRN A		Access of the second se	01/21/20
is the amount of FTE that is reduced	TF	rad irn a	FTED-003	F10002	Overlappin	g Dates	KGJV	07/01/2019	12, 51, 2500		•	0.470200	01/21/20







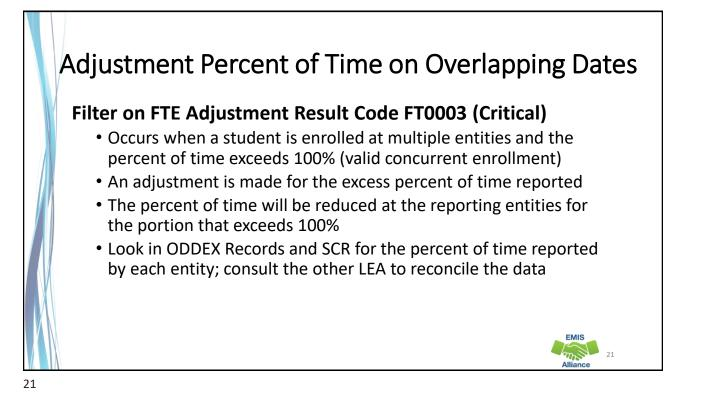




Student was enrolled at district A from August 12 to March 23. Then enrolled at district B on March 18, which created a 5 day overlap in enrollment

- For the 5 overlapping days, neither district will be funded and both districts will see an adjustment to their FTE
- FTEs for both entities are reduced for the span of the overlap; correcting this overlap will adjust the FTE values to fund the student for the appropriate amount of time





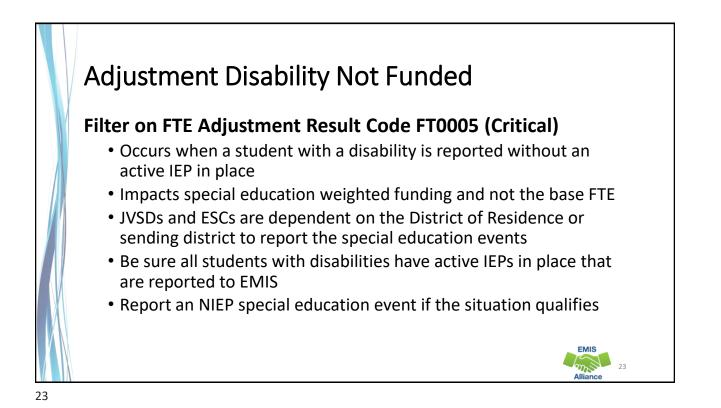


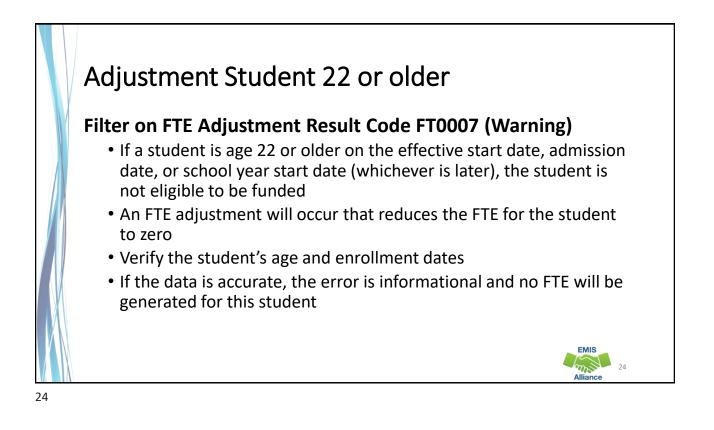
Student was reported by the resident district and the JVSD as educating the student at the same time; the JVSD reports the student as 20% of time, while the sending district reports the student as 86% of time

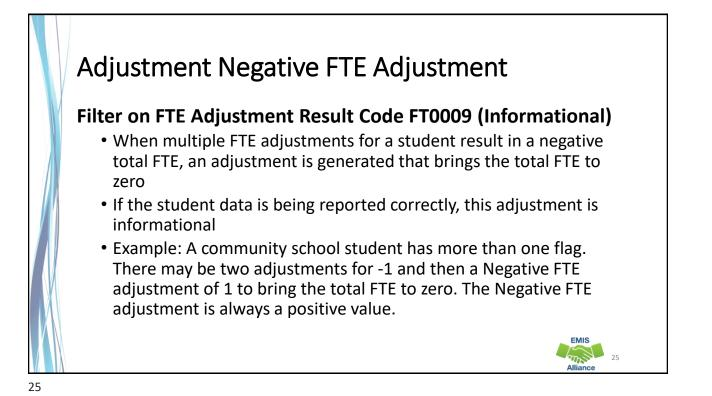
- Both entities will see an adjustment to the student's FTE for the excess percent of time, that brings the student's total funded FTE to one
- In this example one or both entities should adjust their percent of time so that it does not exceed 100%

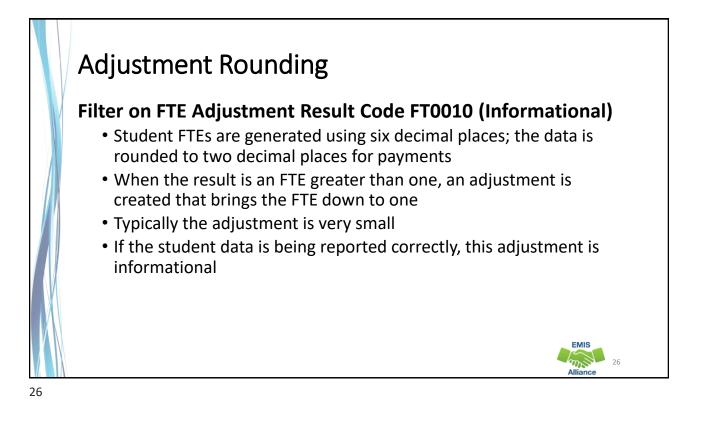


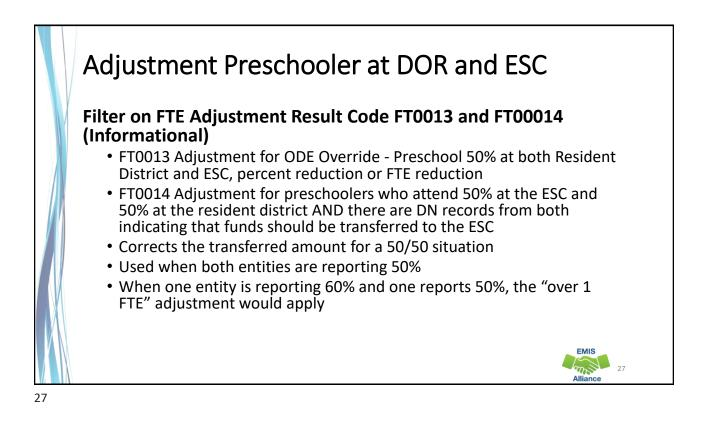
EMIS

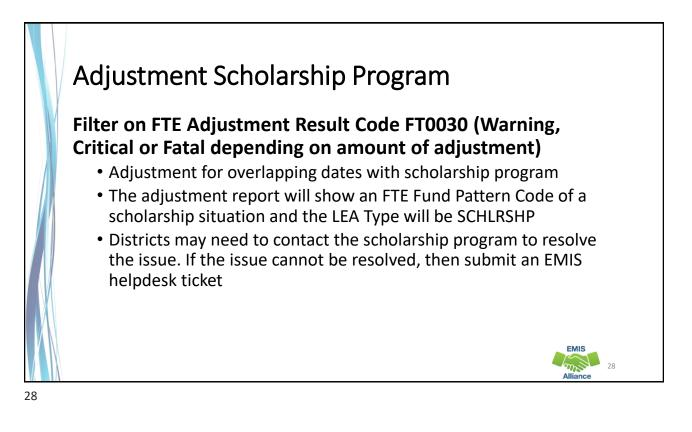


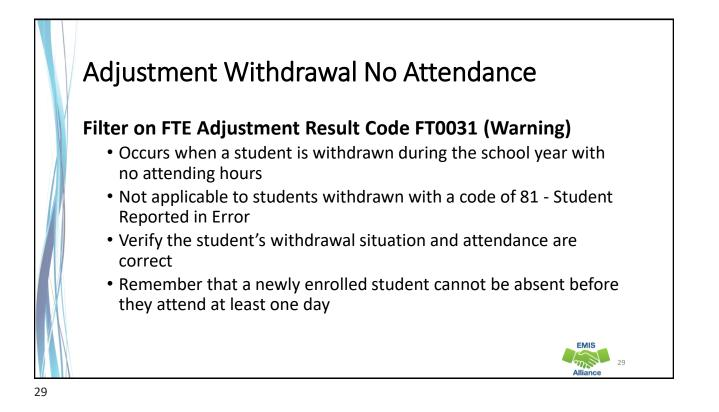


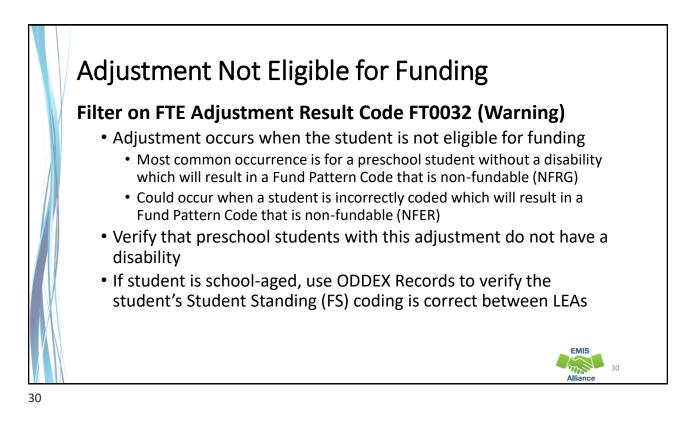


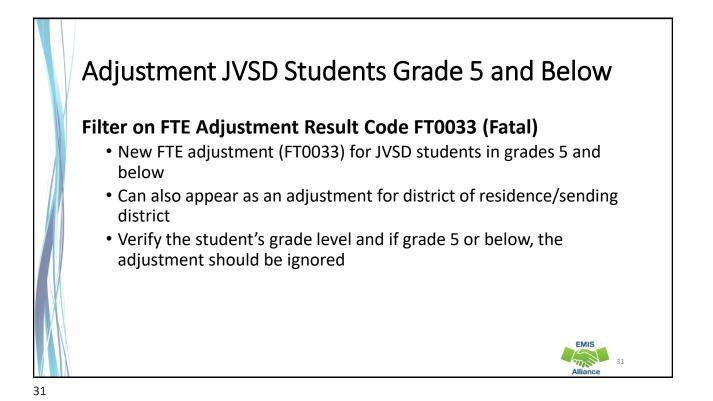


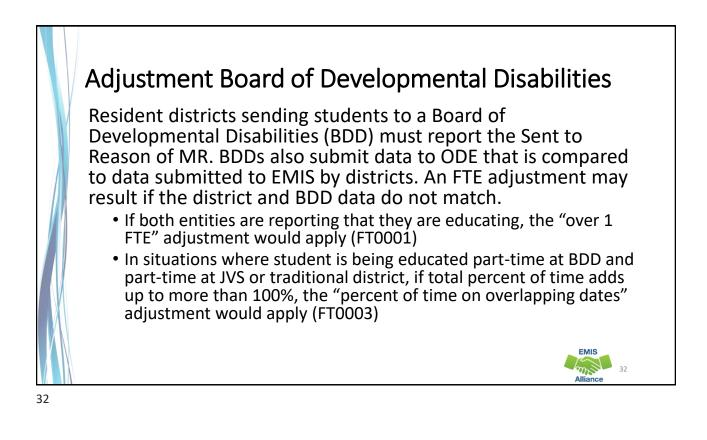










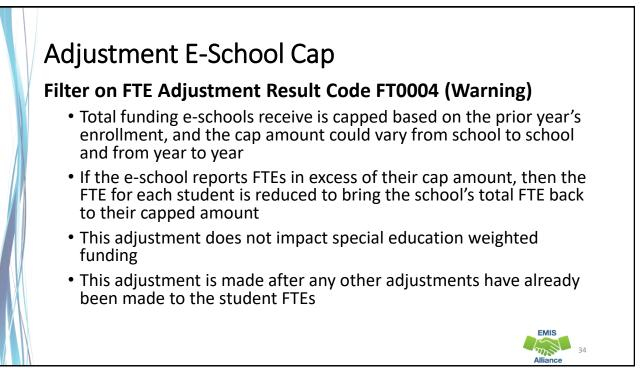


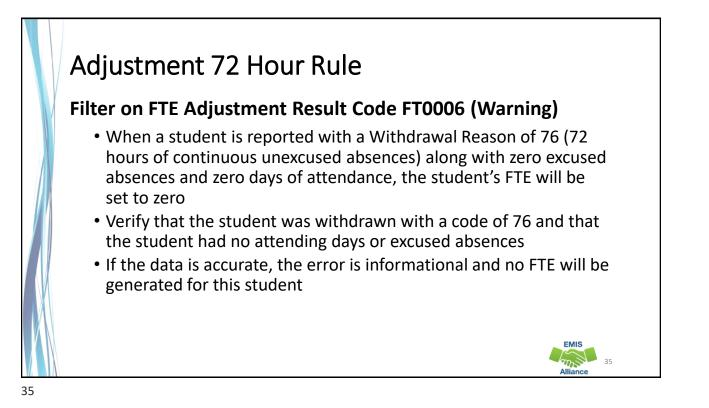
FTE Adjustments Community School Students

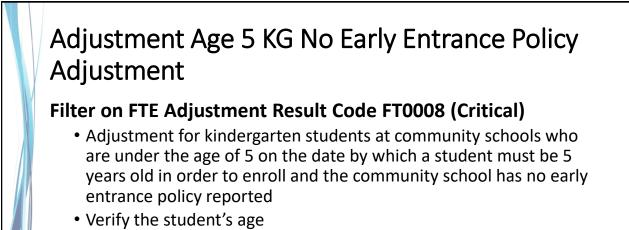
While the previous adjustments could occur with any student, the following adjustments only occur with community school students

- Community school student adjustments will appear on both the community school FTE Report and the district of residence FTE Report
- Some of these students will appear with no name on the FTE Reports for the district of residence when they are not reporting the student to EMIS







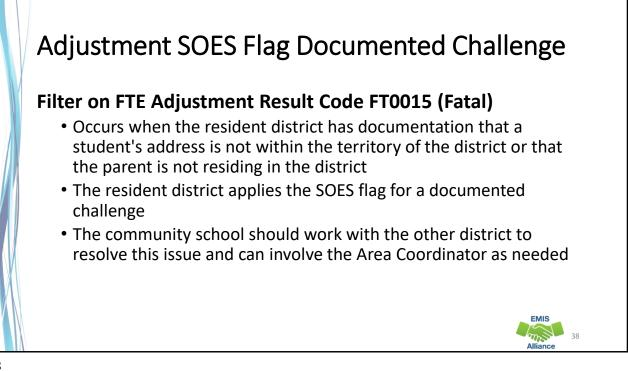


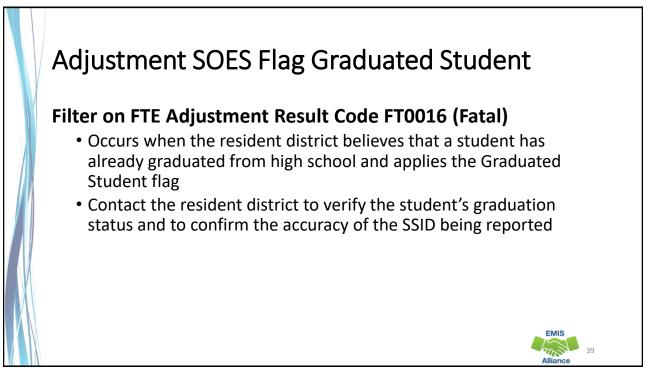
- Check the Organization General Information (DN) Record
 - C_STUEEPOL Student early entrance policy flag (Yes or No)
 - STUKGBRDAY Date student is required to be 5 years old to be admitted into kindergarten (August 1 or September 30)

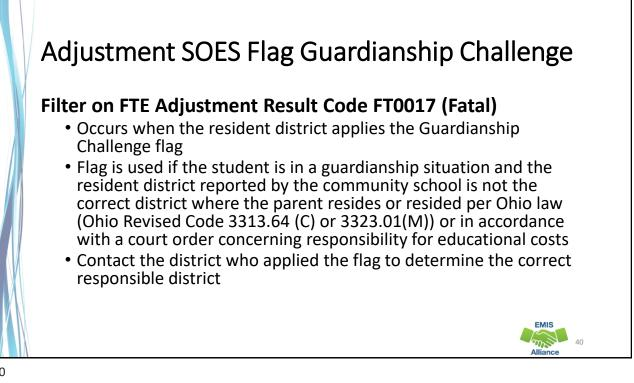
Adjustment ODE Override Reduction FTE Review Percent or Amount Reduction

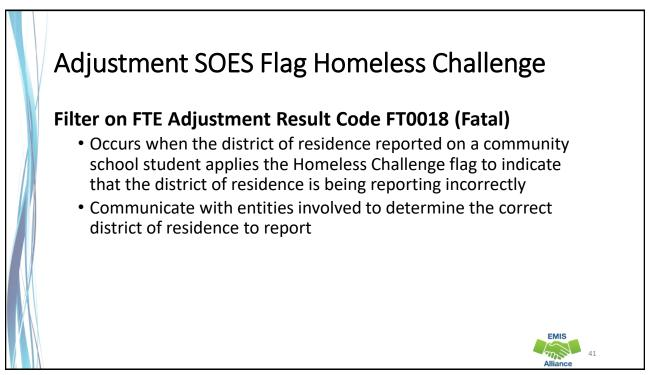
Filter on FTE Adjustment Result Codes FT0011 and FT0012 (Informational)

- Adjustment applied to individual students after a community school FTE review by an Area Coordinator
- Primarily for ODE purposes regarding how the adjustment was applied; a percentage of the school's FTE across all students, or a reduction for an individual student

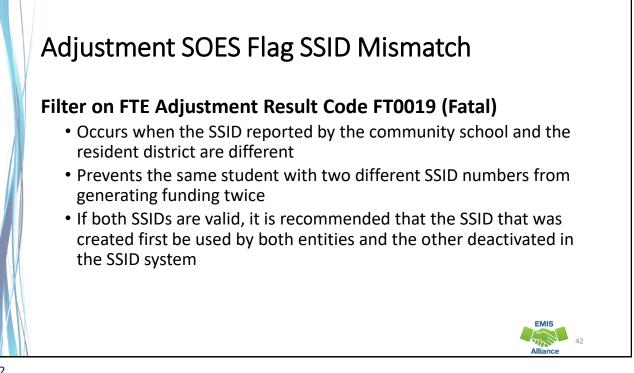


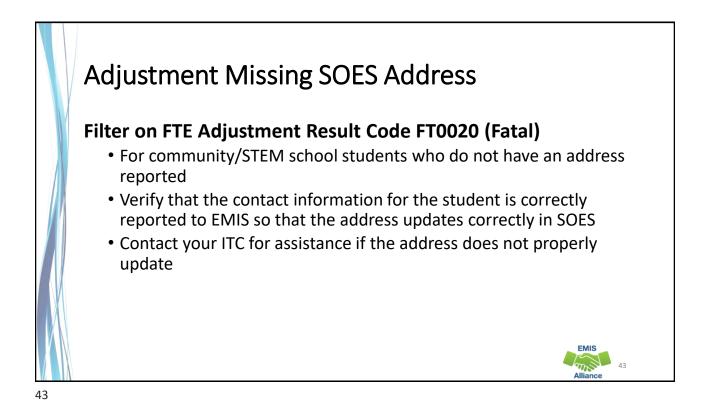


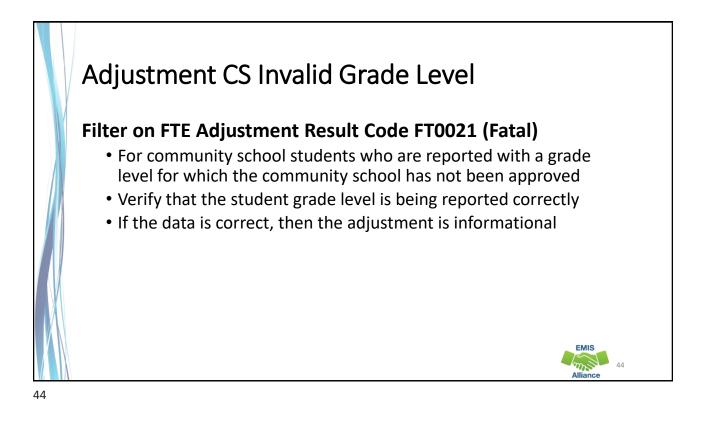


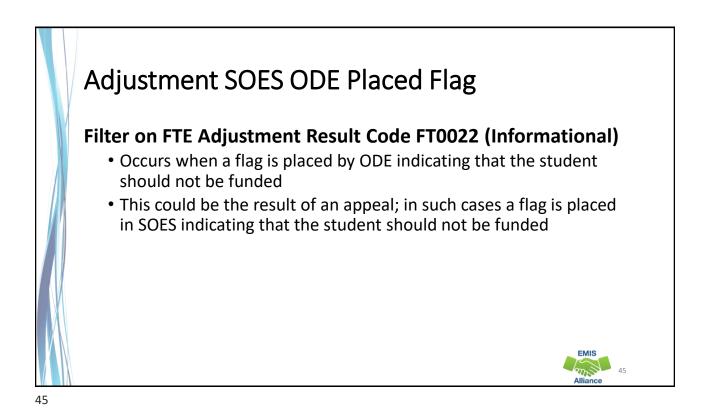


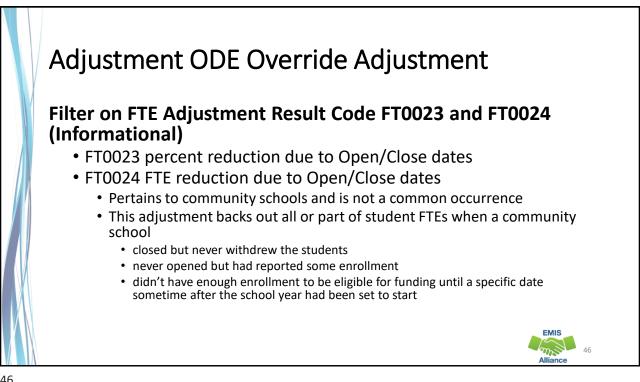












Future FTE Adjustment

The 30 Day Adjustment is for situations where a student is not reported to EMIS through the Student Cross Reference Collection within 30 days of enrollment or withdrawal

• The district will only be funded for the 30 day window and will not be funded for any days beyond the 30 days when the enrollment or withdrawal is not reported

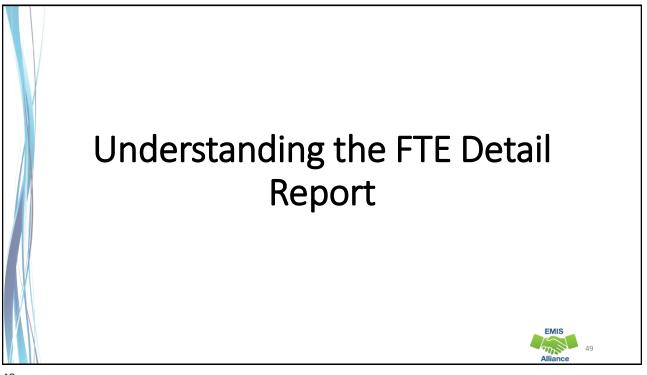
Quick Check

The FTE Adjustment Report contains codes that indicate an adjustment to a student's FTE. Some codes indicate situations that could be corrected which can result in an increased FTE. Some situations cannot be corrected.

- Are any adjustments correctable?
- Some adjustments can occur based on another reporting entity's data.
 Do you need to contact another LEA?
- FTE Adjustment Reports should be checked regularly and frequently even when your data hasn't changed



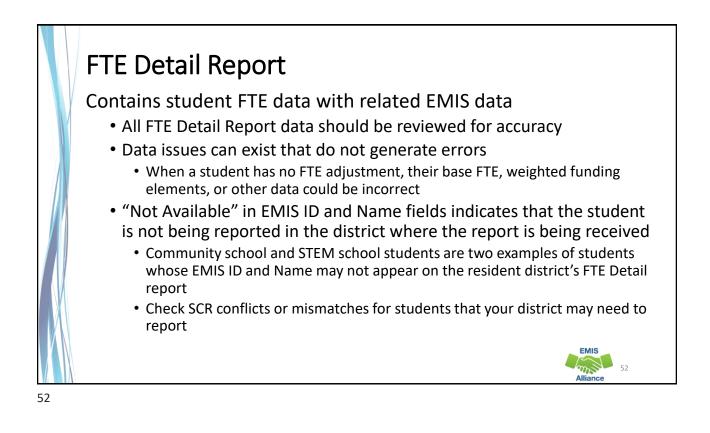
EMIS

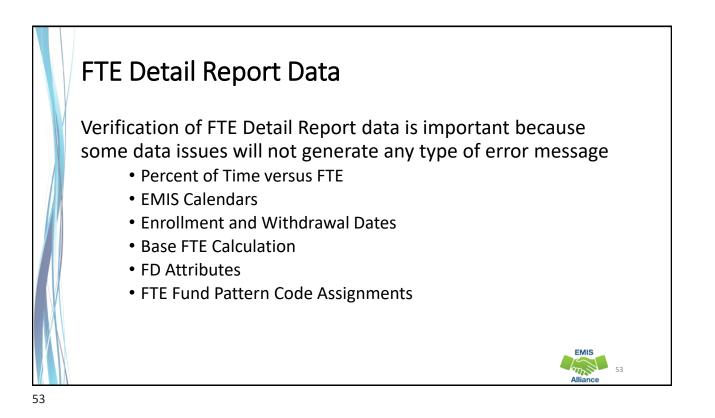


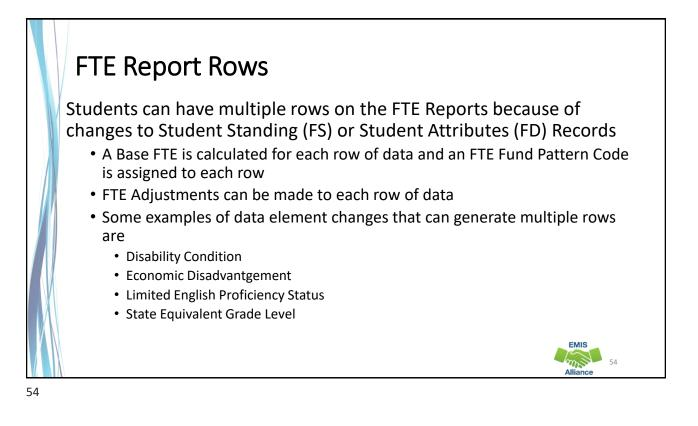
Open the FTE Detail Report Compressed size Password p... Size Name Туре Ratio 🚺 (FTED-001) FTE Detail143610-2019... Microsoft Excel Comma S... 15 KB No 122 KB 89% (FTED-003) FTE Adjustment143610... Microsoft Excel Comma S... 1 KB No 3 KB 72% (FTES-001) FTE Total by F143610-2... Microsoft Excel Comma S... 1 KB No 1 KB 11% (FTES-002) FTE Total by S143610-2... Microsoft Excel Comma S... 11 KB No 36 KB 72% (FTES-003) FTE Total by S143610-2... Microsoft Excel Comma S... 11 KB No 34 KB 70% (FTES-004) FTE Summary of143610... Microsoft Excel Comma S... 1 KB No 1 KB 47% (FTES-005) FTE Daily Summ143610... Microsoft Excel Comma S... 4 KB 84% 1 KB No (FTES-007) FTE Daily Summ143610... Microsoft Excel Comma S... 2 KB No 14 KB 93% EMIS

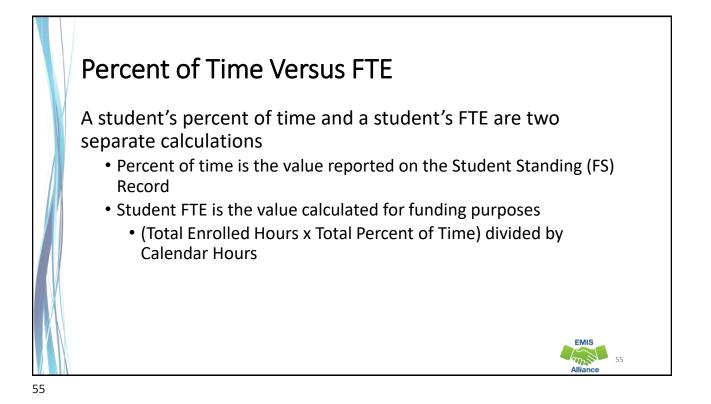
Prepare the FTE Detail Report

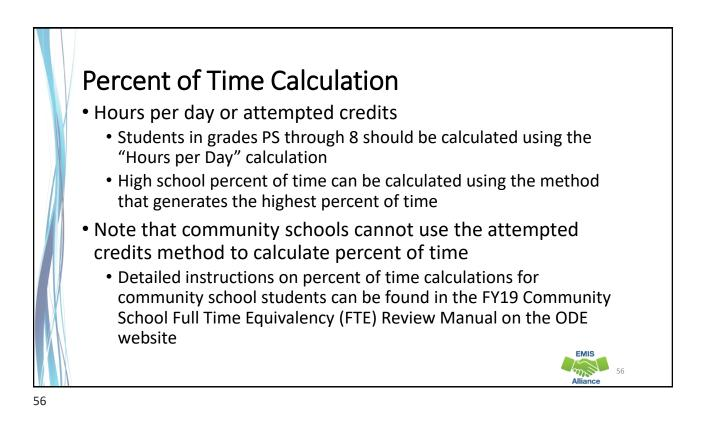
- Select Header Row and Wrap Text
- Freeze Top Row
- Justify column width
- Apply Filters

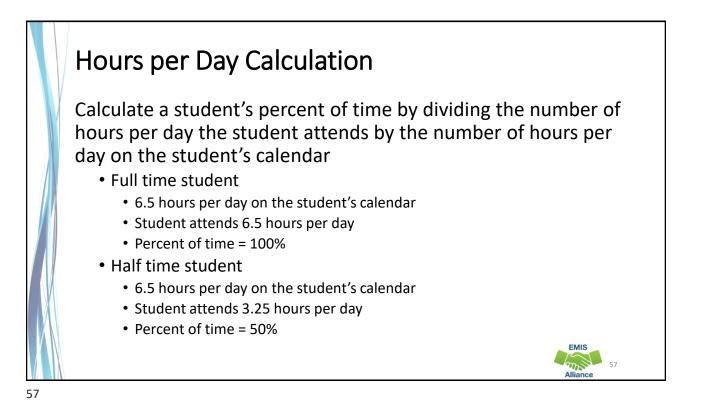


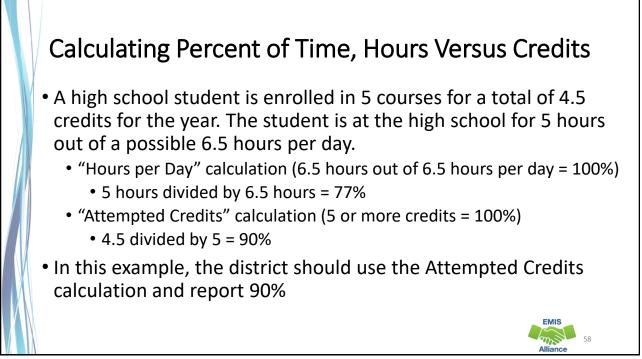


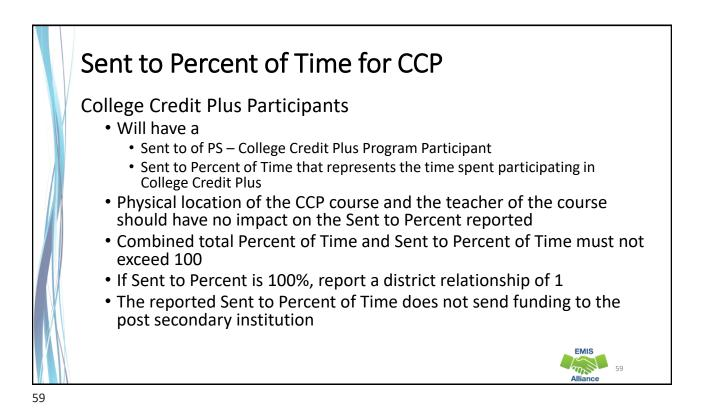


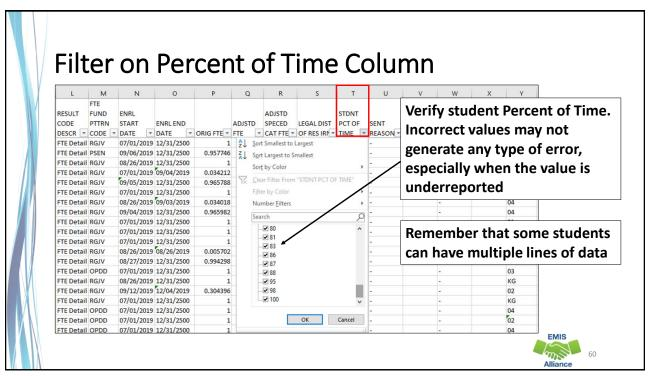










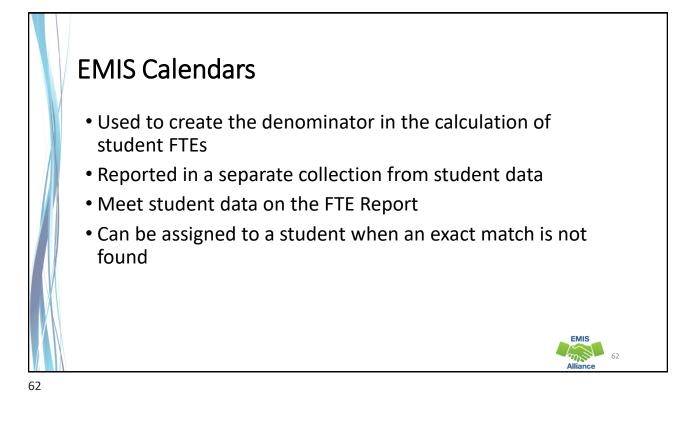


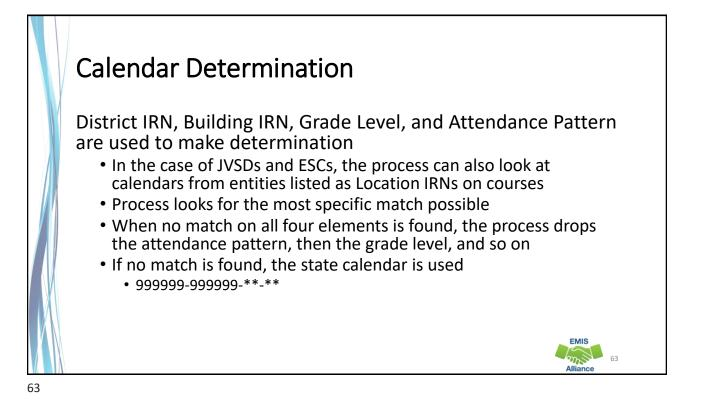


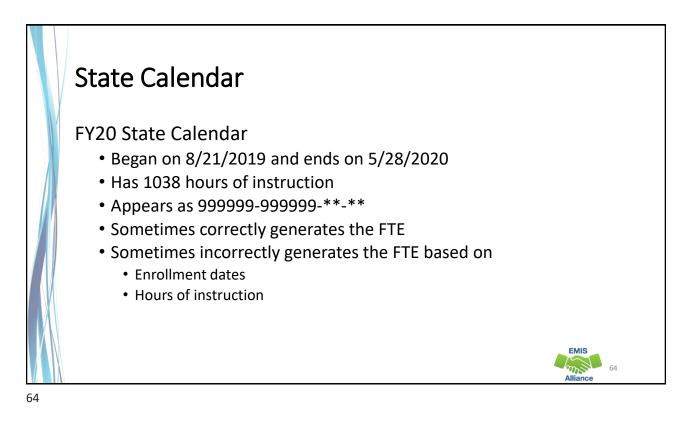
Student Percent of Time is used to calculate student FTEs for funding. There are adjustments and errors for students reported in excess of 100% however, there are no errors when a student is reported with less than a full Percent of Time.

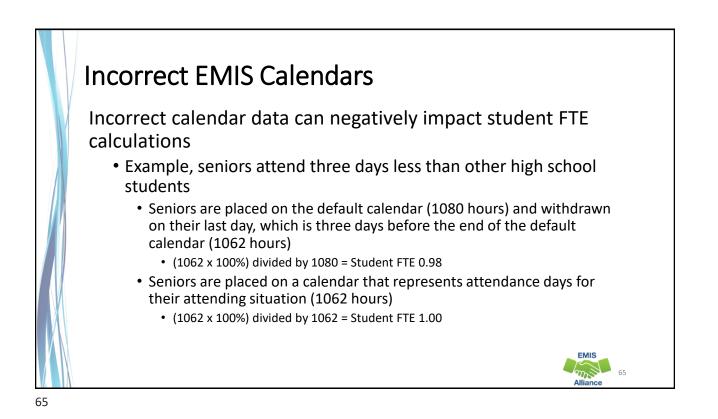
- Are all student Percent of Time calculations accurate?
- Are all Sent To Percent of Time calculations accurate?
- Are students with changes to Percent of Time reported correctly on multiple Student Standing (FS) Records?











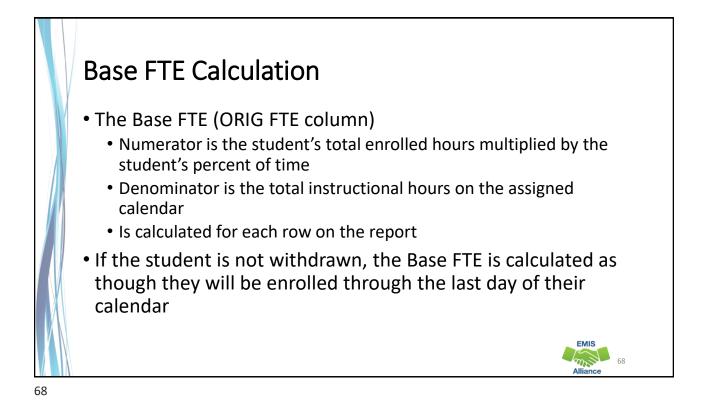
V	w	×	(v	Z	AA	AB	AC	AD	
· ·	~~	^		2	~~	~~	AC	AU	
						CAL		Total	
ECON					CAL	ATTENDA		Enroll	
DISADV	LEP	FTE INCL	CAL DIST	CAL BLDG	GRADE	NCE		For This	Тс
FLAG 🖵	COD-	CODE 🕞	IRN 🖃	IRN -	LEVEL				
N	N	FULL	999999	999999	**	Look for	instances o	of unexp	ected
N	N	FULL	999999	999999	**	IRNs or 9	00000		
Y	N	FULL	133333	133333	**				
Y	N	FULL	133333	133333	**	**	E-School	50.9	
N	N	FULL	000444	000444	**	Students	can have	multinle	lines of da
N	N	FULL	149888	149888	11			-	
N	N	FULL	149888	149888	10	due to ca	alendar ass	ignment	changes
Y	N	FULL	051555	014444	12	SR	Regular	568	
Y	N	FULL	999999	999999	**	**	Regular	7.68	
N	N	FULL	999999	999999	**	**	SCHLRSHP	1092	
N	N	FULL	999999	999999	**	**	SCHLRSHP	1092	
Y	N	PART	051555	014444	11	JR	Regular	1136	
N	N	PART	040404	042222	09	**	Regular	142.48	1

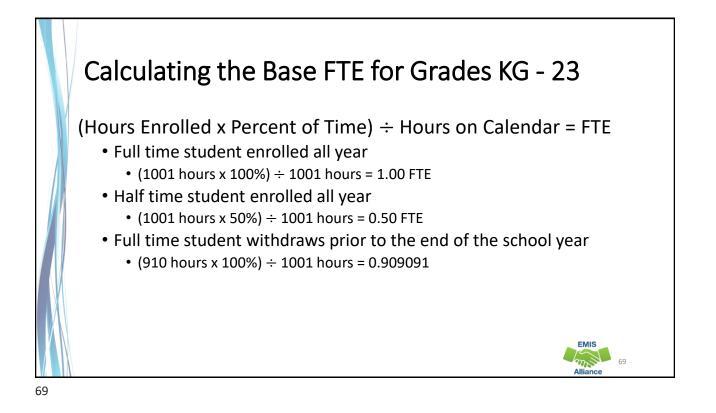
Quick Check

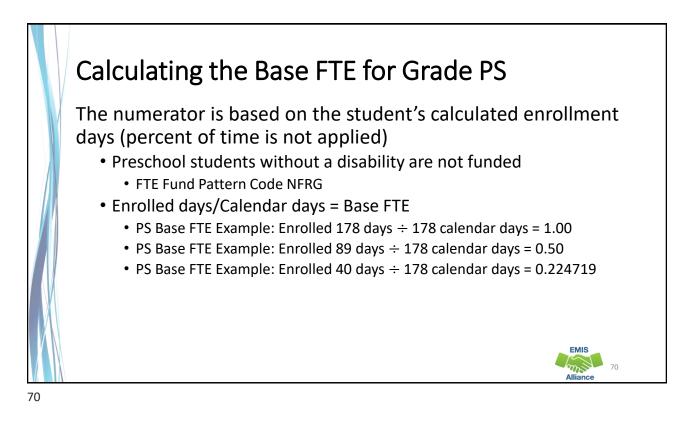
Calendar data is used as the denominator of the student FTE calculation. Incorrect calendar data can prevent students from being fully funded.

- Are all students being reported on correct calendars?
- Are all calendars being reported in the Calendar Collection?
- Are calendars being reported to EMIS and determined correctly on the FTE Report?

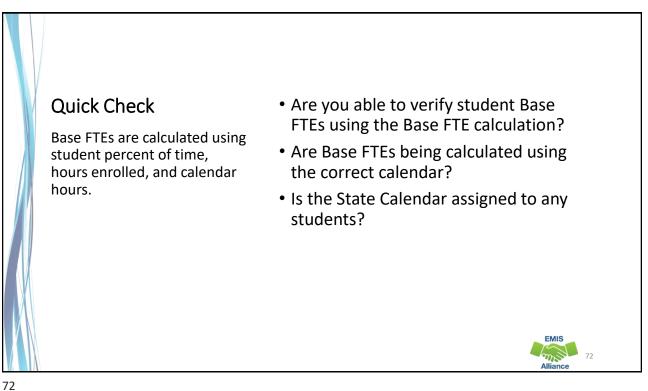
EMIS

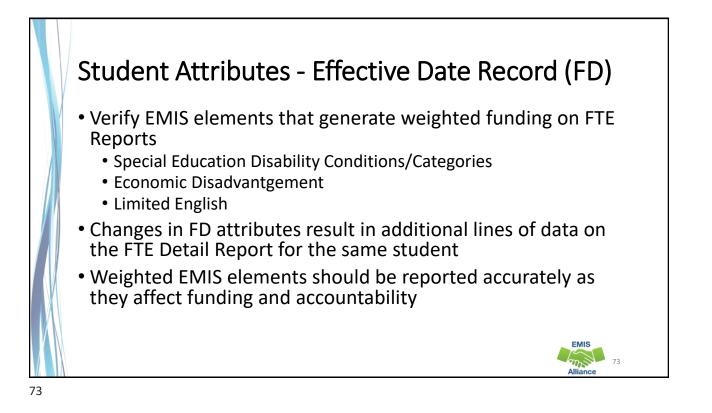


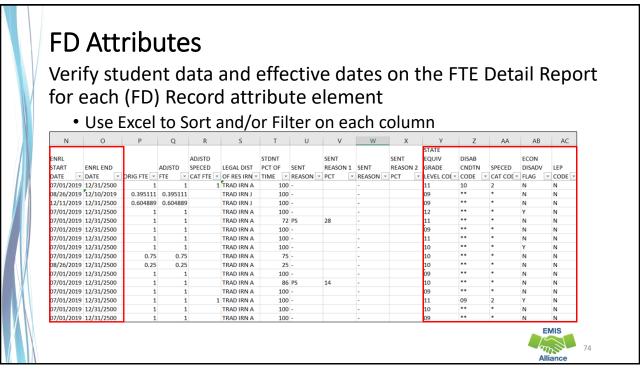




Look for Ba	ise F	TF	s that	are	اودد	tha	n 1		า						
LOOK IOI DU	150 1		5 that	urc	1035	unc		L.U(5						
 Add Bas 		Ect	togoth	or for	ctu	dont	C 14	i+h	mult	tinl	o lin				
* Auu bas	SE LI	LS	logeling		Stu	ueni	.5 VV	TUT	mun	upi	em	162			
مالمم + ام	гтг	c		Dom	+	гтг	Та		C+	مامد	- .				
 Use the 	FIE	Sui	nmary	кер	ort –		10	lar	υγ δι	uue	ent	los	ee u	ne	
Summo	d Or	iain													
Summe	u Or	igin	Idific												
[
G H I	J	к	L M	N	0	p	Q	R	S	т	U	V	w	×	Y
G H I	J	К	FTE		0	p	Q		S		U		w		STATE
G H I	J	K	RESULT FUND	ENRL		р		ADJSTD		STDNT		SENT		SENT	STATE EQUIV
	J LEVEL 2 REC • TYPE COE •	-	FTE	ENRL START	ENRLEND	P ORIG FTE -	ADJSTD		LEGAL DIST	STDNT PCT OF	U SENT REASON	SENT REASON :		SENT REASON 2	STATE EQUIV
		-	RESULT FUND CODE PTTRN	ENRL START DATE - 08/26/2019	ENRLEND DATE • 12/31/2500		ADJSTD	ADJSTD SPECED	LEGAL DIST	STDNT PCT OF	SENT	SENT REASON :	SENT	SENT REASON 2	STATE EQUIV GRADE
First Nar V Middle Nar LEA IRN First Name Middle Name TRAD IRN A First Name Middle Name TRAD IRN A	 TYPE COE + FTED-001 FTED-001 	CODE 570000 FT0000	FTE FTE FUND CODE PTTRN DESCR V CODE FTE Detail RGJV	ENRL START DATE - 08/26/2019 07/01/2019	ENRL END DATE 12/31/2500 12/31/2500	ORIG FTE - 1 1	ADJSTD FTE 💌 1	ADJSTD SPECED	LEGAL DIST OF RES IRF + TRAD IRN A TRAD IRN A	STDNT PCT OF TIME 10 10	SENT REASON 0 -	SENT REASON :	SENT	SENT REASON 2	STATE EQUIV GRADE LEVEL KG 04
First Nari Y Middle Nari Y LEA IRN First Name Middle Name TRAD IRN A First Name Middle Name TRAD IRN A First Name Middle Name TRAD IRN A	 TYPE COE = FTED-001 FTED-001 FTED-001 	CODE 570000 FT0000 FT0000	FTE Detail RGJV	ENRL START DATE • 08/26/2019 07/01/2019 07/01/2019	ENRL END DATE • 12/31/2500 12/31/2500 09/12/2019	ORIG FTE - 1 0.073706	ADJSTD TE 1 1 0.073706	ADJSTD SPECED	LEGAL DIST OF RES IRN - TRAD IRN A TRAD IRN A TRAD IRN A	STDNT PCT OF TIME 10 10 10 10	SENT REASON 0 - 0 - 0 -	SENT REASON :	SENT	SENT REASON 2	STATE EQUIV GRADE LEVEL KG 04 01
First Nari V Middle Nari V LEA IRN First Name Middle Name TRAD IRN A First Name Middle Name TRAD IRN A First Name Middle Name TRAD IRN A	 TYPE COE FTED-001 FTED-001 FTED-001 FTED-001 	CODE FT0000 FT0000 FT0000 FT0000	FTE Detail RGJV FTE Detail RGJV FTE Detail RGJV	ENRL START DATE • 08/26/2019 07/01/2019 07/01/2019 01/06/2020	ENRL END DATE • 12/31/2500 12/31/2500 09/12/2019 12/31/2500	ORIG FTE * 1 0.073706 0.549958	ADJSTD TE 1 1 0.073706 0.549958	ADJSTD SPECED	LEGAL DIST OF RES IRN TRAD IRN A TRAD IRN A TRAD IRN A TRAD IRN H	STDNT PCT OF TIME 10 10 10 10 10	SENT REASON 0 - 0 - 0 - 0 -	SENT REASON :	SENT REASON * - -	SENT REASON 2	STATE EQUIV GRADE LEVEL KG 04 01 01
First Nari Y Middle Nari Y LEA IRN First Name Middle Name TRAD IRN A First Name Middle Name TRAD IRN A First Name Middle Name TRAD IRN A First Name Middle Name TRAD IRN A	 TYPE COE = FTED-001 FTED-001 FTED-001 FTED-001 FTED-001 	CODE FT0000 FT0000 FT0000 FT0000 FT0000	FTE Petail RGJV FTE Detail RGJV FTE Detail RGJV FTE Detail RGJV FTE Detail RGJV FTE Detail RGJV	ENRL START DATE - 08/26/2019 07/01/2019 07/01/2019 01/06/2020 09/13/2019	ENRL END DATE 12/31/2500 12/31/2500 09/12/2019 12/31/2500 01/05/2020	ORIG FTE - 1 0.073706	ADJSTD TE 1 1 0.073706 0.549958	ADJSTD SPECED	LEGAL DIST OF RES IRN - TRAD IRN A TRAD IRN A TRAD IRN A TRAD IRN A	STDNT PCT OF TIME 10 100 100 100 100	SENT REASON 0 - 0 - 0 - 0 - 0 - 0 - 0 -	SENT REASON :	SENT	SENT REASON 2	STATE EQUIV GRADE LEVEL KG 04 01 01 01
First Nan Viddle Nan LEA IRN First Name Middle Name TRAD IRN A First Name Middle Name TRAD IRN A	 TYPE COE FTED-001 FTED-001 FTED-001 FTED-001 FTED-001 FTED-001 FTED-001 	CODE FT0000 FT0000 FT0000 FT0000 FT0000 FT0000 FT0000	FTE Detail RGJV FTE Detail RGJV FTE Detail RGJV FTE Detail RGJV FTE Detail RGJV FTE Detail RGJV FTE Detail RGJV	ENRL START DATE V 08/26/2019 07/01/2019 01/06/2020 09/13/2019 07/01/2019	ENRL END DATE • 12/31/2500 12/31/2500 09/12/2019 12/31/2500 12/31/2500	ORIG FTE * 1 0.073706 0.549958	ADJSTD TE 1 0.073706 0.549958 0.376336 1	ADJSTD SPECED	LEGAL DIST OF RES IRN ~ TRAD IRN A TRAD IRN A TRAD IRN A TRAD IRN A TRAD IRN A	STDNT PCT OF TIME 10 100 100 100 100 100 100	SENT REASON - 0 - 0 - 0 - 0 - 0 - 0 - 0 - 0 -	SENT REASON :	SENT REASON * - -	SENT REASON 2	STATE EQUIV GRADE LEVEL KG 04 01 01 01 01 02
First Nari Y Middle Nari Y LEA IRN First Name Middle Name TRAD IRN A First Name Middle Name TRAD IRN A	 TYPE COE FTED-001 FTED-001 FTED-001 FTED-001 FTED-001 FTED-001 FTED-001 FTED-001 	CODE 7 FT0000 FT0000 FT0000 FT0000 FT0000 FT0000 FT0000	RESULT FUND CODE PTTRW DESCR V CODE FTE Detail RGJV FTE Detail RGJV	ENRL START • DATE • 08/26/2019 07/01/2019 01/06/2019 09/13/2019 07/01/2019 07/01/2019	ENRL END DATE * 12/31/2500 12/31/2500 09/12/2019 12/31/2500 12/31/2500 12/31/2500	ORIG FTE * 1 0.073706 0.549958	ADJSTD TE 1 1 0.073706 0.549958	ADJSTD SPECED	LEGAL DIST OF RES IRN ~ TRAD IRN A TRAD IRN A TRAD IRN A TRAD IRN A TRAD IRN A TRAD IRN A	STDNT PCT OF TIME 3 100 100 100 100 100 100 100 100	SENT REASON - 0 - 0 - 0 - 0 - 0 - 0 - 0 - 0 - 0 -	SENT REASON :	SENT REASON * - -	SENT REASON 2	STATE EQUIV GRADE LEVEL KG 04 01 01 01 02 03
First Nan Y Middle Nan Y LEA IRN First Name Middle Name TRAD IRN A First Name Middle Name TRAD IRN I First Name Middle Name TRAD IRN I	 TYPE COL FTED-001 	CODE 7 FT0000 FT0000 FT0000 FT0000 FT0000 FT0000 FT0000 FT0000 FT0000	FTE Detail GJV FTE Detail GJV FTE Detail RGJV FTE Detail RGJV FTE Detail RGJV FTE Detail RGJV FTE Detail GJV FTE Detail GJV FTE Detail GJV FTE Detail GJV FTE Detail GJV	ENRL START 08/26/2019 07/01/2019 07/01/2019 01/06/2020 09/13/2019 07/01/2019 07/01/2019 06/01/2019	ENRL END DATE * 12/31/2500 12/31/2500 09/12/2019 12/31/2500 12/31/2500 12/31/2500	ORIG FTE * 1 0.073706 0.549958	ADJSTD TE 1 0.073706 0.549958 0.376336 1	ADJSTD SPECED CAT FTE	LEGAL DIST OF RES IRN - TRAD IRN A TRAD IRN A TRAD IRN A TRAD IRN A TRAD IRN A TRAD IRN A TRAD IRN A	STDNT PCT OF TIME - 100 100 100 100 100 100 100 100 100 10	SENT REASON 0 - 0 - 0 - 0 - 0 - 0 - 0 - 0 - 0 - 0 -	SENT REASON :	SENT REASON * - -	SENT REASON 2	STATE EQUIV GRADE LEVEL KG 04 01 01 01 01 02
First Nari Y Middle Nari Y LEA IRN First Name Middle Name TRAD IRN A First Name Middle Name TRAD IRN A	 TYPE COE FTED-001 FTED-001 FTED-001 FTED-001 FTED-001 FTED-001 FTED-001 FTED-001 	CODE 7 FT0000 FT0000 FT0000 FT0000 FT0000 FT0000 FT0000	RESULT FUND CODE PTTRW DESCR V CODE FTE Detail RGJV FTE Detail RGJV	ENRL START • DATE • 08/26/2019 07/01/2019 01/06/2019 09/13/2019 07/01/2019 07/01/2019	ENRL END DATE • 12/31/2500 09/12/2019 12/31/2500 01/05/2020 12/31/2500 12/31/2500 12/31/2500	ORIG FTE * 1 0.073706 0.549958	ADJSTD TE • 1 0.073706 0.549958 0.376336 1 1 1	ADJSTD SPECED CAT FTE -	LEGAL DIST OF RES IRN ~ TRAD IRN A TRAD IRN A TRAD IRN A TRAD IRN A TRAD IRN A TRAD IRN A	STDNT PCT OF TIME 3 100 100 100 100 100 100 100 100	SENT REASON 0 0 - 0 - 0 - 0 - 0 - 0 - 0 - 0 - 0 - 0	SENT REASON :	SENT REASON * - -	SENT REASON 2	STATE EQUIV GRADE CLEVEL KG 04 01 01 01 01 02 03 KG
First Nari V Middle Nari LEA IRN First Name Middle Name TRAD IRN A First Name Middle Name TRAD IRN 1 First Name Middle Name TRAD IRN 1	 TYPE COE FTED-001 	CODE 5 FT0000 FT0000 FT0000 FT0000 FT0000 FT0000 FT0000 FT0000 FT0000	FE Detail RGJV FTE Detail RGJV FTE Detail RGJV FTE Detail RGJV FTE Detail RGJV FTE Detail OPDD FTE Detail OPDD FTE Detail OPDD FTE Detail OPDD FTE Detail RGJV	ENRL START DATE 07/01/2019 07/01/2019 01/06/2020 09/13/2019 07/01/2019 07/01/2019 07/01/2019 07/01/2019	ENRL END DATE • 12/31/2500 09/12/2019 12/31/2500 12/31/2500 12/31/2500 12/31/2500 12/31/2500 12/31/2500	ORIG FTE - 1 1 0.073706 0.549958 0.376336 1 1 1 1 1 1	ADJSTD TE • 1 0.073706 0.549958 0.376336 1 1 1	ADJSTD SPECED CAT FTE -	LEGAL DIST OF RES IRN ~ TRAD IRN A TRAD IRN A TRAD IRN A TRAD IRN A TRAD IRN A TRAD IRN A TRAD IRN A	STDNT PCT OF TIME 10 100 100 100 100 100 100 100 100 100	SENT REASON - 0	SENT REASON :	SENT REASON * - -	SENT REASON 2	STATE EQUIV GRADE CLEVEL KG 04 01 01 01 01 02 03 KG 04
First Nari Y Middle Nari Y LEA IRN First Name Middle Name TRAD IRN A First Name Middle Name TRAD IRN I First Name Middle Name TRAD IRN A First Name Middle Name TRAD IRN A First Name Middle Name TRAD IRN A	 TYPE COL FTED-001 	CODE 5 FT0000 FT0000 FT0000 FT0000 FT0000 FT0000 FT0000 FT0000 FT0000 FT0000	FTE RESULT FUND CODE PTTRN CODE PTTRN FTE Detail RGIV FTE Detail RGIV FTE Detail RGIV FTE Detail RGIV FTE Detail OPDD FTE Detail OPDD FTE Detail RGIV FTE Detail RGIV FTE Detail RGIV	ENRL START 08/26/2019 07/01/2019 07/01/2019 07/01/2019 07/01/2019 07/01/2019 07/01/2019 07/01/2019 07/01/2019	ENRL END DATE 7 12/31/2500 12/31/2500 12/31/2500 12/31/2500 12/31/2500 12/31/2500 12/31/2500 12/31/2500 12/31/2500 09/09/2019	ORIG FTE - 1 1 0.073706 0.549958 0.376336 1 1 1 1 0.051318	ADJSTD FTE V 1 0.073706 0.549958 0.376336 1 1 1 1 1 1	ADJSTD SPECED CAT FTE -	LEGAL DIST OF RES IRM - TRAD IRN A TRAD IRN A	STDNT PCT OF TIME 10 100 100 100 100 100 100 100 100 100	SENT REASON - 0	SENT REASON :	SENT REASON * - - - - - - - - - - - - - - - - - - -	SENT REASON 2	STATE EQUIV GRADE GRADE CUIV CGRADE KG 04 01 01 01 02 03 KG 04 02







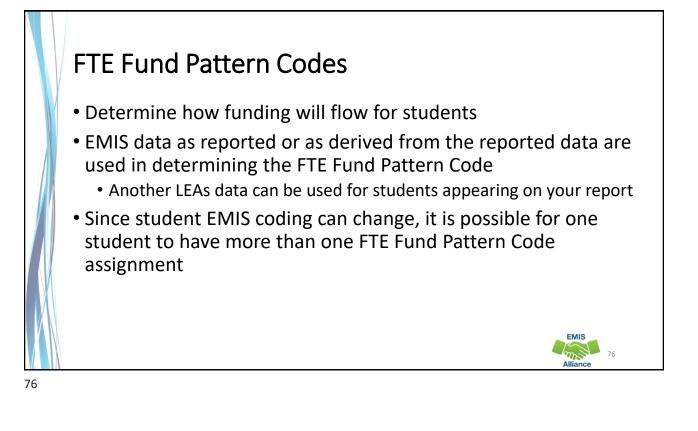
Quick Check

FD Attributes can generate weighted funding. Students who are identified as special education, economically disadvantaged, and/or limited English should be coded and dated accurately.

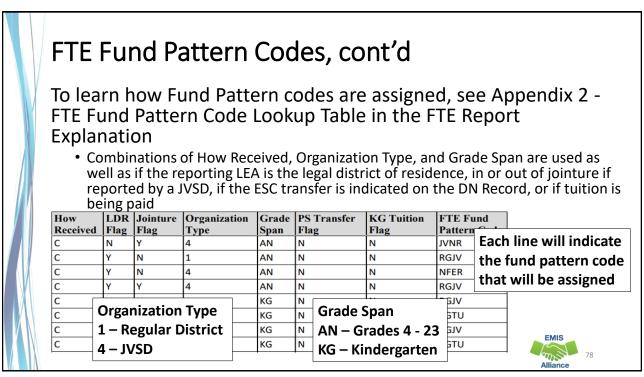
- Are all special education students coded with a correct disability condition using the correct dates?
- Are all economically disadvantaged students reported with a correct disadvantgement code using the correct dates?
- Are all Limited English Students reported with appropriate LEP codes using the correct dates?

EMIS

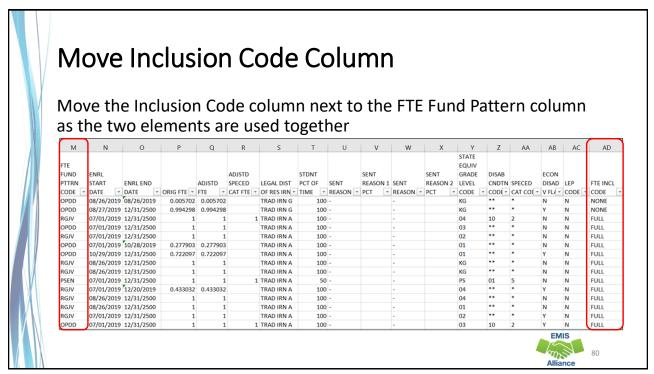


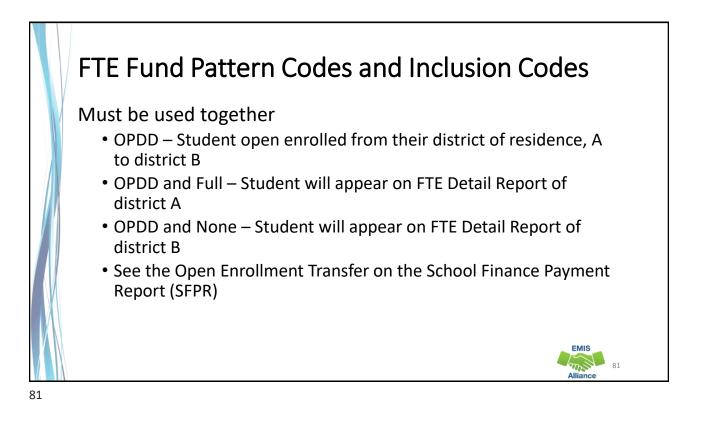



There	are currently 34 F	und Pattern Code	S
FTE Fund Pattern Code	FTE Fund Pattern Code Descrip- tion	Detailed FTE Fund Pattern Code D	escription
ATSM	Autism Scholarship Program partici- pant	Students enrolled in the Autism Schol	
CLEV	Cleveland Scholarship Program par- ticipant	Students enrolled in the Cleveland Sch	This is a small section of FTE Fund Patterns from
COMM	Community School Student	Most Students reported by a communi	FTE Report Explanation
CTCR	Contract Career Tech - Community School to Resident District	Community school students that are re trict to take a vocational program at the	turning to the resident dis-
CTVC	Contract Career Tech - JVSD and District to District	Contract Career Tech students. This in students going to a JVSD, district to d and district to JVSD contract vocation	listrict contract vocational,
СТОР	Contract Career Tech – District via Open Enrolled District	Resident of District A who open enrol District C or to a JVSD for Contract C	

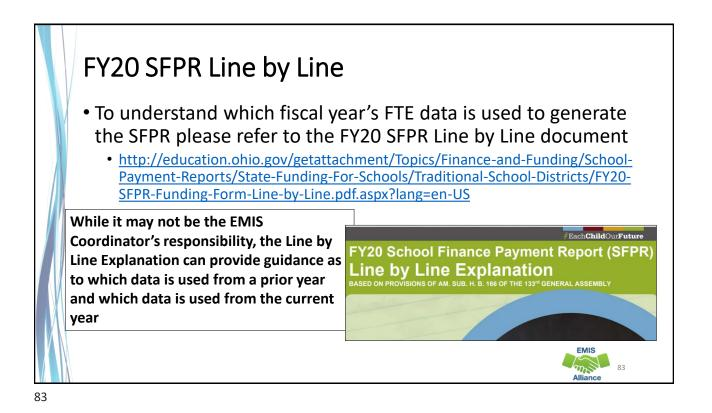


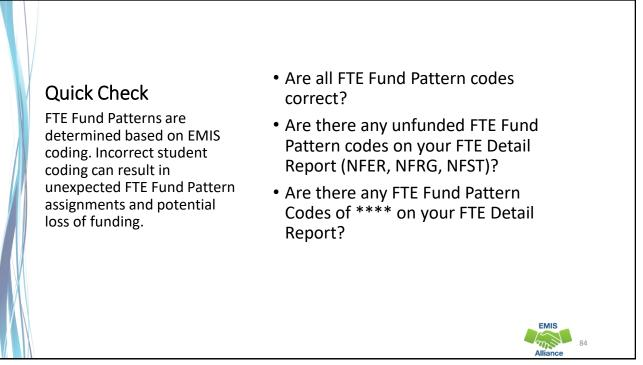
Inclusion Codes Indicate the portion of the student's FTE that is included for that district FULL – The full FTE is included in the ADM of the district receiving the report PART – A portion of the FTE is included in the ADM of the district receiving the report NONE – None of the FTE is included in the ADM of the district receiving the report

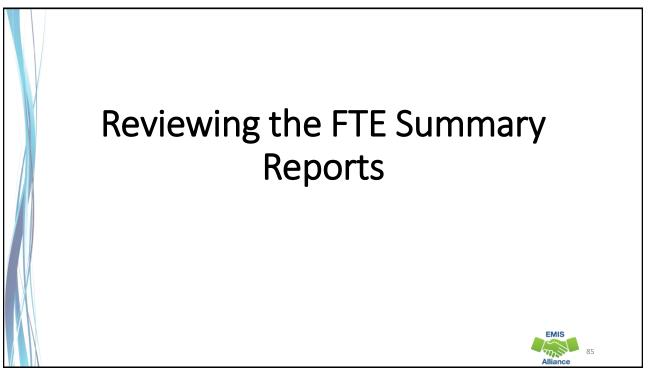












Open the FTE Summary Reports

Each LEA will have four FTE Summary Reports

(FTED-001) FTE Detail046623-2020S2TRDv1-4-All2020-02-10.csv

(FTED-003) FTE Adjustment046623-2020S2TRDv1-4-All2020-02-10.csv

(FTES-001) FTE Total by F046623-2020S2TRDv1-4-All2020-02-10.csv

(FTES-002) FTE Total by S046623-2020S2TRDv1-4-All2020-02-10.csv

(FTES-003) FTE Total by S046623-2020S2TRDv1-4-All2020-02-10.csv

(FTES-007) FTE Daily Summ046623-2020S2TRDv1-4-All2020-02-10.csv

Name

Type

Microsoft Excel Comma Separated Values File (FTES-004) FTE Summary of046623-2020S2TRDv1-4-All2020-02-10.csv Microsoft Excel Comma Separated Values File FTES-005) FTE Daily Summ046623-2020S2TRDv1-4-All2020-02-10.csv Microsoft Excel Comma Separated Values File (FTES-006) FTE Daily Summ046623-2020S2TRDv1-4-All2020-02-10.csv Microsoft Excel Comma Separated Values File Microsoft Excel Comma Separated Values File



FTE Total by Fund Pattern (FTES-001) Summary by fund pattern with summed original and summed adjusted FTEs (not by Inclusion Code) FTE FUND PTTRN CODE Summed ORIG FTE Summed ADJSTD FTE сомм 76.040838 75.735329 JVNR 3.61542 3.606552 OJVD 3.991276 3.991276 OJVR 5.798663 5.798663 OPDD 295.401241 295.402845 OPID 3.294211 3.294211 PBDD 0.631016 0.631016 PSEN 76.321988 76.321988 RGJV 4248.780177 4245.299463 STEM 1 1 EMIS m 87

87

FTE Total by Student and Fund Pattern (FTES-002)

Summary by student and fund pattern with summed original and summed adjusted FTEs

SSID	Emis ID	Last Name	First Name	Bldg IRN	FTE FUND PTTRN CODE	Summed ORIG FTE	Summed ADJSTD FTE
AA1111111	BB1111111	RODGERS	AMY	123456	RGJV	1	1
AA2222222	BB2222222	SMITH	DANE	123456	RGJV	1	1
AA3333333	BB33333333	MAY	EMILIE	123456	RGJV	1	1
AA4444444	BB4444444	GRAFTON	BILLY	123456	RGJV	1	1
AA5555555	BB55555555	LOCATE	ELIJAH	123456	RGJV	0.5	0.5
AA6666666	BB6666666	LLOYD	GABBY	123456	RGJV	1	1

FTE Total by Student (FTES-003) Summary by student with summed original and summed adjusted FTEs (regardless of FTE Fund Pattern Code) SSID Emis ID First Name Bldg IRN Summed ORIG FTE Summed ADJSTD FTE Last Name AA1111111 BB1111111 RODGERS AMY 123456 1 1 AA2222222 BB2222222 SMITH DANE 123456 1 1 AA3333333 BB3333333 MAY EMILIE 123456 1 1 AA444444 BB4444444 GRAFTON BILLY 123456 1 1 AA5555555 BB5555555 LOCATE ELIJAH 123456 0.5 0.5 EMIS m 89 Allianco

89

FTE Summary of Students with Adjustments (FTES-004)

Summary by student with adjustments with summed original and summed adjusted FTEs including the difference

SSID	Emis ID	Last Name	First Name	Bldg IRN	Summed ADJSTD FTE	Summed ORIG FTE	Difference
AA1111111	BB1111111	READY	GAVIN	123456	0.068397	0.07	0.001603
AA2222222	BB2222222	SHUTTER	TYLER	123456	0.136795	0.14	0.003205
AA3333333	BB3333333	WEGNER	JEFFREY	123456	0.480093	0.480094	0.000001
AA444444	BB444444	JEETLY	NATHANAEL	123456	0.067214	0.07	0.002786
AA5555555	BB5555555	SMITH	MAKAYLA	123456	0.395779	0.405726	0.009947

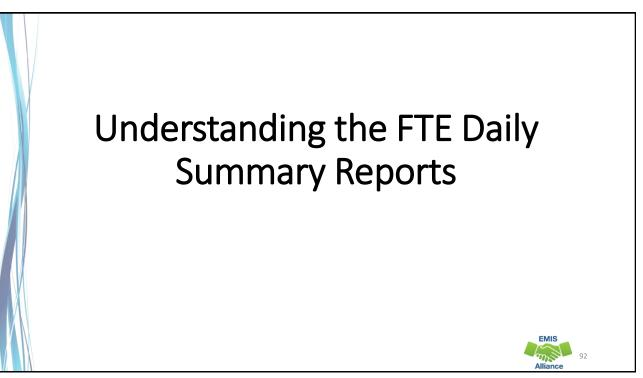


Quick Check

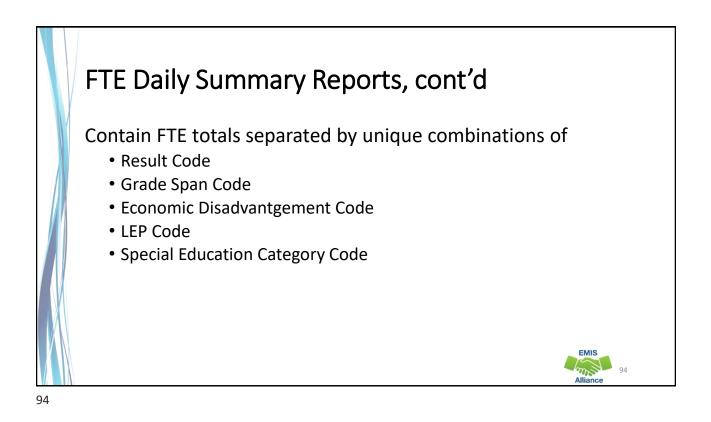
FTE Summary Reports can be used to provide a high level view of student FTE data as well as multiple student level views. The reports can aid in data comparisons based on fund patterns, student totals, and student adjustments.

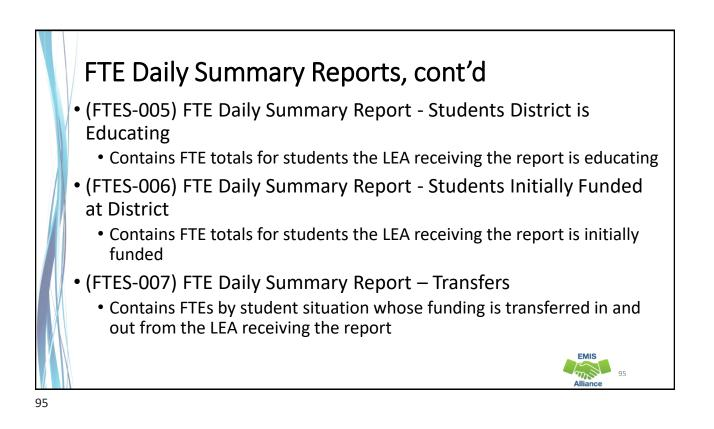
- Are you reviewing the FTE Summary Reports often?
- Have you tried saving the reports to compare to an updated set of reports?
- Are you sharing these reports with others in your district?





FTE Daily Summary Reports Contain student FTEs calculated from EMIS data that was processed at ten specific times Should be reviewed often to identify fluctuations in the amount of FTEs being generated from specific submissions Are separated by educating/funding situations which can be tied back to the FTE Detail Report Contain result codes that are not an indication of an error but rather identify student education/funding situations



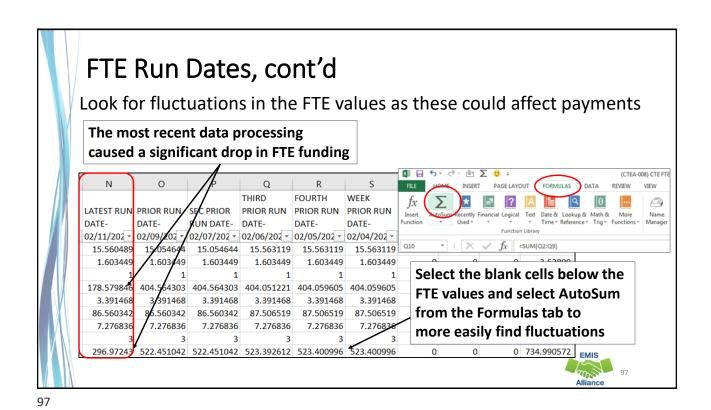


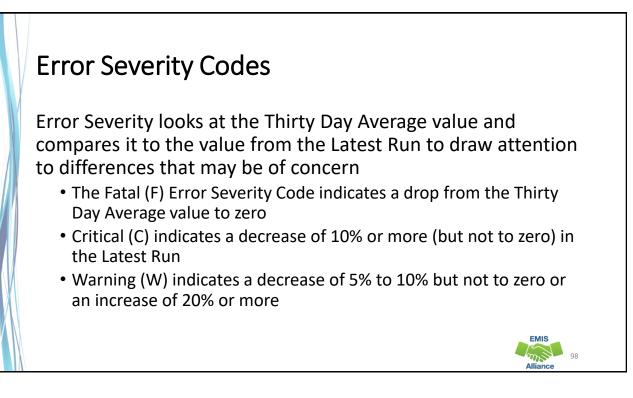
FTE Run Dates

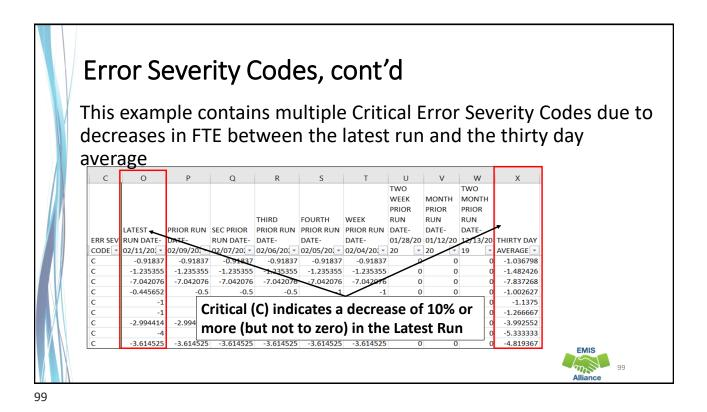
- All three Daily Summary Reports contain the same 10 Run Date columns
- Most recent FTEs are to the left and prior FTEs are to the right

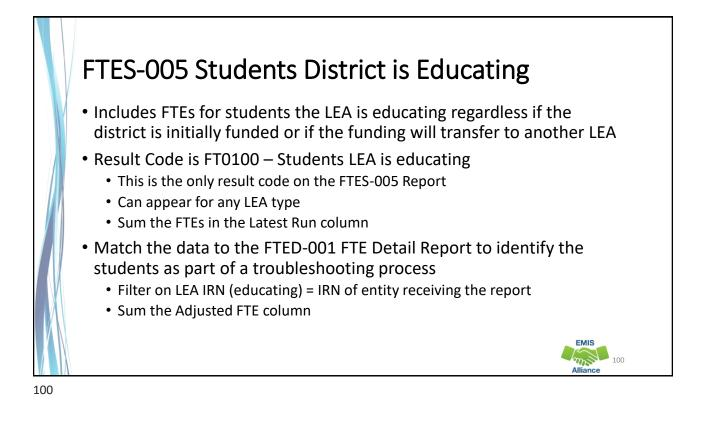
02/11/202 • 02/09/202 • 02/07/202 • 02/06/202 • 02/05/202 • 02/04/202 • DATE- • 01/12/ • DATE- • AVERAGE 15.560489 15.054644 15.563119 15.563119 0 0 0 25.3314 1.603449 1.603449 1.603449 1.603449 1.603449 0 0 0 2.628 1 1 1 1 1 0 0 0 563.370 404.564303 404.564303 404.051221 404.059605 404.059605 0 0 0 563.370		N	0	Р	Q	R	S	Т	U	V	W
DATE- DATE- RUN DATE- DATE- DATE- DATE- DATE- RUN DATE- RUN THIRTY DATE- 02/11/202 • 02/09/202 • 02/07/202 • 02/06/202 • 02/05/202 • 02/04/202 • DATE- 01/12/ • DATE- AVERAGE 15.560489 15.054644 15.054644 15.563119 15.563119 0 0 0 25.3314 1.603449 1.603449 1.603449 1.603449 1.603449 0 0 0 2.628 1 1 1 1 1 0 0 0 563.397 404.564303 404.564303 404.051221 404.059605 404.059605 0 0 0 563.397					THIRD	FOURTH	WEEK	WEEK	PRIOR	MONTH	
02/11/202 • 02/09/202 • 02/07/202 • 02/06/202 • 02/05/202 • 02/04/202 • DATE- • 01/12/ • DATE- • AVERAGE 15.560489 15.054644 15.054644 15.563119 15.563119 0 0 0 25.3314 1.603449 1.603449 1.603449 1.603449 1.603449 0 0 0 2.628 1 1 1 1 1 0 0 0 563.397 404.564303 404.564303 404.051221 404.059605 404.059605 0 0 0 563.397		LATEST RUN	PRIOR RUN	SEC PRIOR	PRIOR RUN	PRIOR RUN	PRIOR RUN	PRIOR	RUN	PRIOR	
15.560489 15.054644 15.054644 15.563119 15.563119 0 0 0 25.3314 1.603449 1.603449 1.603449 1.603449 1.603449 0 0 0 2.628 1 1 1 1 1 0 0 0 563.370 404.564303 404.564303 404.051221 404.059605 404.059605 0 0 0 563.370	Ν	DATE-	DATE-	RUN DATE-	DATE-	DATE-	DATE-	RUN	DATE-	RUN	THIRTY DAY
1.603449 1.603449 1.603449 1.603449 1.603449 0 0 0 2.628 1 1 1 1 1 0 0 0 2.628 404.564303 404.564303 404.051221 404.059605 404.059605 0 0 0 563.3970	1	02/11/202 -	02/09/202 -	02/07/202 -	02/06/202 -	02/05/202 -	02/04/202 -	DATE- 💌	01/12/: -	DATE- 💌	AVERAGE 💌
1 1 1 1 1 0 0 0 404.564303 404.564303 404.051221 404.059605 404.059605 0 0 0 563.3970		15.560489	15.054644	15.054644	15.563119	15.563119	15.563119	0	0	0	25.331485
404.564303 404.564303 404.564303 404.051221 404.059605 404.059605 0 0 0 563.3970		1.603449	1.603449	1.603449	1.603449	1.603449	1.603449	0	0	0	2.62809
		1	1	1	1	1	1	0	0	0	1.4
3.391468 3.391468 3.391468 3.391468 3.391468 3.391468 0 0 0 4.9382		404.564303	404.564303	404.564303	404.051221	404.059605	404.059605	0	0	0	563.397009
		3.391468	3.391468	3.391468	3.391468	3.391468	3.391468	0	0	0	4.938221
86.560342 86.560342 86.560342 87.506519 87.506519 0 0 123.1156		86.560342	86.560342	86.560342	87.506519	87.506519	87.506519	0	0	0	123.115693

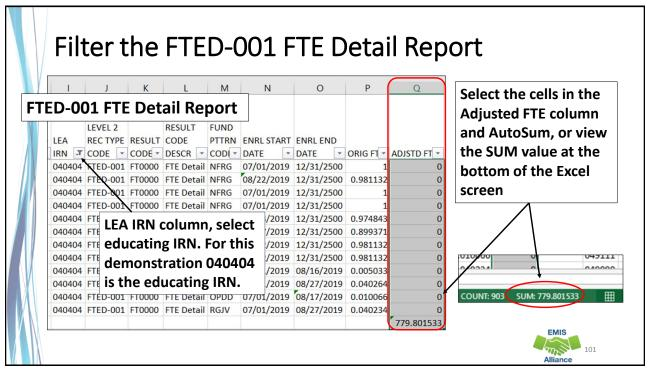


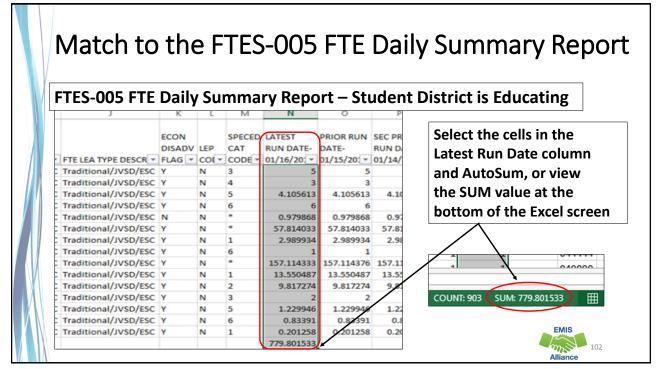


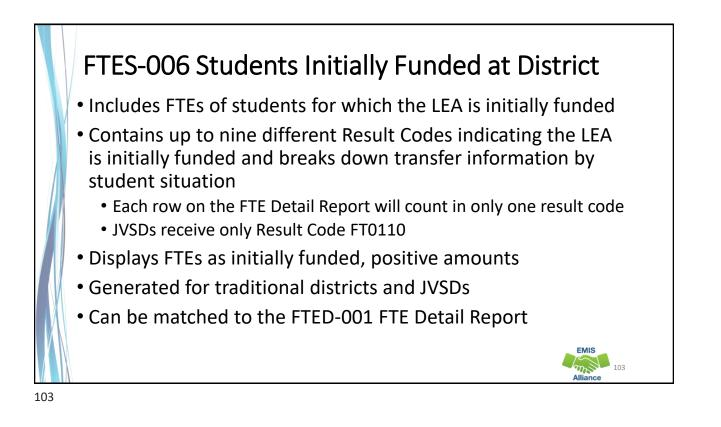


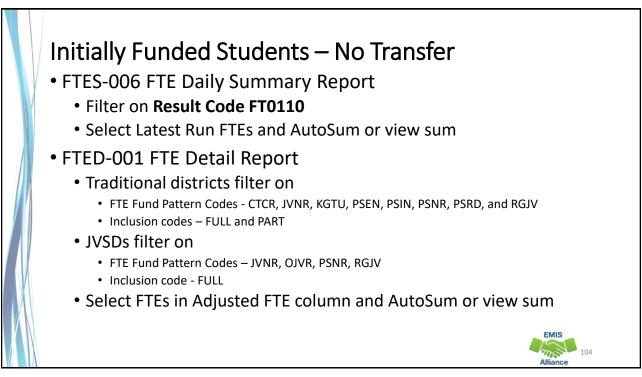


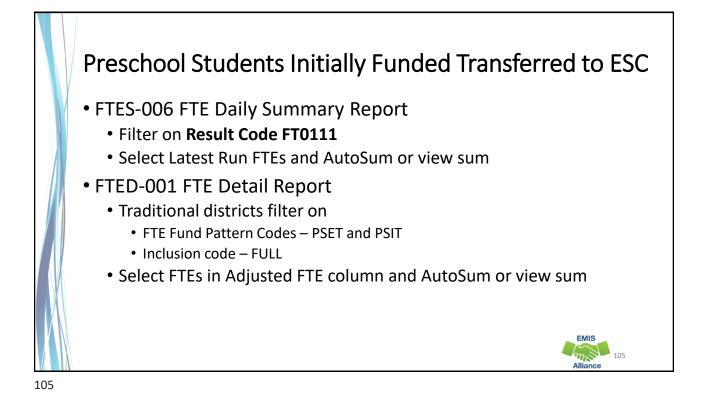


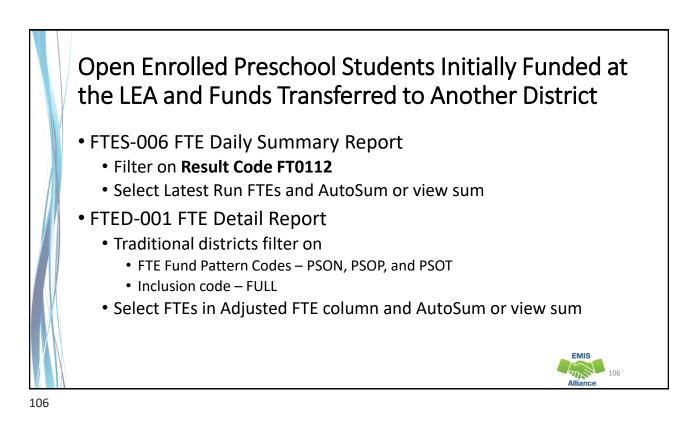


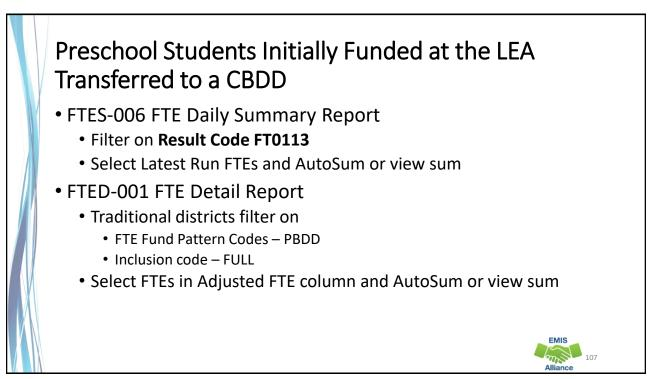


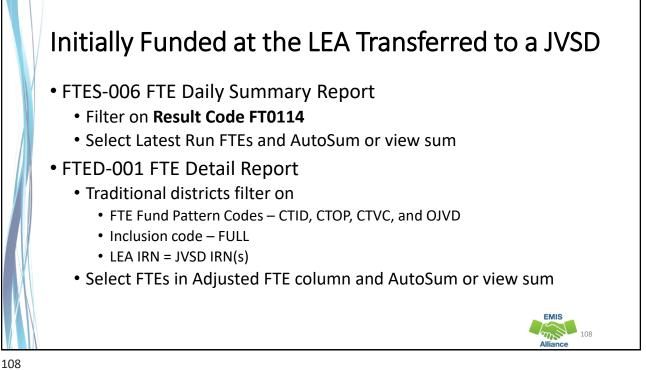








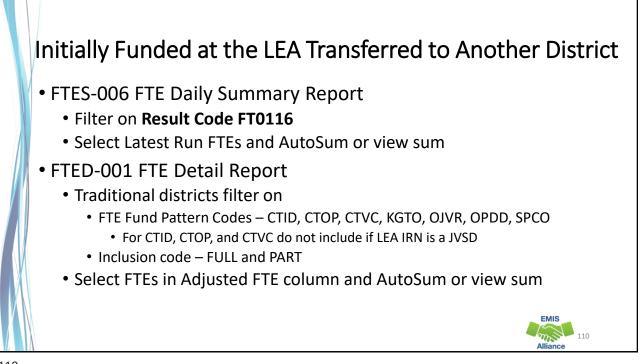


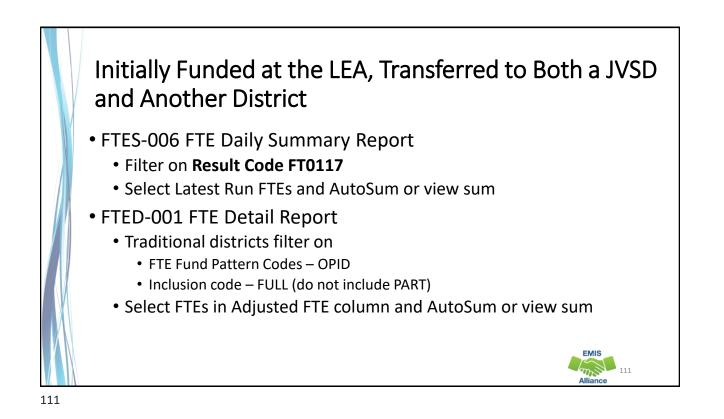


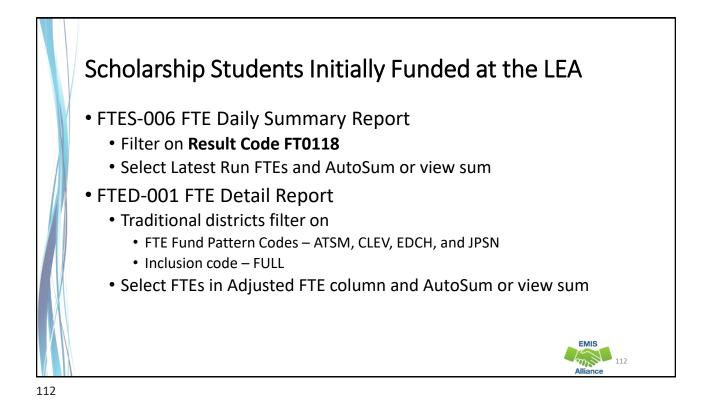
EMIS

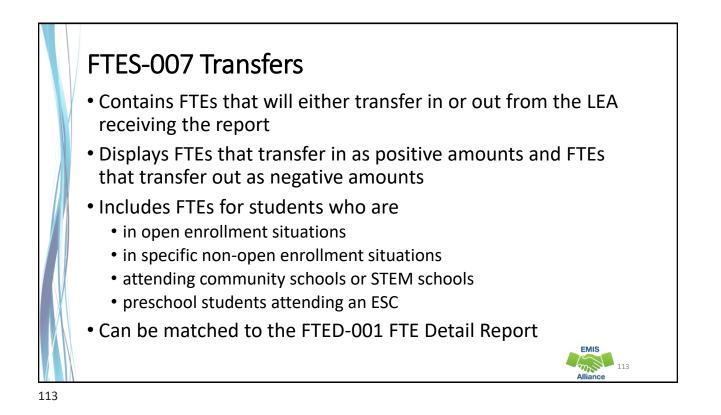
Initially Funded at the LEA Transferred to a Community School/STEM

- FTES-006 FTE Daily Summary Report
 - Filter on Result Code FT0115
 - Select Latest Run FTEs and AutoSum or view sum
- FTED-001 FTE Detail Report
 - Traditional districts filter on
 - FTE Fund Pattern Codes COMM, STEM, and KGTU
 - For KGTU verify that the LEA IRN is a Community School or STEM district
 - Inclusion code FULL
 - Select FTEs in Adjusted FTE column and AutoSum or view sum









Result Codes

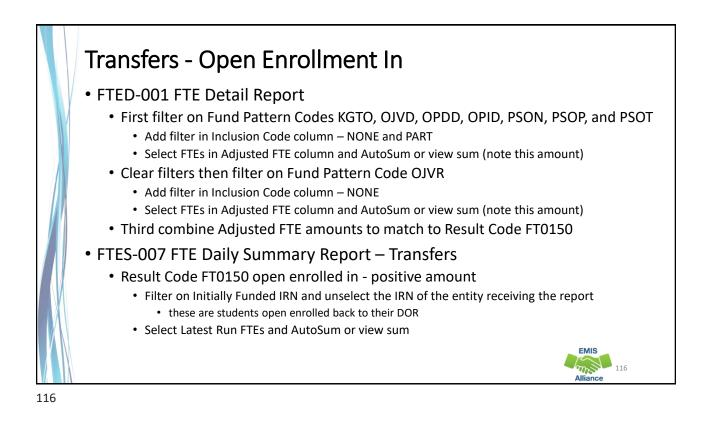
- FT0150 Open enrolled in, initially funded elsewhere and funding transferred to educating LEA (positive amount)
- FT0160 Open enrolled out, initially funded then funding is transferred to the educating LEA (negative amount)
- FT0170 Non open enrolled in, initially funded elsewhere then funding is transferred to educating LEA (positive amount)
- FT0180 Non open enrolled out, initially funded then funding is transferred to the educating LEA (negative amount)
- FT0190 Community School/STEM educating, funding transferred in (positive amount)
- FT0200 Resident student at Community School/STEM, funding transferred (negative amount)

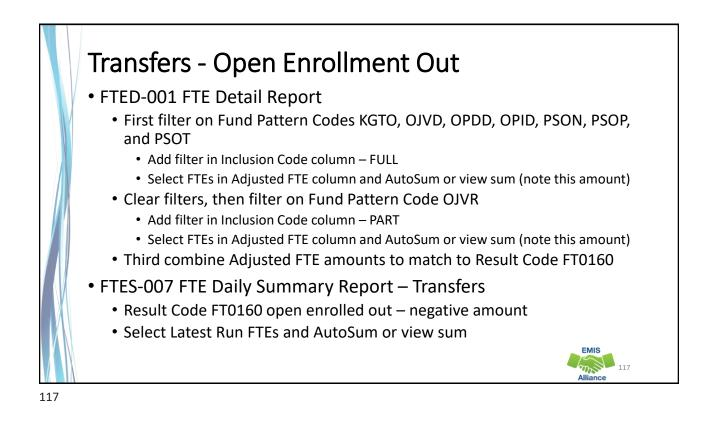


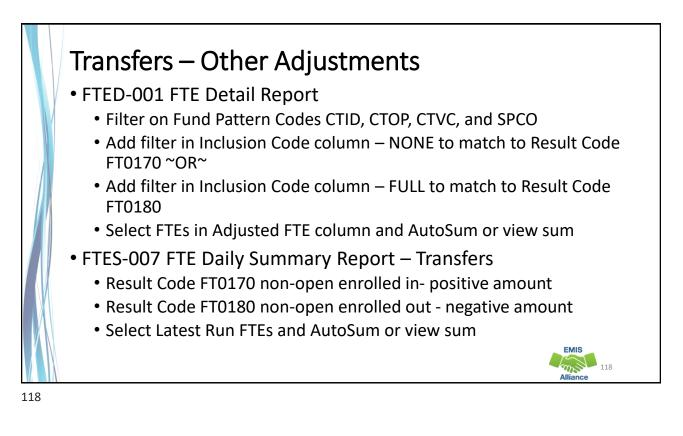
EMIS

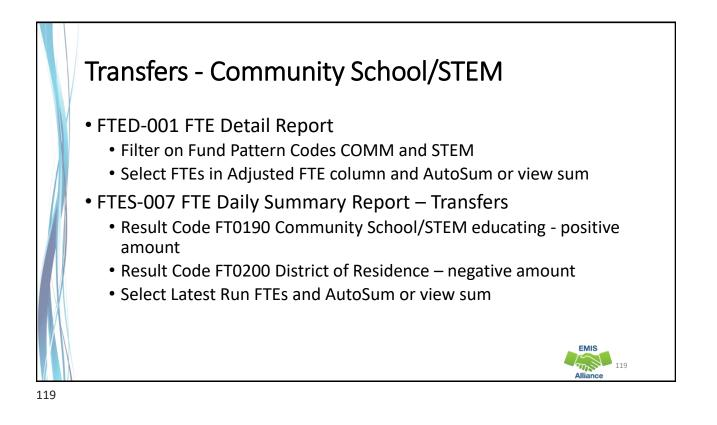
Result Codes, cont'd

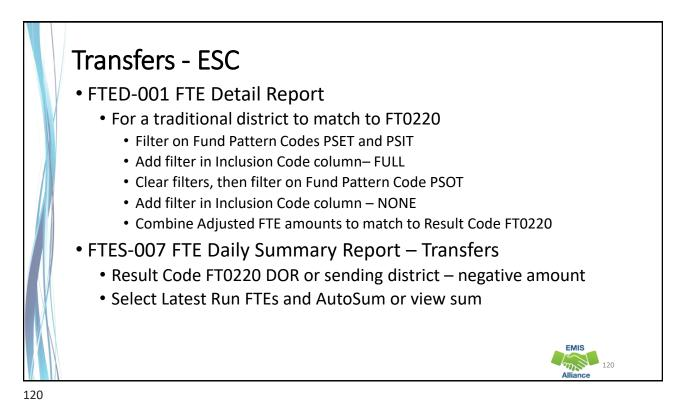
- FT0210 ESC Preschool student received from the resident district or a non-open enrolled district that is not the resident district; funding is transferred to the ESC from the district (positive amount)
- FT0220 Preschool students sent to an ESC from the resident district or from a non-open enrolled district that is not the resident district; funding is transferred from the district to the ESC (negative amount)

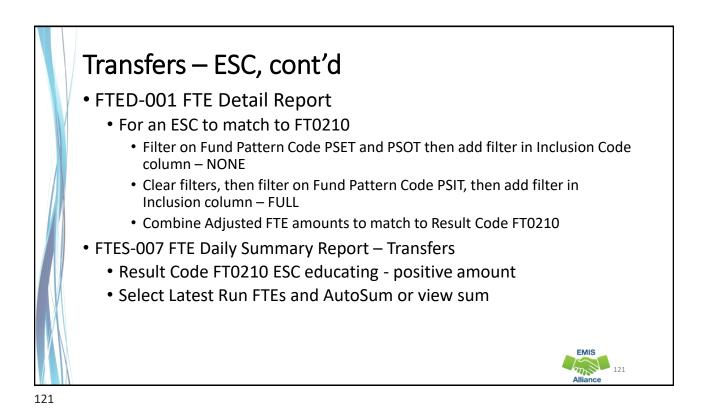














FTE Daily Summary Reports are helpful to identify fluctuations in FTEs that could affect funding. They can also be used to follow the flow of FTE funding based on student situations.

- Are you checking the Daily Summary Reports often to avoid any negative impacts on FTE funding?
- Can you identify individual students in the Daily Summary Reports by filtering the FTE Detail Report?
- Are you sharing these reports with others in your district?



EMIS 123

Summary

Student funding is a process that requires data accuracy and completeness throughout all phases of the data reporting process

- This presentation reviewed data integrity from the point of data entry through the FTE Report generation process
- Prompt 1 What can your district do to ensure that data is correct from the point of entry?
- Prompt 2 What can your district do to ensure that it is receiving appropriate funding for each fundable student?

123

Resources Current EMIS Manual • ODE Home > Topics > Data > EMIS > Documentation > EMIS Manual Level 2 Report Explanations ODE Home > Topics > Data > EMIS > Documentation > EMIS Validation and **Report Explanations** • FTE Reports • FTE Daily Summary Reports Your ITC Your Area Coordinator EMIS 124

