

The Ohio Department of Education funds development of EMIS training materials as part of the EMIS Alliance grant. There is an expectation that ITCs will utilize these materials in training provided to your districts. That said, there are restrictions on use of the EMIS Alliance materials as follows: Materials developed as part of the EMIS Alliance program must be provided <u>at no cost</u> to your training participants. If you utilize the EMIS Alliance training materials – in whole or in part – you must <u>not</u> charge participants a fee to attend the class where the materials are used. Likewise, you may <u>not</u> use the materials or any portion thereof in any event where a fee is charged to attend. Exceptions must be approved in writing by the Department of Education in advance of scheduling/promoting any event which may violate these restrictions.

Questions regarding appropriate use of EMIS Alliance materials, or requests for exception to the restrictions noted above, should be directed to Melissa Hennon [Melissa.Hennon@education.ohio.gov].

EMIS

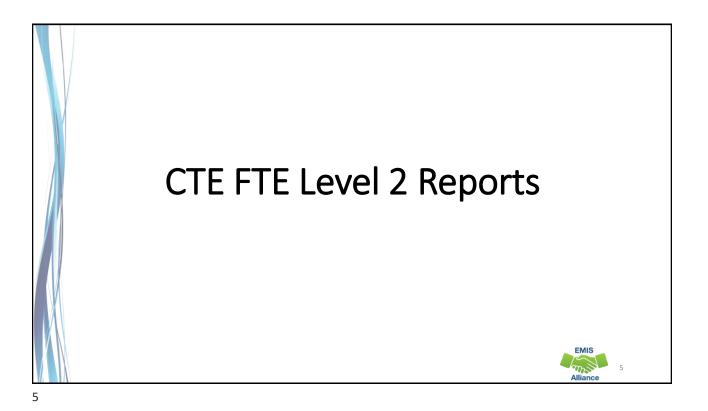
EMIS

Overview

CTE reports are generated for Local Education Agencies (LEAs) who have students reported with CTE EMIS data. CTE program funding is generated through CTE FTEs which are part of the CTE reports. This presentation will provide data verification and error resolution guidance.

Outline

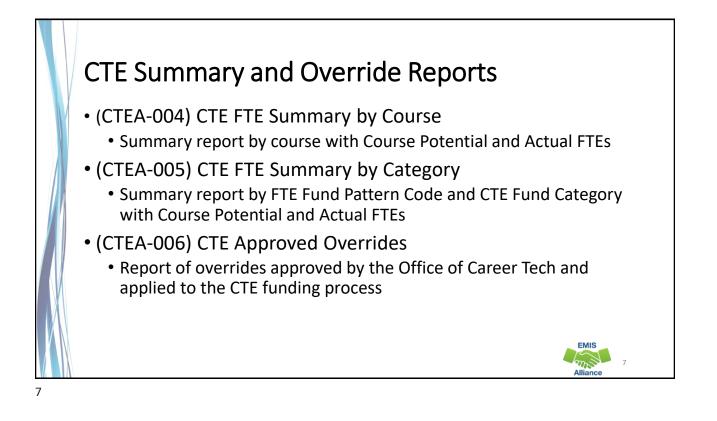
- CTE Level 2 Reports
- Accessing and Formatting Level 2 CTE Reports
- Understanding the CTE FTE Detail Report
- Connecting the CTE FTE Detail Report and the CTE Error Detail Reports
- Troubleshooting the CTE Error Detail Reports
- Understanding the CTE Summary Reports
- Requesting CTE Overrides
- CTE FTE Daily Summary Reports

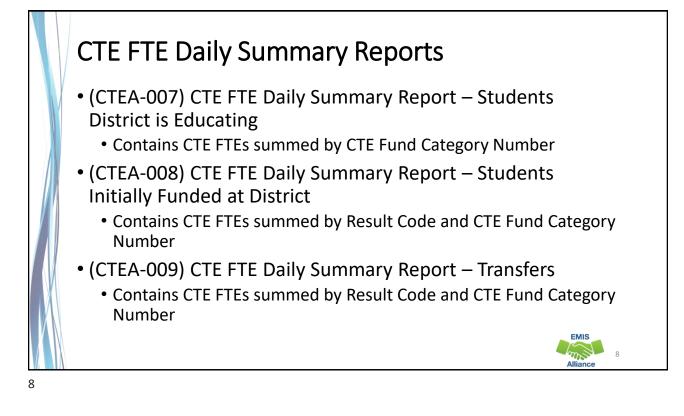


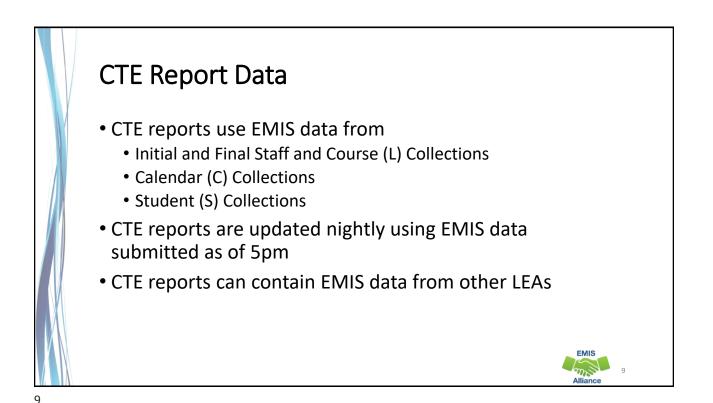
CTE Level 2 Reports

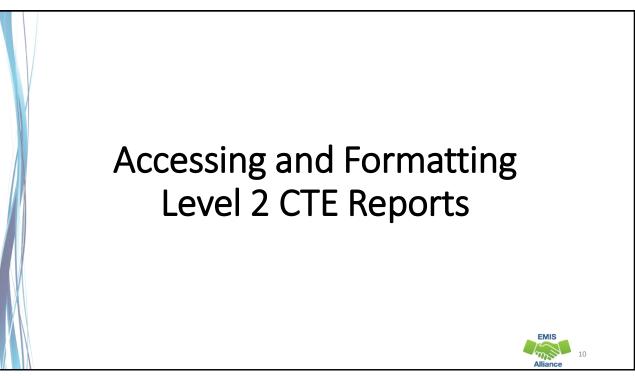
- (CTEA-000) CTE FTE Detail
 - Full detail report by student and course
 - Report of students with errors on any of the error detail reports
- (CTEA-001) CTE Student Error Detail
 - Report of students with Error Result Codes
- (CTEA-002) CTE Course Error Detail
 - Report of courses with Error Result Codes
- (CTEA-003) CTE Staff Error Detail
 - Report of staff with Error Result Codes

EMIS

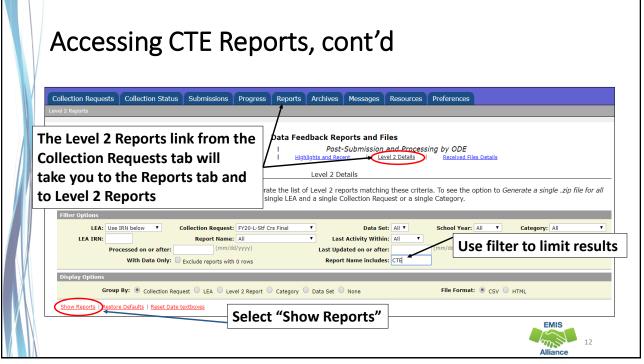




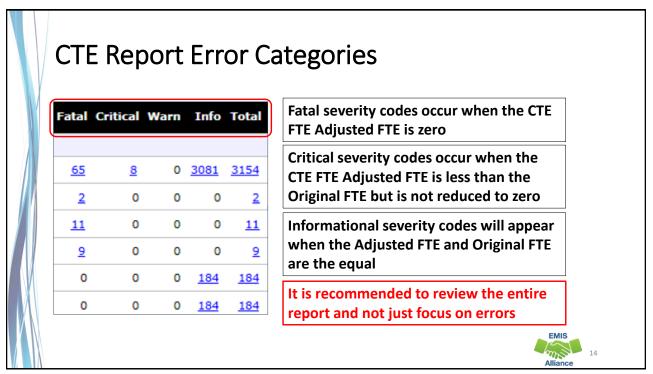


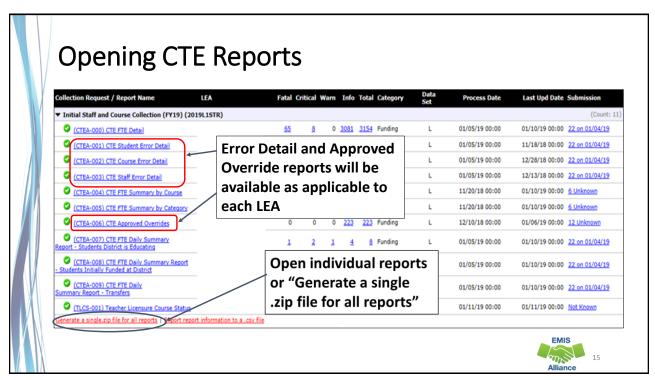


Accessing CTE Reports
CTE reports are available in Staff and Course (L) Collections
Staff and Course Collection - Final (FY20)
FY20-L-Stf Crs Final: Collection required for all EMIS reporting entities. The final staff collection includes staff employed any time in FY20. It als
Submissions: February 04, 2020 - August 07, 2020 (177 days till close) Version: 1 Status: The collection was submitted February 07, 2020 at 03:59:12 PM by Submission Status: Processing Completed (February 07, 2020 at 03:59:23 PM)
Submission Number: 1 (attempt 4) Prepare Outputs: Level 1 Validations Actions: Start Collection Prepare Outputs: Level 1 Validations Add New: Scheduled Collection View submission 1 Data Edit Default Collection properties View submission 1 Data
EMIS 11 Alliance

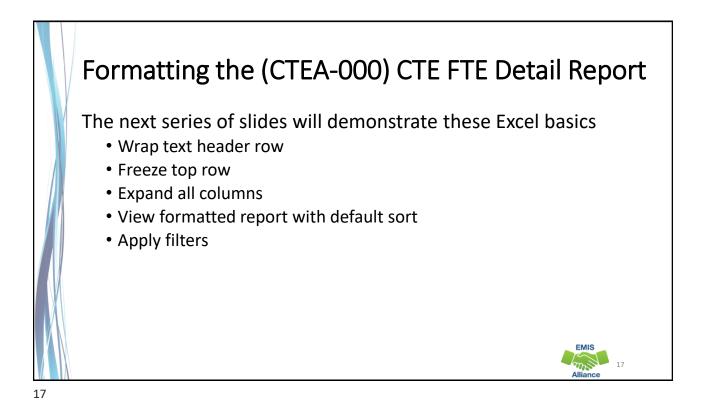


 Process date – when ODE successfully processed the data used in the reformed for the entire state 									
 Last Updated date – when report was updated with data that added, or removed rows. If no rows changed then the date remains unchanged 									
Submission – when LEA submitted data Category Data Process Date Last Upd Date Submission									
Category		Process Date	Last Upd Date	Submission					
Category	Data Set	Process Date	Last Upd Date	Submission					
Category Funding Reports		Process Date 02/08/20 17:16	Last Upd Date 02/09/20 07:13						
Funding Reports	Set		02/09/20 07:13	<u>1 Unknown</u>					



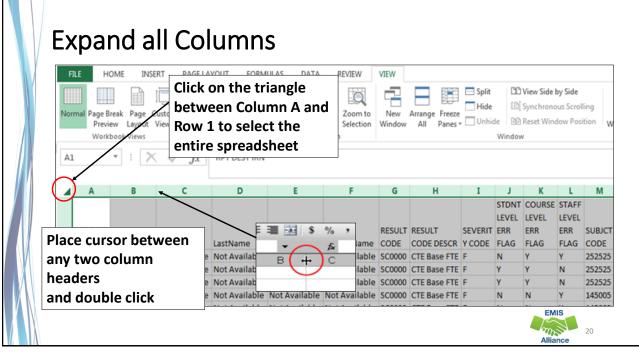


Open (CTEA-000) CTE FTE Detail Report From the Level 2 Reports screen or the ZIP file, open the CTE **FTE Detail Report** CTEA-000) CTE FTE Detail0... Microsoft Excel ... 100 KB No 1,269 KB 93% CTEA-001) CTE Student Er0... Microsoft Excel ... 1 KB No 1 KB 60% CTEA-002) CTE Course Err0... Microsoft Excel ... 1 KB No 2 KB 80% CTEA-003) CTE Staff Erro04... Microsoft Excel ... 1 KB No 3 KB 84% CTEA-004) CTE FTE Summ... Microsoft Excel ... 27 KB 88% 4 KB No CTEA-005) CTE FTE Summ... Microsoft Excel ... 1 KB 61% 1 KB No CTEA-006) CTE Approved ... Microsoft Excel ... 8 KB No 107 KB 94% CTEA-007) CTE FTE Daily 0... Microsoft Excel ... 2 KB 72% 1 KB No CTEA-008) CTE FTE Daily 0... Microsoft Excel ... 4 KB 84% 1 KB No CTEA-009) CTE FTE Daily 0... Microsoft Excel ... 1 KB No 5 KB 87% EMIS 16



E			NSERT F	PAGE LAYO	UT FOR	RMULAS	DATA	REVIEW	VIEW								
1	T4 00 00		Calibri		11 - A	• • =	= = 4	87 - 🕞	Wrap Text	T	'ext	Tho	n fro	om th	۵		Bad
Pa	ste		irst s	alact	tha l	haad	or	€ € 目	Merge & Co	enter +	\$ - 96 ,	_	-	-	-		Explanat
5	Clipbo	ard					er	Alignment		15	Numbe	Hor	ne ta	ab sel	ect		
		/ r	ow b'	y clic	king	on						"Wi	rap T	ext"			
Al		/ +	he nu	Imhe	or "1"	,											
		B	c	D	E	F	G	н	I	J	K	L	М	N	0	P	Q
	/																
	RAT DEST			LastNam	FirstNam	MiddleN	RESULT	RESULT	SEVERITY	STDNT	COURSE	LEVEL	SUBJCT	SUBJCT		LOCAL	COURSE
	IRA	SSID	EmisId	e	e	ame	CODE	DESCR	CODE	11110.077.00	ERR FLAG	0.000	10000000000	DESCR	LEA IRN	CODE	DATE
2	010101	RQ346751	Not Avail	Not Avail	Not Avail	Not Avai	I. SC0000	CTE Base	F	N	Y	Y	252525	Career Ba	222222	CSHS-CBI-	2017-07-
3	010101	RC282821	Not Avail	Not Avail	Not Avail	Not Avai	I. SC0000	CTE Base	F	Y	Y	N	252525	Career Ba	222222	CSHS-CBI-	2017-08-
4	010101	RM94282	Not Avail	Not Avail	Not Avail	Not Avai	I. SC0000	CTE Base	F	Y	Y	N	252525	Career Ba	222222	CSHS-CBI-	2017-08-
5	010101	SK775068	Not Avail	Not Avail	Not Avail	Not Avai	I. SC0000	CTE Base	F	N	N	Y	145005	Informati	010101	MMHS-76	2017-08-
6	010101	UA222072	Not Avail	Not Avail	Not Avail	Not Avai	I. SC0000	CTE Base	F	N	N	Y	145005	Informati	010101	MMHS-76	2017-08-
 7	010101		Not Avail					CTE Base		N	N	Y	145005	Informati		MMHS-76	
 8	010101		Not Avail	and the second sec	Concession and succession			CTE Base		N	N	Y	145005	Informati		MMHS-76	
	010101	SV297145	Not Avail	Not Avail	Not Avail	Not Avai	I. SC0000	CTE Base	F	N	N	Y	990364	Career Co	010101	MMHS-VI	2017-08-
9						Aton Accell	0000021	CTE Base	E	N	N	Y	990364	Career Co	010101	MMHS-VI	2017-08-
-	010101	SV222742	Not Avail	Not Avail	INOT AVail	NOT AVAI	1 300000										

e Top Ro											
	VOUT FOR										
"View" ♥ Grid	er 🗹 Form		DATA		VIEW	Afrange Free		de 🖽	View Side by Synchronous Reset Window	Scrolling	Swit
i X ví fr	Show	N	Zoo				Free Keep	rows and co			rest of
" and "Freeze		Ē	0	Н	I		Keep the r	the top row est of the wo ze First <u>C</u> olu	rksheet. mn	-	
	FirstNam			CODE		LEVEL	CVCL	LEVEL	2000001 3	IJUDICI	5
	e										LEA IRN
							•				
							•				
						N N	J				
	select "Freeze " and "Freeze " and "Freeze DW" <u>SID Emisid e</u> D346751 Not Avail. Not Av C282821 Not Avail. Not Av M942821 Not Avail. Not Av C775068 Not Avail. Not Av Az222072 Not Avail. Not Av (6297522 Not Avail. Not Av	Show Show Show Show Select "Freeze " and "Freeze " " and "Freeze "	show <i>fx</i> RPT DEST IRN select "Freeze " and "Freeze DW" FirstNam MiddleN FirstNam MiddleN FirstNam MiddleN FirstNam MiddleN Part Dest IRN Select "Freeze DW" FirstNam MiddleN FirstNam MiddleN Avail Not Avail Not Avail Not Avail Not Avail Not Avail Not Avail Not Avail Not Avail Not A	Select "Freeze " and "Freeze Dw"	Selection Show Zoom Show Zoom Show Zoom Select "Freeze " and "Freeze DW" Solution Streeze Select "Freeze Select "Freeze" Select "Freeze" Select "Freeze" Select "Freeze" Select "Freeze" Select "Freeze" Select "Freeze" Selec	Selection Usindow Show Zoom Select "Freeze " and "Freeze DW" SiD Emisid e e ame CODE DESC CODE C282821 Not Avail, Not Avail, Not Avail, SC0000 CTE Base F C282821 Not Avail, Not Avail, Not Avail, SC0000 CTE Base F C282821 Not Avail, Not Avail, Not Avail, SC0000 CTE Base F C282821 Not Avail, Not Avail, Not Avail, SC0000 CTE Base F C775068: Not Avail, Not Avail, Not Avail, SC0000 CTE Base F C775068: Not Avail, Not Avail, Not Avail, SC0000 CTE Base F C775062: Not Avail, Not Avail, Not Avail, SC0000 CTE Base F C775062: Not Avail, Not Avail, Not Avail, SC0000 CTE Base F C775062: Not Avail, Not Avail, Not Avail, SC0000 CTE Base F C775062: Not Avail, Not Avail, Not Avail, SC0000 CTE Base F	Selection Viritdow All Pane Show Zoom Show Zoom Show Zoom Select "Freeze " and "Freeze DW" FirstNam MiddleN RESULT StD Emisid e e ame CODE DESC CODE SEVERITY LEVEL D346751 Not Avail, Not Avail, Not Avail, Scoood CTE Base IF N Y C282821 Not Avail, Not Avail, Not Avail, Scoood CTE Base IF Y Y M942821 Not Avail, Not Avail, Not Avail, Scoood CTE Base IF Y Y C775068: Not Avail, Not Avail, Not Avail, Scoood CTE Base IF N N C775068: Not Avail, Not Avail, Not Avail, Scoood CTE Base IF N N C775068: Not Avail, Not Avail, Not Avail, Scoood CTE Base IF N N C775068: Not Avail, Not Avail, Not Avail, Scoood CTE Base IF N N C7629752: Not Avail, Not Avail, Not Avail, Not Avail, Scoood CTE Base IF N N C7629752: Not Avail, Not Avail, Not Avail, Scoood CTE Base IF N N	Selection Window All Conest In Show Zoom All Conest In Strengther Strengther In Strengther I	Selection Virtidow All Control of the worksheet control of the workshee	Selection United Selection Control of the Worksheet Serolls (have of the Worksheet Serve)) (have of the Worksheet Serve) (have of the Worksheet Serolls (ha	End of the addings Selection Windlow All Freeze Preseze Presez



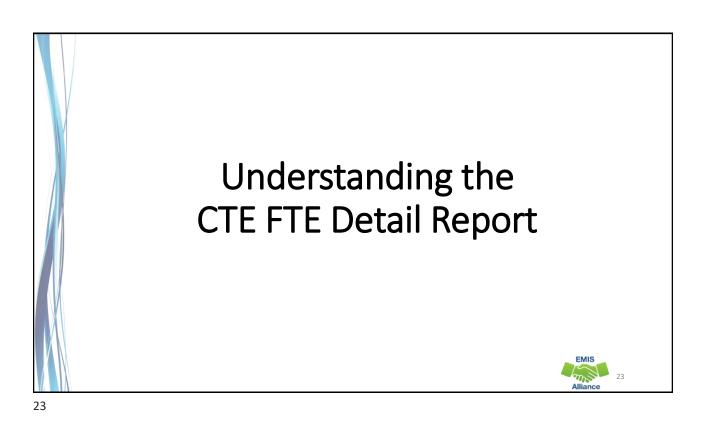
		ply Filters											
F	LE	HOME INS	ERT PAGE I	LAYOUT FORMU	LAS DAT	A REVIEW	W	VIEW					
1		A			Connections			The C	lear 📄	2	2		
Fre			<u>•</u>	P. C	Properties	Z Sort	Filt	a R	eapply Ter	etto Flas	h Rem		
Ace	ess \		"Data"	tab	Edit Links	At John			A	umns Fil		cates Valid	
	c	hoose "	Filter"	Conne	ections		Sort 8	k Filter					
AI	1	* : >	s of fr	RPT DEST IRN									
				RPT DEST IRIN									
			J.	KPT DEST IKIN									
4	A	В	c	D	E	F		G	Н	I	J	К	
4	A	В	J. J.	4	E	F		G	Н	I	J	K	
			J. J.	D		F				I	LEVEL	COURSE LEVEL	
	RPT DES	л	c	D Filters will	be			RESULT	RESULT	I	LEVEL ERR	COURSE LEVEL ERR	
1	RPT DES	T SSID	C EmisId	D	be	MiddleN	Varn 🔻		RESULT	Y COD -	LEVEL ERR FLAC •	COURSE LEVEL ERR FLAG	
1	RPT DES	T SSID RQ3467518	C EmisId Not Availab	Þ Filters will available t	be o	• MiddleN	lam ▼ Ilable	RESULT CODE - SC0000	RESULT CODE DESC - CTE Base FTE	Y COD -	LEVEL ERR FLAC * N	COURSE LEVEL ERR FLAG ¥ Y	
2	RPT DES	T * SSID * RQ3467518 RC2828211	C EmisId	D Filters will	be o ach	 MiddleN Not Avail Not Avail 	lam ▼ Ilable ilable	RESULT CODE - SC0000 SC0000	RESULT	Y COD ¥ F F	LEVEL ERR FLAC •	COURSE LEVEL ERR FLAG	

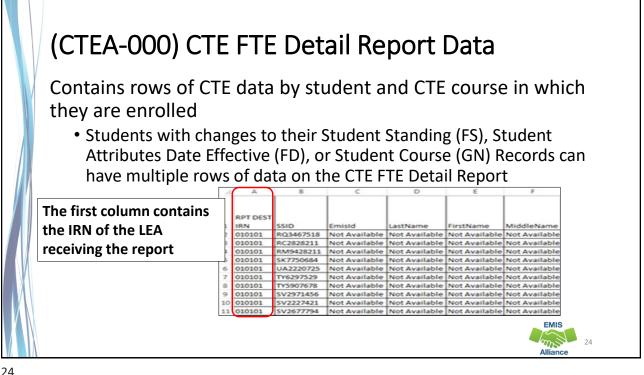
Quick Check

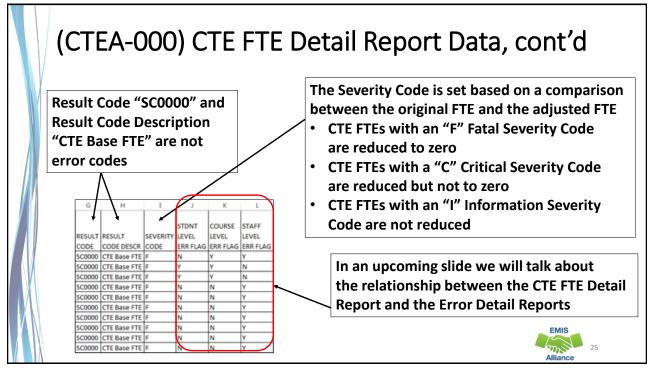
CTE reports contain a large amount of data and should be reviewed often. Knowing how to prepare the reports using Excel can make the data review process much easier. Saving your work between reviews can be helpful in troubleshooting issues over time.

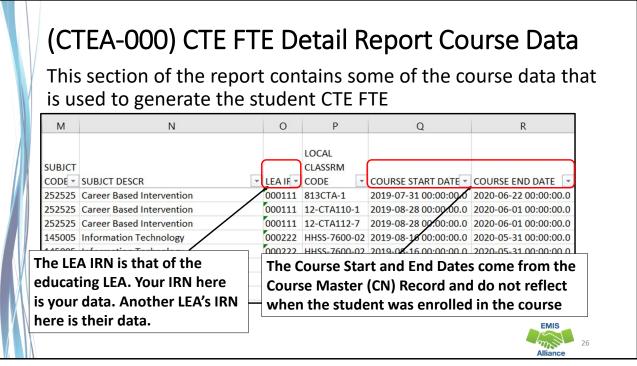
- Are you able to access your most recent CTE reports?
- Can you format the CTE reports to prepare them for review?
- Did you add filters to all columns so they are ready to use as we work through the reports in upcoming slides?

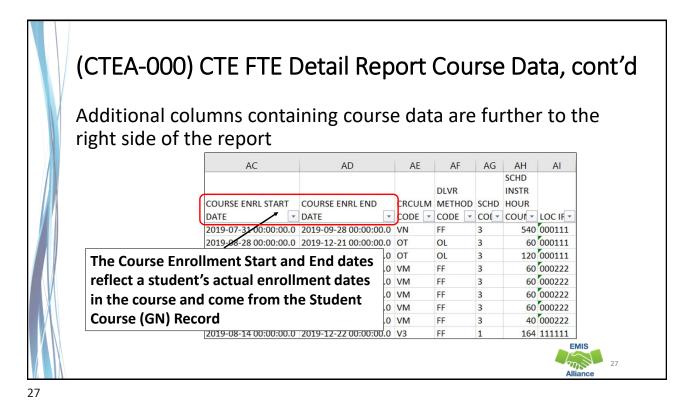


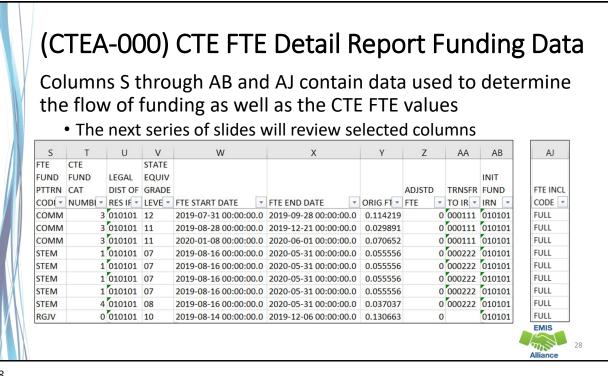


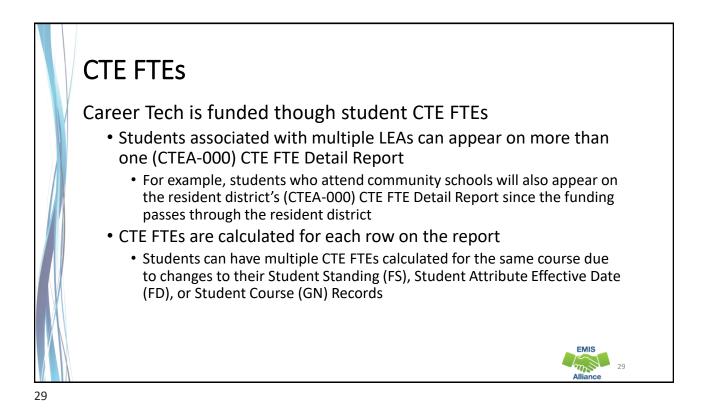


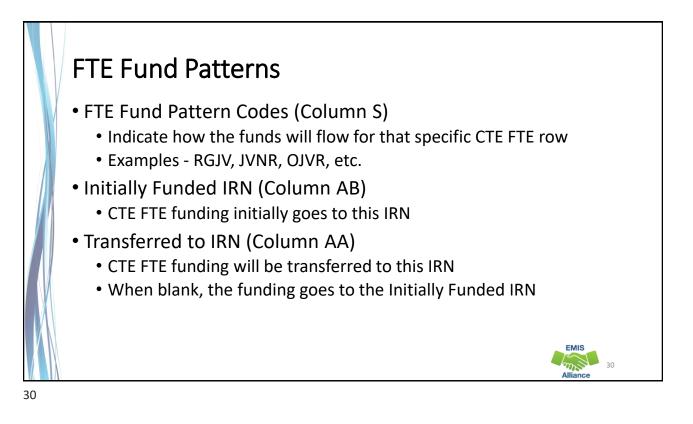












EMIS

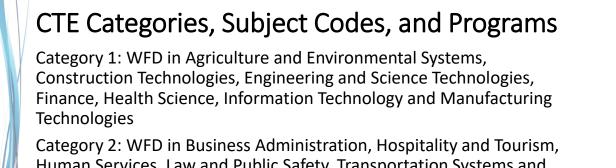
EMIS

32

Inclusion Codes

- Inclusion Codes (Column AJ) indicate where the CTE FTE will be counted
 - FULL included in the ADM of the LEA receiving the report
 - NONE not included in the ADM of the LEA receiving the report
- Inclusion codes can be confusing as to where the ADM is actually counting
 - Example the Inclusion Code is set to FULL for COMM students for both the district of residence and the community school

31

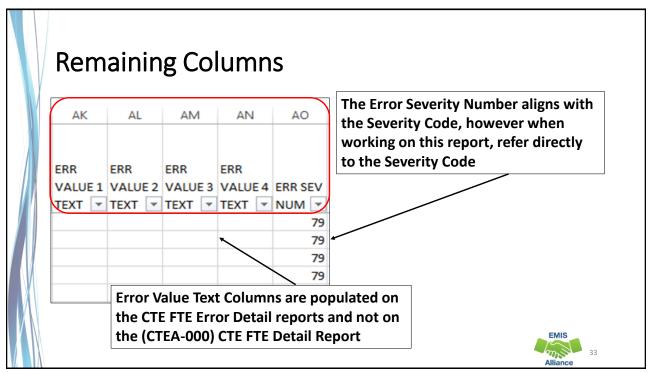


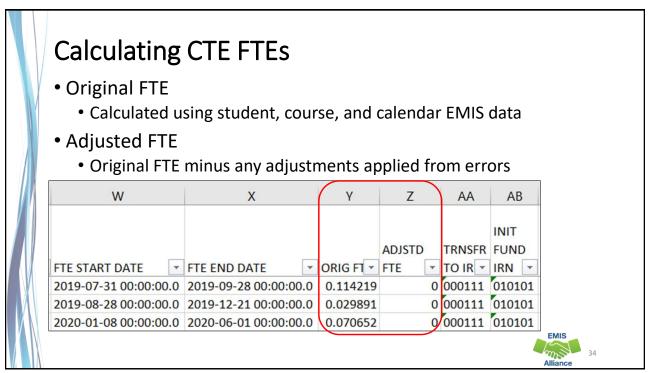
Human Services, Law and Public Safety, Transportation Systems and Arts and Communications

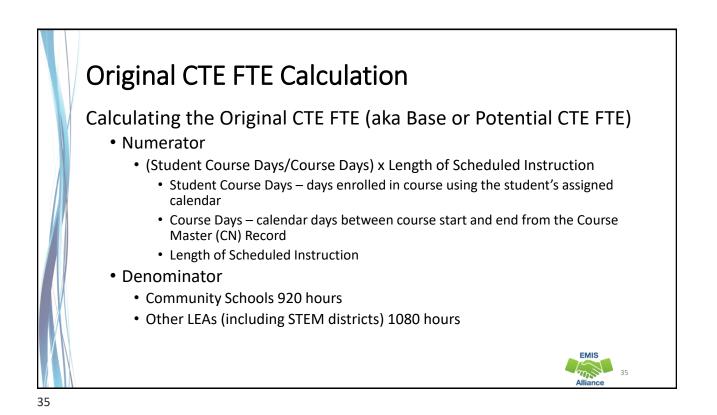
Category 3: Career Based Intervention Programs

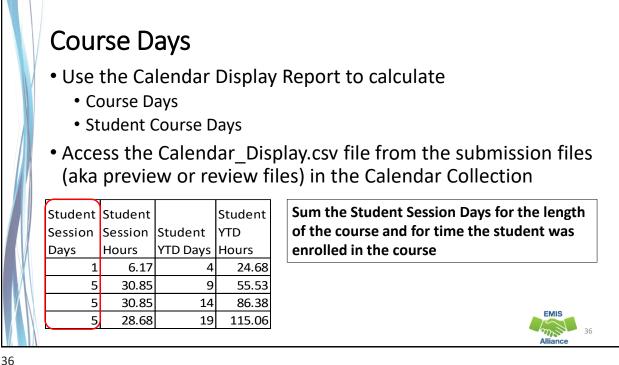
Category 4: WFD in Education and Training, marketing, WFD in Academics, Public Administration and Career Development

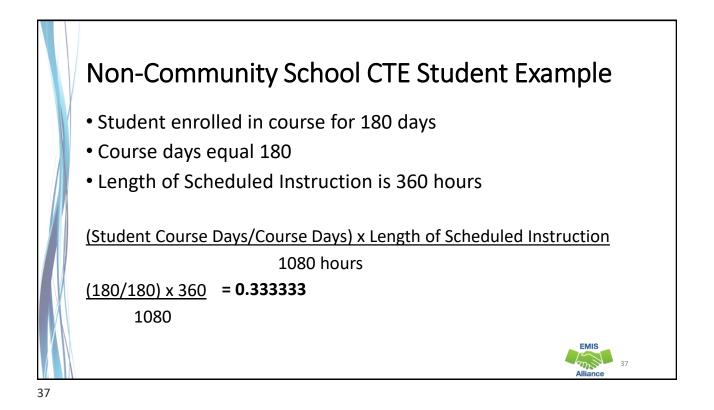
Category 5: Family and Consumer Science Programs

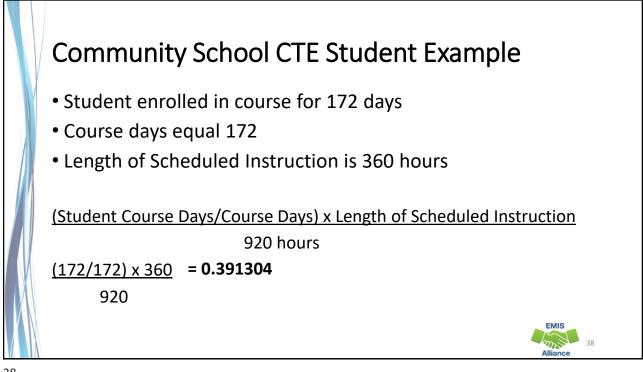










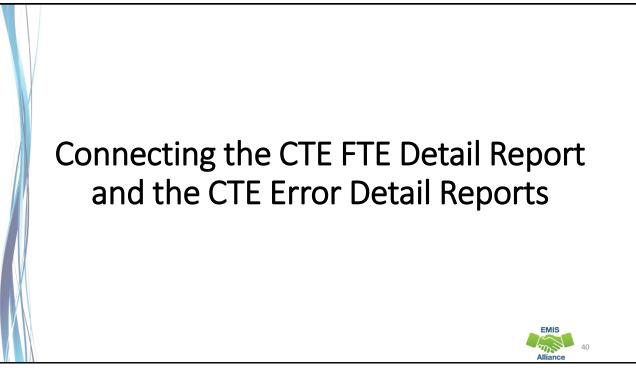


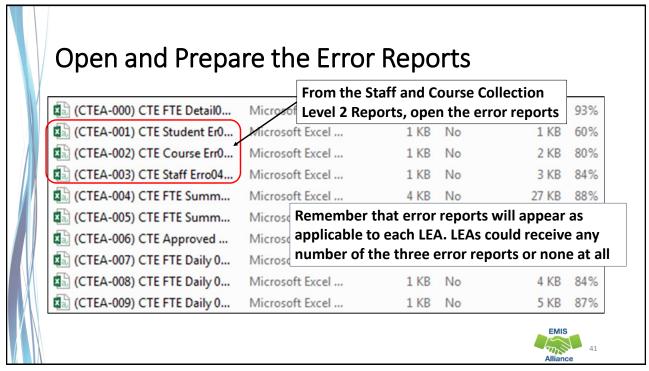
Quick Check

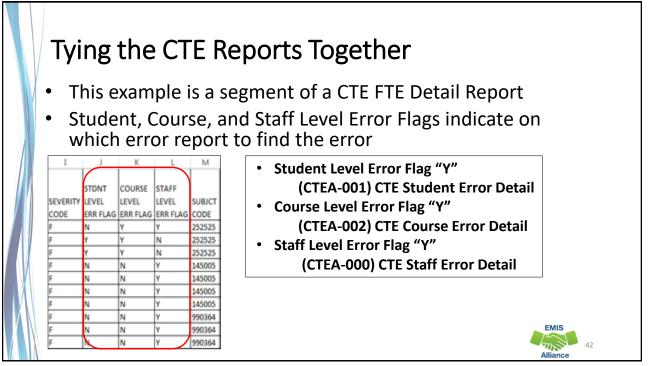
The (CTEA-000) CTE FTE Detail Report contains data that should be verified. Errors should be corrected when possible. Review all of the data for accuracy and completeness.

- Are all of your approved CTE program students appearing on the report?
- Are the CTE FTEs being calculated correctly?
- Can you confirm that the CTE FTE funding IRNs and FTE Fund Source codes are correct?









EMIS

43

CTE Errors

- A staff level error can reduce the CTE FTE for all students in courses that are affected by the staff error
- A course level error can reduce the CTE FTE for all of the students in the course
- A student level error can reduce a single student's CTE FTE
- Currently all severity codes on the Error Detail Reports appear as fatal

(ror Detail Report
			Staff Level Error Flags of "Y" from the (CTEA-000) CTE FTE Detail
RPT DEST	RESULT		Report will be listed on the (CTEA-003) CTE Staff Error Detail Report with a
IRN	CODE	RESULT CODE DESCR	Result Code that begins with "SF"
010101	SF0002	Teacher does not have ap	propriate certificate/license to teach course
010101	SF0002	Teacher does not have ap	propriate certificate/license to teach course
010101	SF0004	Length of teacher schedu	led instruction over 1080 hours
010101	SF0004	Length of teacher schedu	led instruction over 1080 hours
010101	SF0002	Teacher does not have ap	propriate certificate/license to teach course
010101	SF0002	Teacher does not have ap	propriate certificate/license to teach course

(CTEA-002) CTE Course Error Detail Report Course Level Error Flags of "Y" from the (CTEA-000) CTE FTE Detail Report will be listed on the (CTEA-002) CTE Course Error Detail Report with a Result Code that begins with "CS"

010101	C\$0001	Curriculum code reported is not valid tor the reported subject tode	
010101	C30001		101300
010101	CS0001	Curriculum code reported is not valid for the reported subject code	101300
010101	CS0003	Course with curriculum code V3 not correlated to anchor course	101300
010101	CS0003	Course with curriculum code V3 not correlated to anchor course	101300
010101	CS0018	Correlated class missing for CBI course	252525
010101	CS0018	Correlated class missing for CBI course	252525



(CTEA-001) CTE Student Error Detail Report

Student Level Error Flags of "Y" from the (CTEA-000) CTE FTE Detail Report will be listed on the CTE (CTEA-001) Student Error Detail Report with a Result Code that begins with "SC"

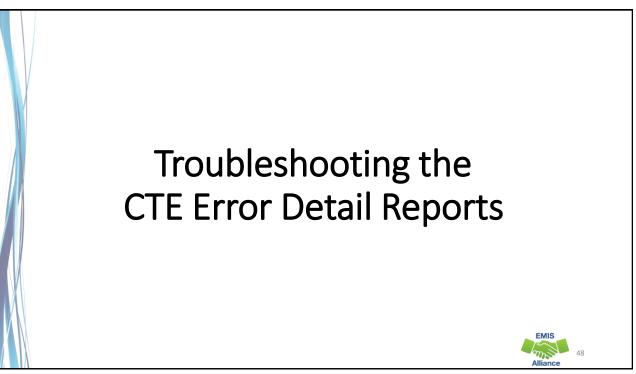
RPT DEST	RESULT		SEVERITY
IRN	CODE	RESULT CODE DESCR	CODE
010101	SC0001	CBI student not coded as disadvantaged	F
010101	SC0001	CBI student not coded as disadvantaged	F
010101	SC0001	CBI student not coded as disadvantaged	F
010101	SC0001	CBI student not coded as disadvantaged	F
010101	SC0014	Course CTE FTE is higher than student regular FTE	F
010101	SC0014	Course CTE FTE is higher than student regular FTE	F

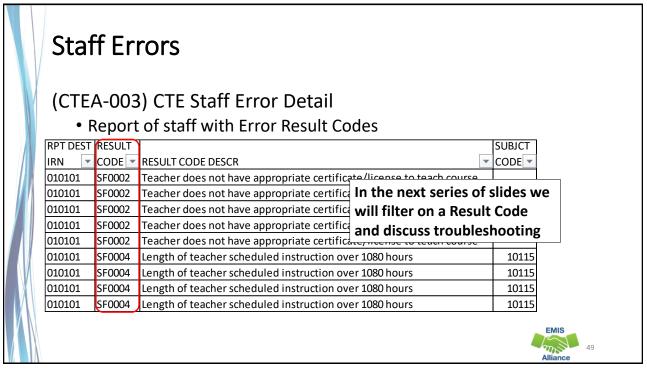
Quick Check

The (CTEA-000) CTE FTE Detail Report uses Error Flags to indicate which Error Detail Report contains an error for that row of data. Sometimes an error is for a single student and sometimes an error relates to a classroom or classrooms of students.

- Can you find the Error Flag columns on the (CTEA-000) CTE FTE Detail Report and find the error on the associated student, course, or staff error report?
- Do your errors apply to single students or to groups of students?
- Have you applied filters to your error reports so that we can review each error in the next set of slides?



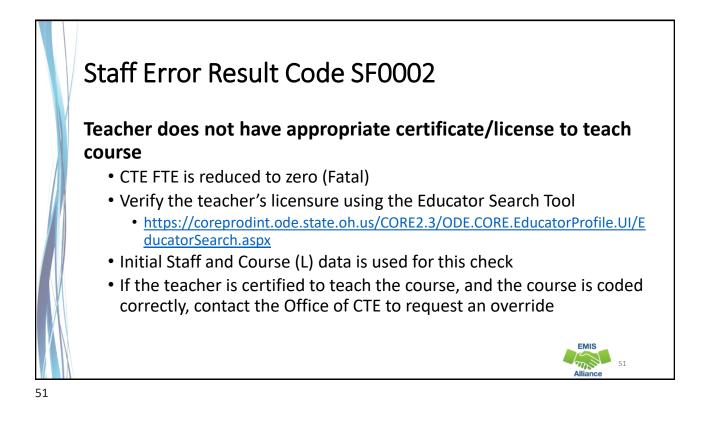


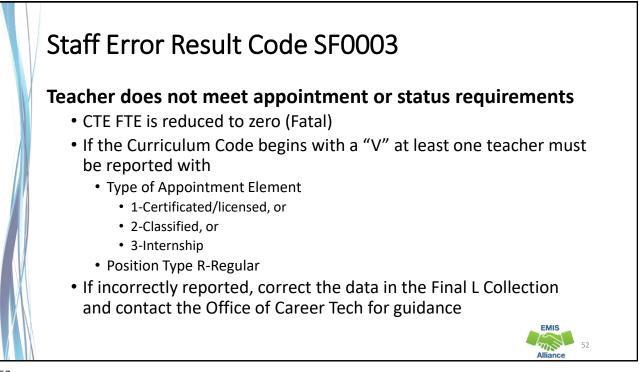


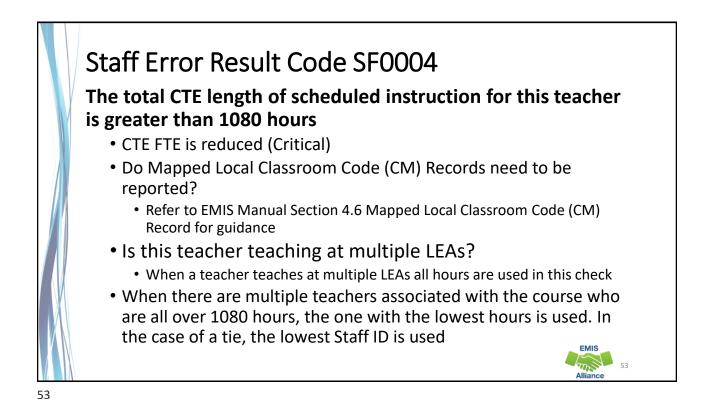


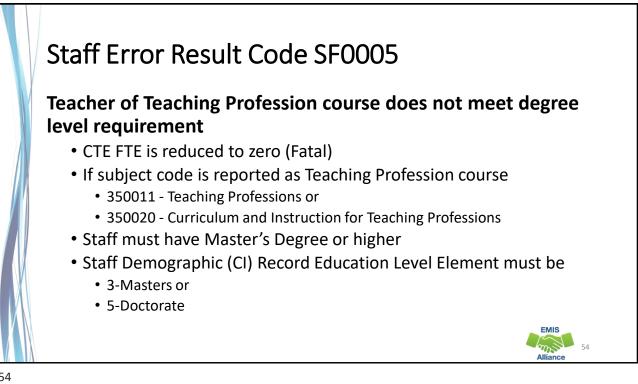
- When multiple teachers are associated with a course, the teacher who appeared on the Teacher Licensure Course Status Report (TLC) will be listed on this report
- Errors on the (CTEA-003) CTE Staff Error Detail Report can affect an entire classroom of students, so a single line on this report could cause multiple students to be affected on the (CTEA-000) CTE FTE Detail Report

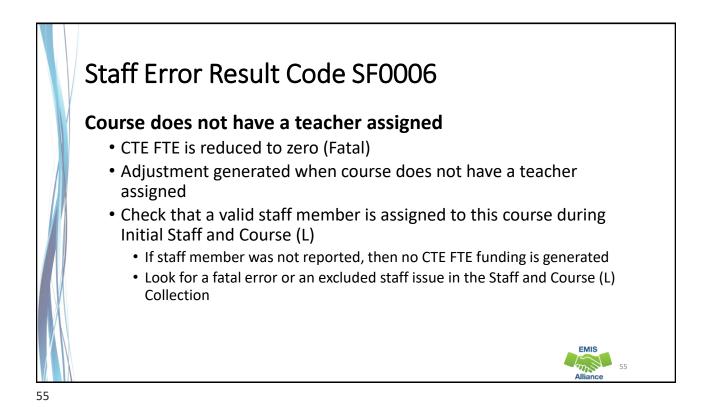


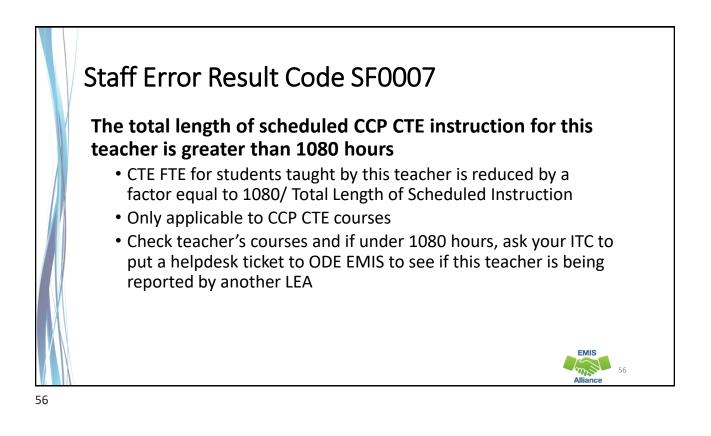












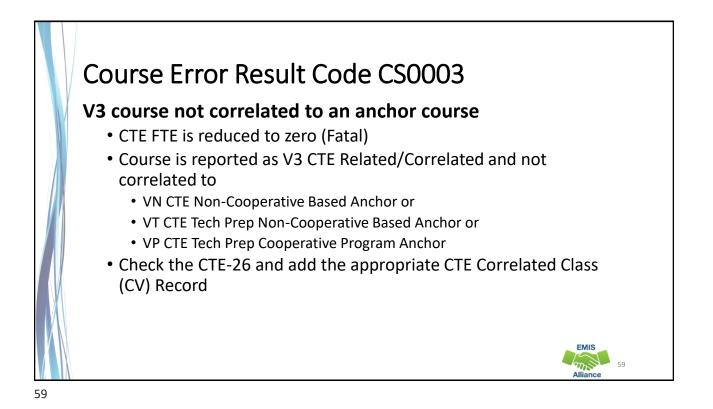
		Errors 02) CTE Course Error Detail			
•	Repo	rt of courses with Error Result Codes			series of slides we
RPT DEST		RESULT CODE DESCR	-		the Result Code troubleshooting
010101	CS0001	Curriculum code reported is not valid for the reported subject code	1	101300	Manufacturing
010101	CS0001	Curriculum code reported is not valid for the reported subject code	1	101300	Manufacturing
010101	CS0003	Course with curriculum code V3 not correlated to anchor course	1	101300	Manufacturing
010101	CS0003	Course with curriculum code V3 not correlated to anchor course	1	101300	Manufacturing
010101	CS0018	Correlated class missing for CBI course	2	252525	Career Based Intervention
010101	CS0018	Correlated class missing for CBI course	2	252525	Career Based Intervention
010101	CS0018	Correlated class missing for CBI course	2	252525	Career Based Intervention
					EMIS 57 Alliance

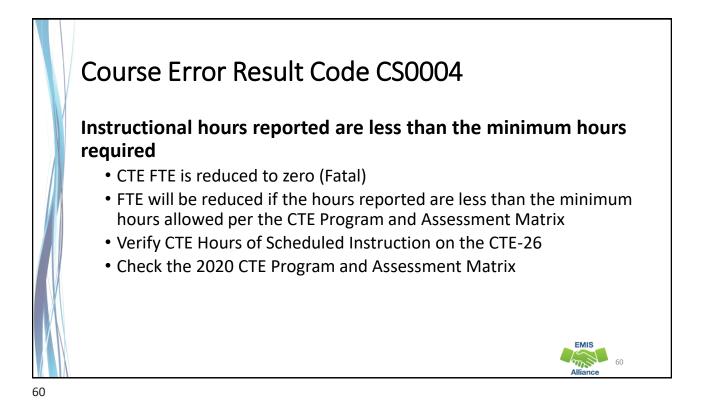


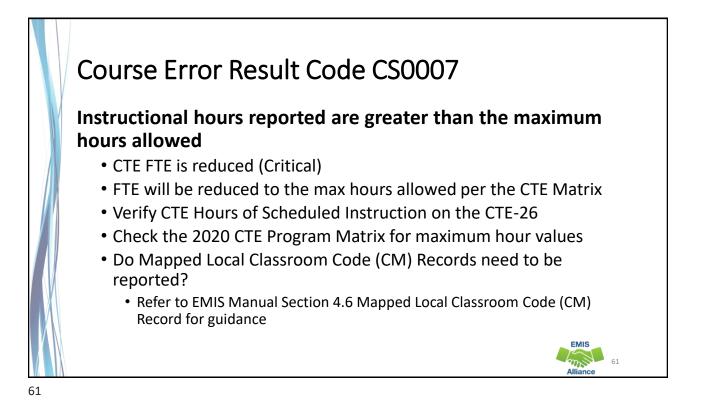
Curriculum code reported is not valid for the reported subject code

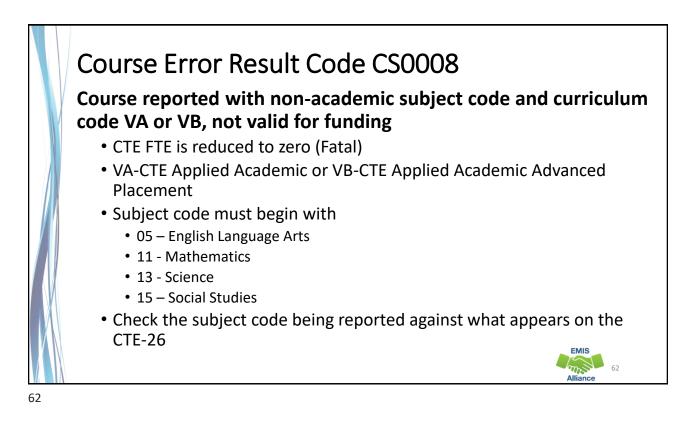
- CTE FTE is reduced to zero (Fatal)
- Curriculum code and subject code combination reported for the course does not exist in the FY20 CTE Matrix
- Curriculum code 'PS' College Credit Plus (CCP) reported with a delivery method code other than 'CP' Career Tech College Credit Plus Course
- Valid curriculum codes for each subject code can be found in the FY20 CTE Program and Assessment Matrix

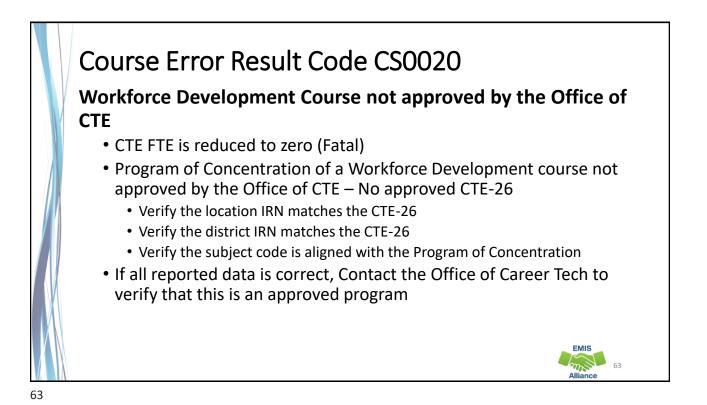
EMIS

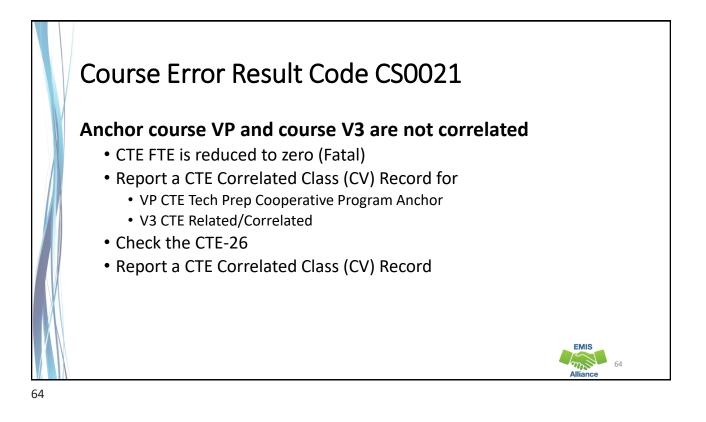


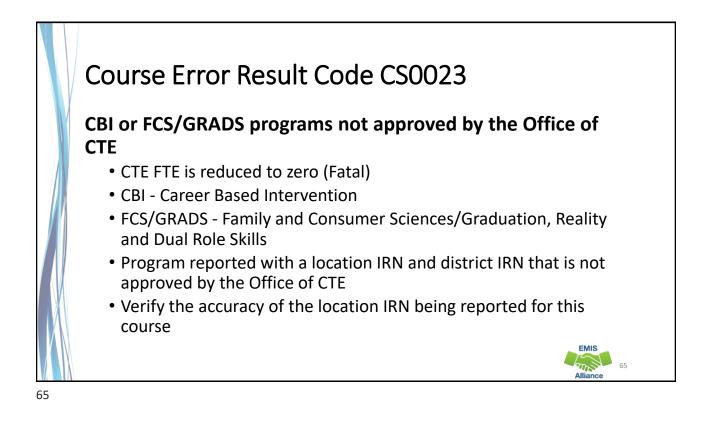


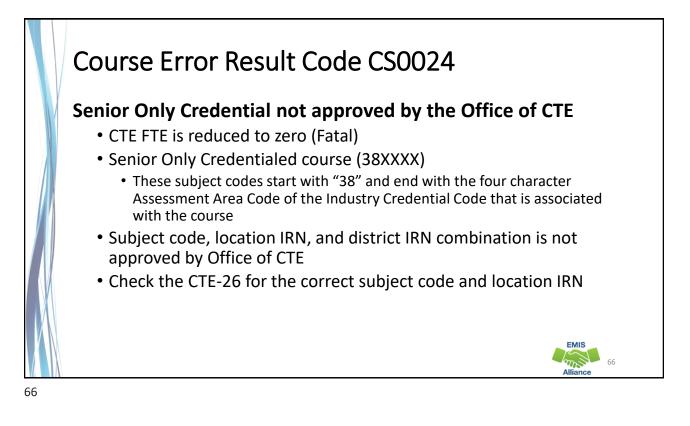


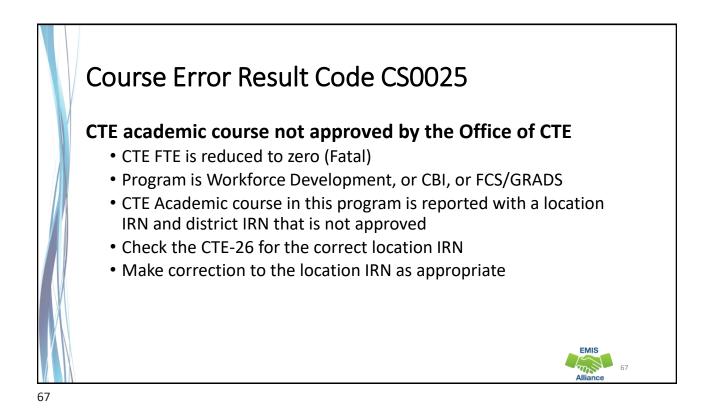


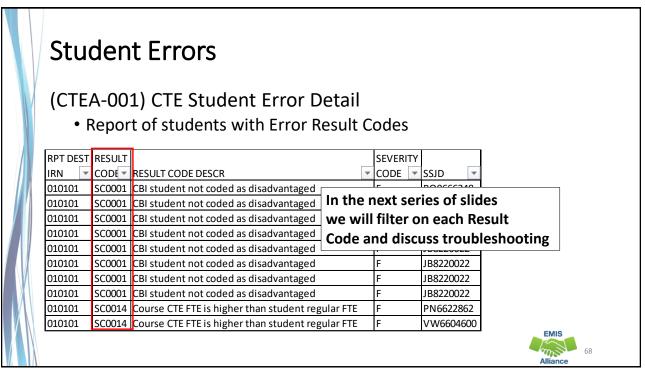


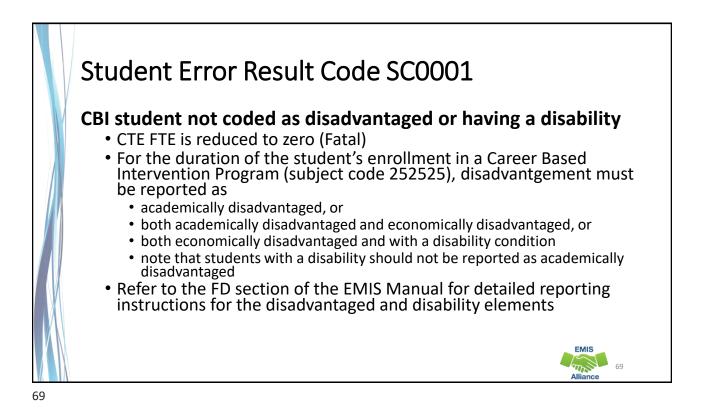


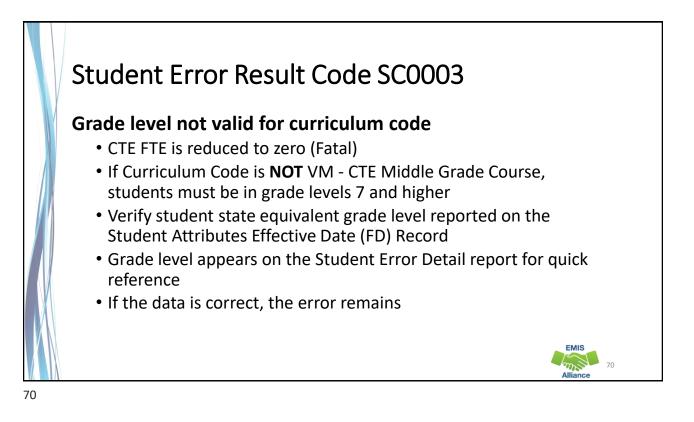


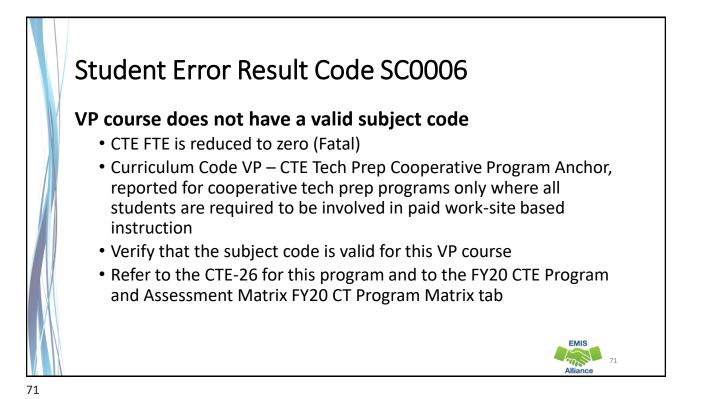


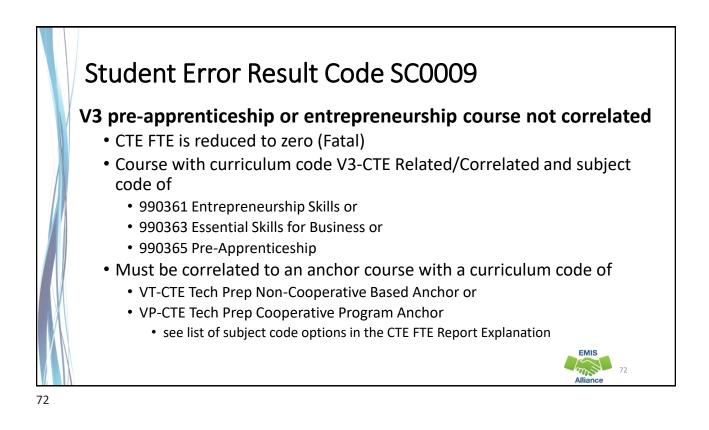


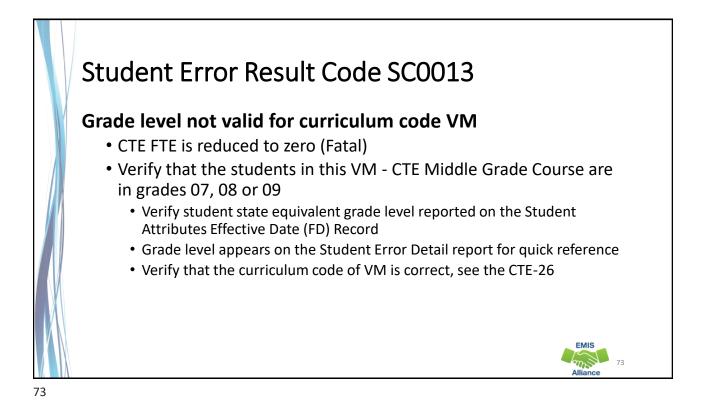


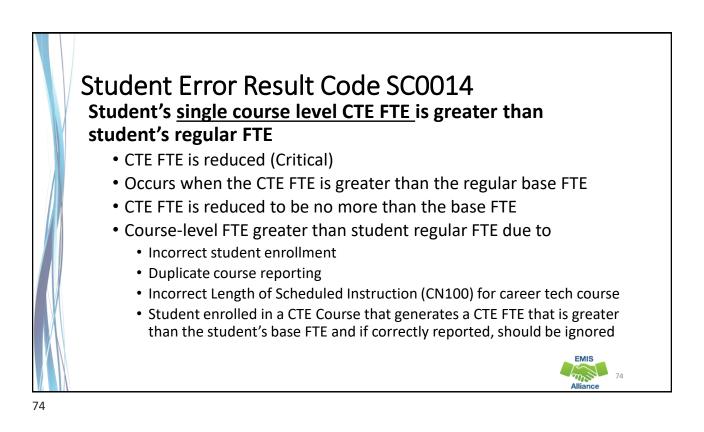


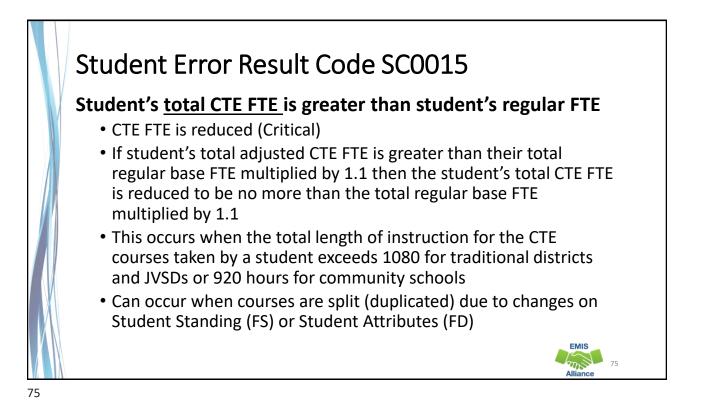


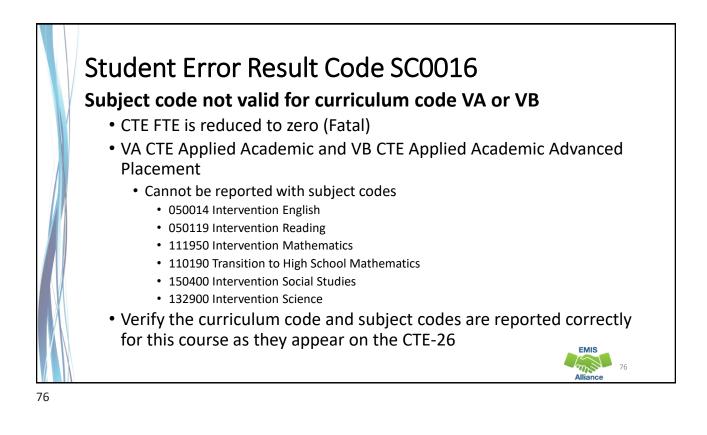


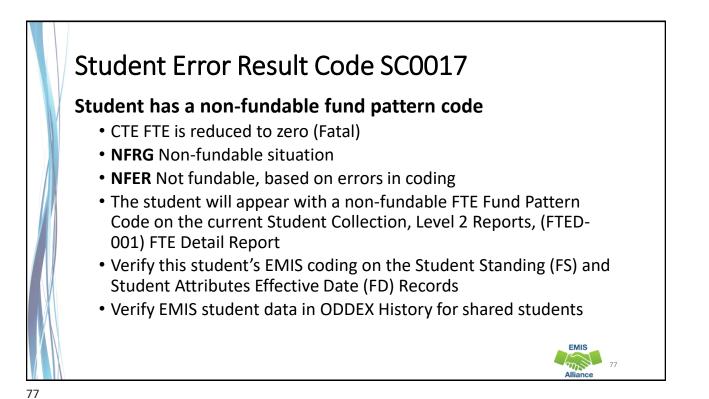










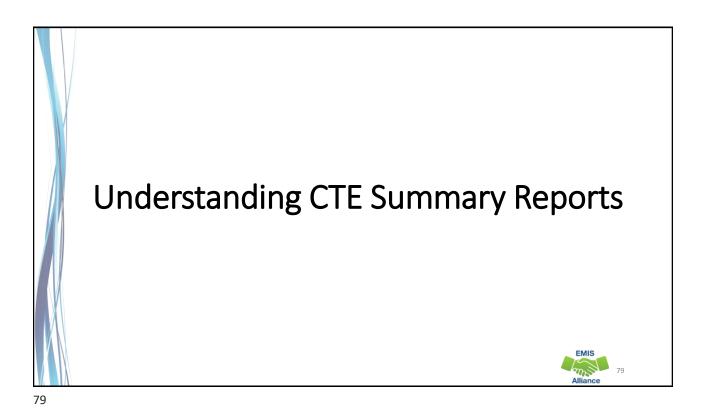


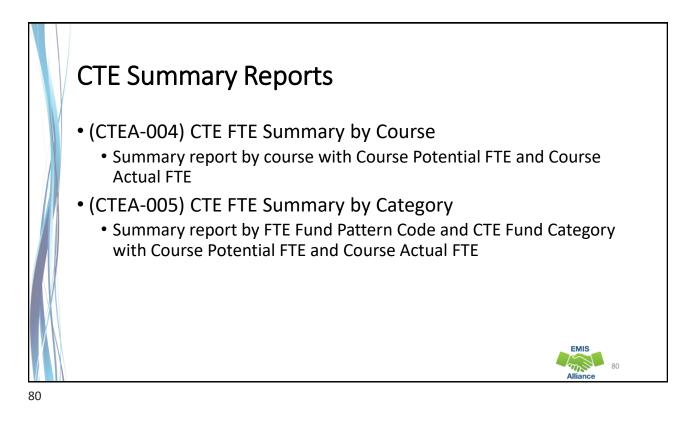


Resolving CTE FTE errors can require data correction and can sometimes require contacting the Office of Career Tech or the ODE EMIS Office

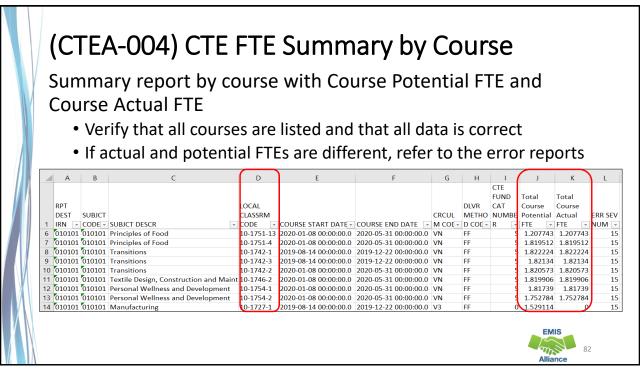
- Are you using the CTE FTE Report Explanation to understand the errors?
- Does the EMIS data align with the CTE-26 and the CTE Program and Assessment Matrix?
- Are you submitting updated EMIS data as changes are made?

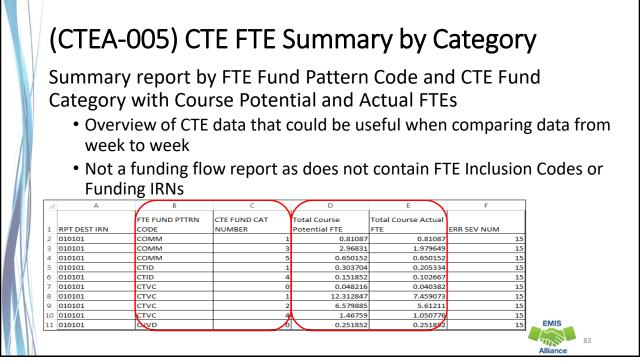


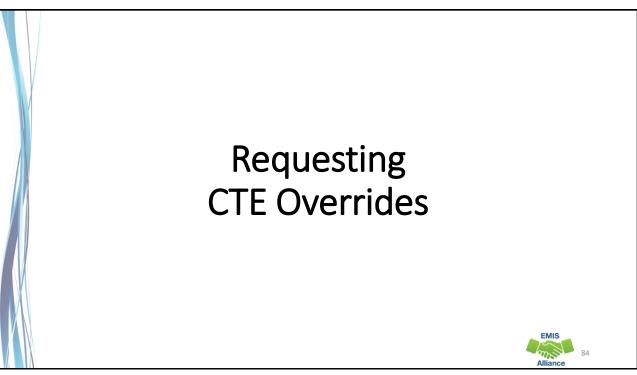




(CTEA-000) CTE FTE Detail0	Microsoft Excel	100 KB	No	1,269 KB	93%
(CTEA-001) CTE Student Er0	Microsoft Exce From	h the Staf	fand	Course Co	llectio
(CTEA-002) CTE Course Err0	15 05			en the CTE	
(CTEA-003) CTE Staff Erro04	Mr. A.F.	mary rep			
(CTEA-004) CTE FTE Summ	Microsoft Excer	чко	NO	27 KD	00 /0
(CTEA-005) CTE FTE Summ	Microsoft Excel	1 KB	No	1 KB	61%
(CTEA-006) CTE Approved	Microsoft Excel	8 KB	No	107 KB	94%
(CTEA-007) CTE FTE Daily 0	Microsoft Excel	1 KB	No	2 KB	72%
(CTEA-008) CTE FTE Daily 0	Microsoft Excel	1 KB	No	4 KB	84%
CTEA-009) CTE FTE Daily 0	Microsoft Excel	1 KB	No	5 KB	87%



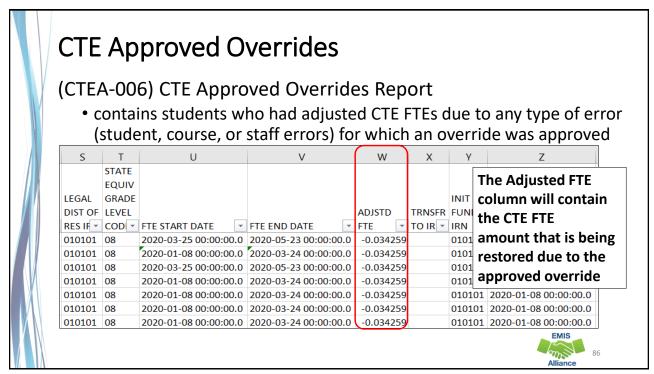




EMIS

CTE Overrides

- When CTE EMIS data is correct and CTE errors are generated, sometimes it is appropriate to request an override
- Once an override is approved, a CTE Approved Override Report will be generated in the Staff and Course (L) Collection Level 2 Reports
- The approved override will restore the CTE FTE for students affected by the error and the error will no longer appear in a CTE error report



Office of Career Tech

- To contact the Office of Career Tech, districts should call the main number (877-644-6338) and ask for a Career Technical Education Data Manager
- Some instances where districts should contact the Office of Career Tech
 - Career Technical Overrides
 - CTE-26 approval process
- Questions pertaining to CTE Accountability/CTE Report Card should be sent to accountability@education.ohio.gov

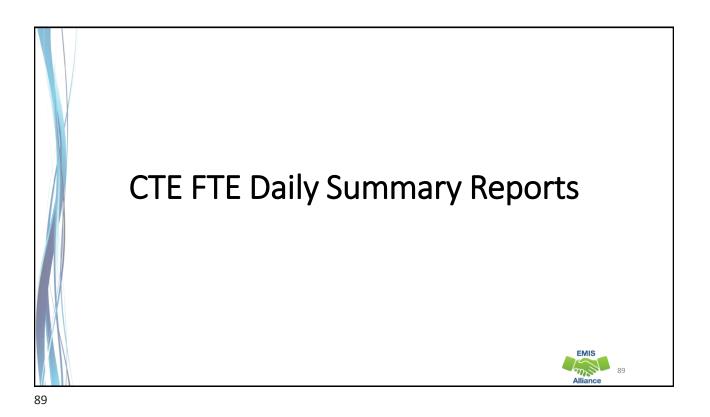
Quick Check

CTE overrides are sometimes necessary to allow CTE programs to be funded correctly. An override request can sometimes take a considerable amount of time to process. Submitting override requests as early as possible is recommended.

- Have you identified an issue that may require a CTE override?
- Have you contacted the Office of Career Tech to request an override?
- Did you check to see that an (CTEA-006) CTE Approved Overrides Report was received?



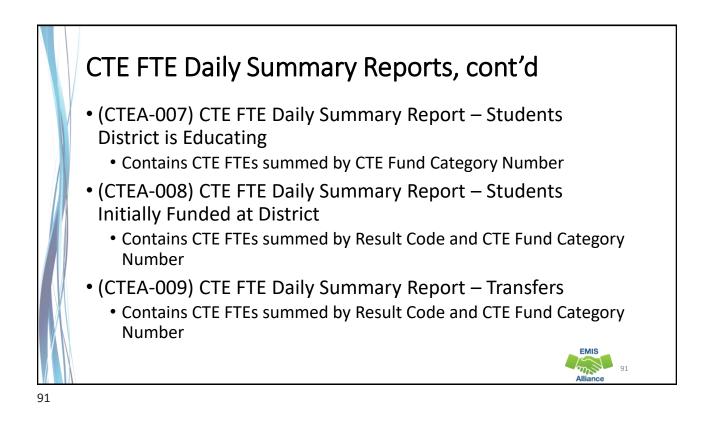
EMIS



CTE FTE Daily Summary Reports

- Contain student CTE FTEs calculated from EMIS data that was processed on ten specific dates
- Should be reviewed often to identify fluctuations in the amount of CTE FTEs being generated from specific submissions
- Are separated by educating/funding situations which can be tied back to the CTE FTE Detail Report
- Contain result codes that are not an indication of an error but rather identify student education/funding situations

EMIS



CTE FTE Run Dates

- All three daily summary reports contain the same 10 Run Date Columns
- Most recent CTE FTEs are to the left and prior CTE FTEs are to the right

			K	L	M	N	0	Р	Q
								TWO	
			THIRD	FOURTH	WEEK	TWO WEEK	MONTH	MONTH	
LATEST	PRIOR RUN	SEC PRIOR	PRIOR RUN						
RUN DATE-	DATE-	RUN DATE-	DATE-	DATE-	DATE-	DATE-	DATE-	DATE-	THIRTY DAY
02/12/2020	02/11/2020	02/09/2020	02/07/2020	02/06/2020	02/04/2020	01/29/2020	01/13/2020	12/13/2019	AVG
86.791793	86.791793	43.808156	86.658135	86.658135	86.658135	86.658135	86.658135	87.398331	86.679549
18.808156	18.808156	19.808156	18.808156	18.808156	18.808156	18.808156	18.808156	19.133916	18.808156
0	0	0	0	0	0	0	0	0	0
5.793675	5.793675	5.793675	5.793675	5.793675	5.793675	5.695526	5.36219	5.535159	5.669832
0.618055	0.618055	0.618055	0.618055	0.618055	0.618055	0.618055	0.618055	0.467392	0.618055
2.642087	2.642087	2.642087	2.642087	2.642087	2.642087	2.674336	2.630984	2.437914	2.660508
0.483501	0.43587	0.43587	0.43587	0.43587	0.43587	0.43587	0	0	0.4402
0.097248	0.097248	0.097248	0.097248	0.097248	0.097248	0.097248	0.097248	0.097248	0.097248
0.057806	0.057806	0.057806	0.057806	0.057806	0.057806	0.057806	0.057806	0	0.057806

Н	I	J	К	L	М	N	0	Р	0
								TWO	
			THIRD	FOURTH	WEEK	TWO WEEK	MONTH	MONTH	
LATEST	PRIOR RUN	SEC PRIOR	PRIOR RUN	PRIOR RUN	PRIOR RUN	PRIOR RUN	PRIOR RUN	PRIOR RUN	
RUN DATE-	DATE-	RUN DATE-	DATE-	DATE-	DATE-	DATE-	DATE-	DATE-	THIRTY DAY
		02/09/2020							AVG
86.791793		43.808156							
18.808156		<u> </u>					ect the b	lank cel	ls below t
0	10	0	0	0				s and so	lect Auto
5,793675	5.793675	5,793675	5,793675	5,793675	5,793675			s and se	
0.618055	0.618055	0.618055	0.618055	0.618055	0.618055	from	the Form	nulas tab) to
2.642087	2.642087	2.642087	2.642087	2.642087	2.642087		:I f :		
0.483501	0.43587	0.43587	0.43587	0.43587	0.43587	more	easily fi	ηα πάετι	lations
0.09/1248	0.097248	0.097248	0.097248	0.097248	0.097248	0.097240	<u>ο οοτοιο</u> 5 · 👌 · 🖻 Σ	0 007240	
	•	n CTE FT d and su			B	0.05 FILE 0.32 fx 3.22 Insert Function		PAGE LAYOUT FO	RMULAS DATA REV
	0	0	0	0	0			Function Library	
0	0		0	0		010	* E 🗙 💡	f_x =SUM(Q2:0	29)
0.116666			0.116666	0.116666	-		0.116666	0.116666	0.116666
	0.110000	0.110000	0.110000	118.77273			117.60518	118.41333	

Error Severity Codes

Error Severity looks at the Thirty Day Average value and compares it to the value from the Latest Run to draw attention to differences that may be of concern. You can miss this if you don't look often.

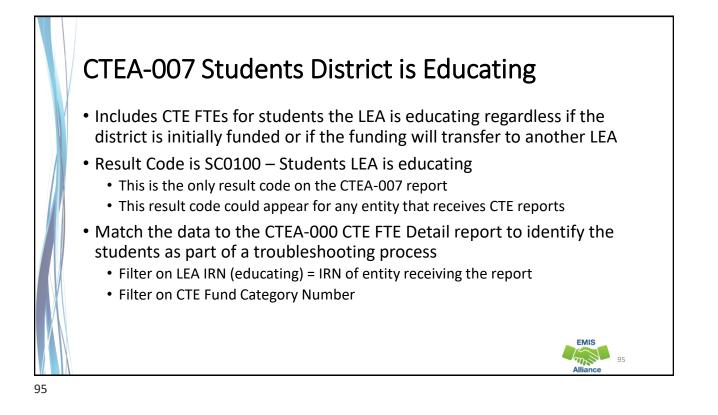
Old I Scoll District is initially funded - no transfer The Fatal (F) in the first line indicates a drop from the Thirty Day Average value to zero				CTEA-008 5 Y 386.382531 Critical (C) indicates a decrease of 10% or more (but not to zero) in the Latest Run					386.38253
010101	w		District is initially funded - no transfer	CTEA-008	4		Y	502.269293	386.38253
010101	w	SC0110	District is initially funded - no transfer	CTEA-008	3		Y	112.475788	119.65508
010101	c 🔪	SC0110	District is initially funded - no transfer	CTEA-008	2		¥	100.061703	123.6842
010101	F	SC0110	District is initially funded - no transfer	CTEA-008	1		Y	- 0	214.44399
IRN	CODE	CODE	RESULT CODE DESCR	CODE	NUMBER	NAME	ACTIVE FLAG	LATEST RUN	CTHIRTY DAY AV
DEST	SEV	RESULT		REC TYPE	CAT	SHORT			r
RPT	ERR			LEVEL 2	CTE FUND	ITC			C C

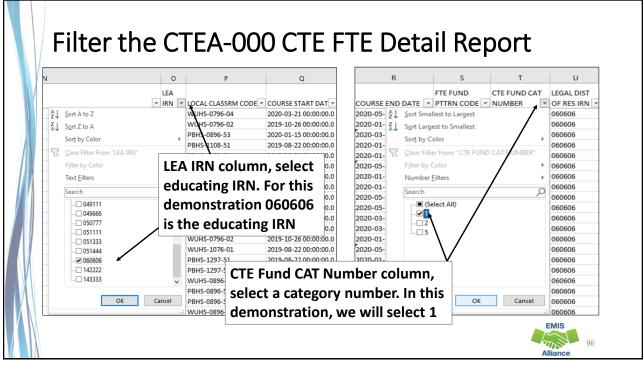
Warning (W) indicates a decrease of 5% to 10% but not to zero or an increase of 20% or more




EMIS

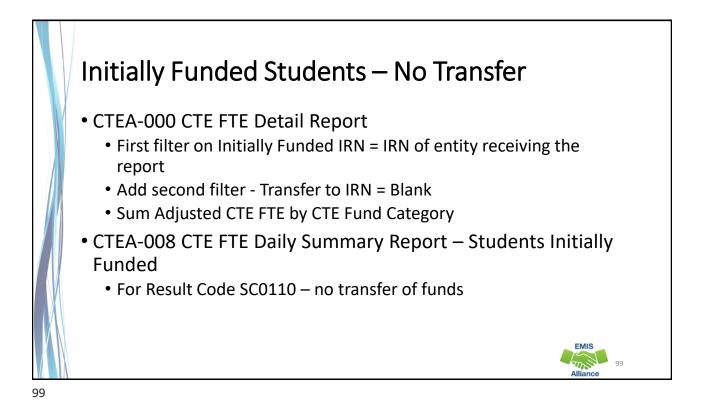
Alliance

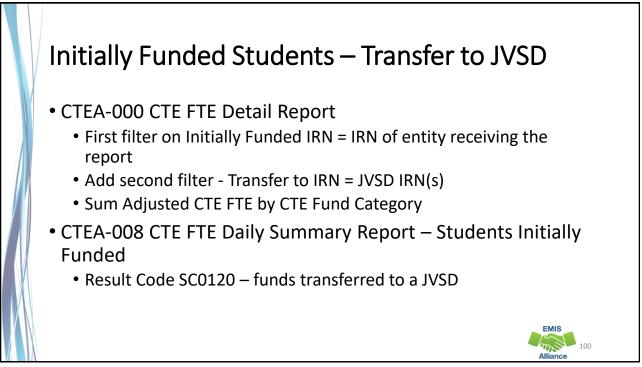


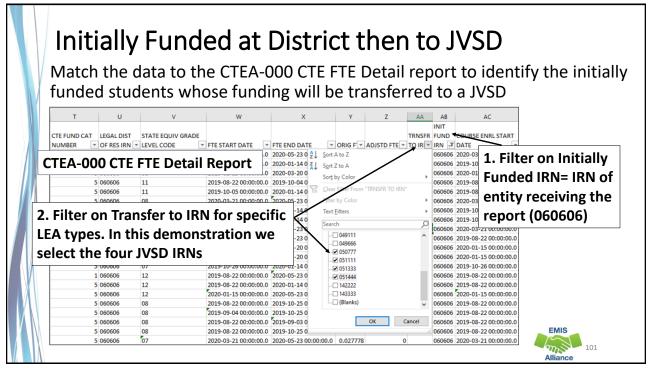





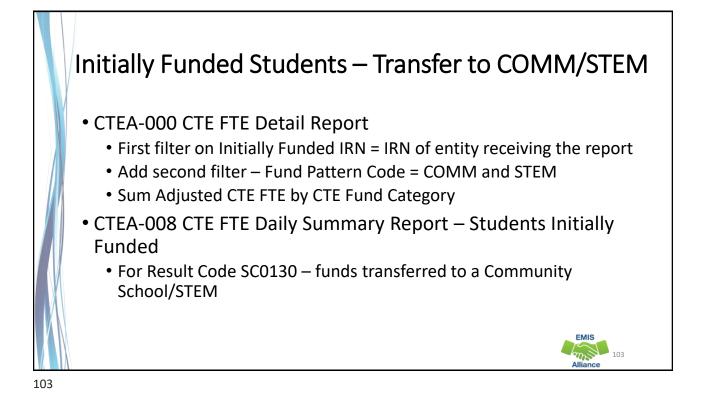
<section-header><list-item><list-item><list-item><list-item><list-item><list-item>

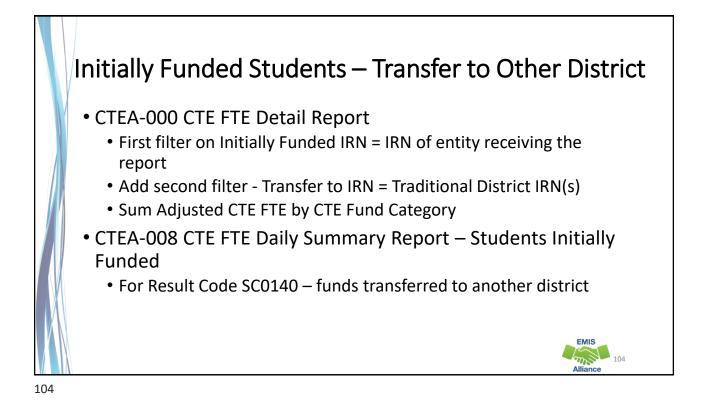


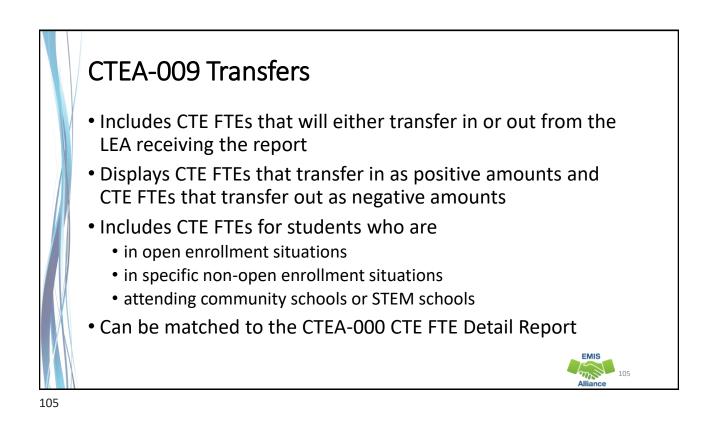








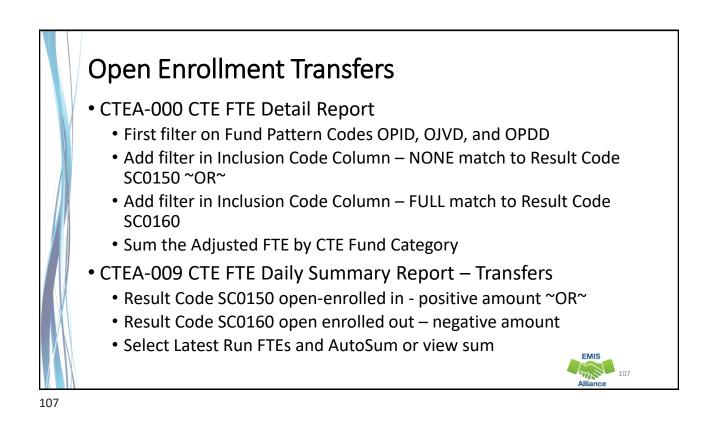


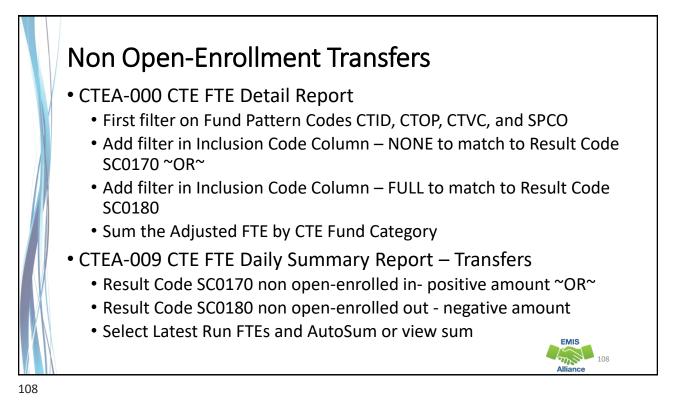


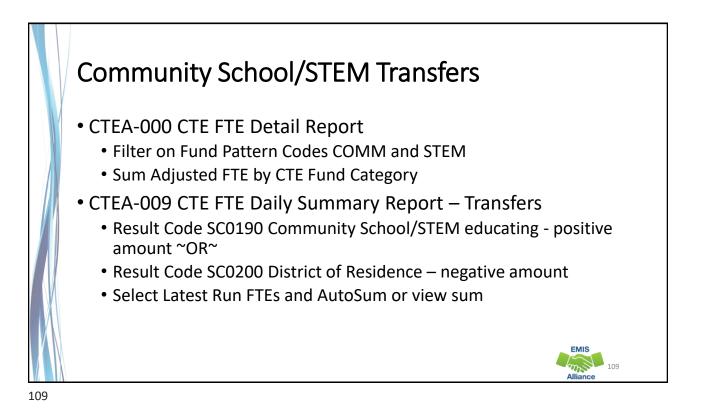
Result Codes

- SC0150 Open-enrolled in, initially funded elsewhere and funding transferred to educating LEA (positive amount)
- SC0160 Open-enrolled out, initially funded then funding is transferred to the educating LEA (negative amount)
- SC0170 Non open-enrolled in, initially funded elsewhere then funding is transferred to educating LEA (positive amount)
- SC0180 Non open-enrolled out, initially funded then funding is transferred to the educating LEA (negative amount)
- SC0190 Community School/STEM educating, funding transferred in (positive amount)
- SC0200 Resident student at Community School/STEM, funding transferred (negative amount)











CTE FTE Daily Summary Reports are helpful to identify fluctuations in CTE FTEs that could affect funding. They can also be used to follow the flow of CTE funding based on student situations.

- Are you checking the Daily Summary reports often to avoid any negative impacts on CTE funding?
- Can you identify individual students in the Daily Summary reports by filtering the CTE FTE Detail Report?
- Are you sharing these reports with others in your district?

EMIS 111

Summary

- CTE reports contain data to verify and issues to correct
- The troubleshooting process requires interaction between the CTE FTE Detail Report and the error reports
- Use the CTE FTE Summary Reports to verify data and to compare data from previous versions of the reports
- Confirm that corrections have been made in the source system and that new EMIS data has been submitted in order for CTE reports to be updated

