

The Ohio Department of Education funds development of EMIS training materials as part of the EMIS Alliance grant. There is an expectation that ITCs will utilize these materials in training provided to your districts. That said, there are restrictions on use of the EMIS Alliance materials as follows: Materials developed as part of the EMIS Alliance program must be provided <u>at no cost</u> to your training participants. If you utilize the EMIS Alliance training materials – in whole or in part – you must <u>not</u> charge participants a fee to attend the class where the materials are used. Likewise, you may <u>not</u> use the materials or any portion thereof in any event where a fee is charged to attend. Exceptions must be approved in writing by the Department of Education in advance of scheduling/promoting any event which may violate these restrictions.

Questions regarding appropriate use of EMIS Alliance materials, or requests for exception to the restrictions noted above, should be directed to Melissa Hennon [Melissa.Hennon@education.ohio.gov].



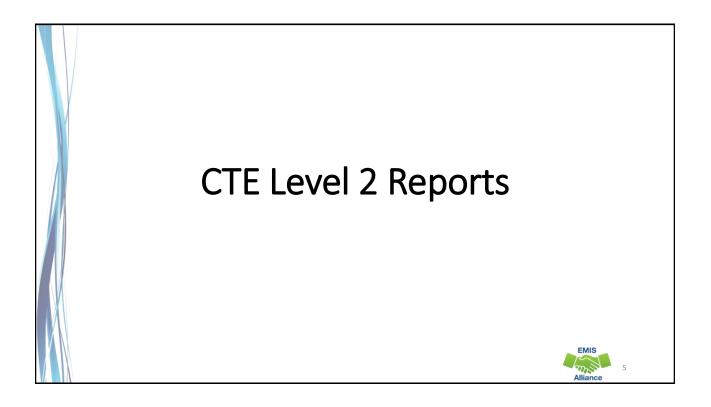
EMIS

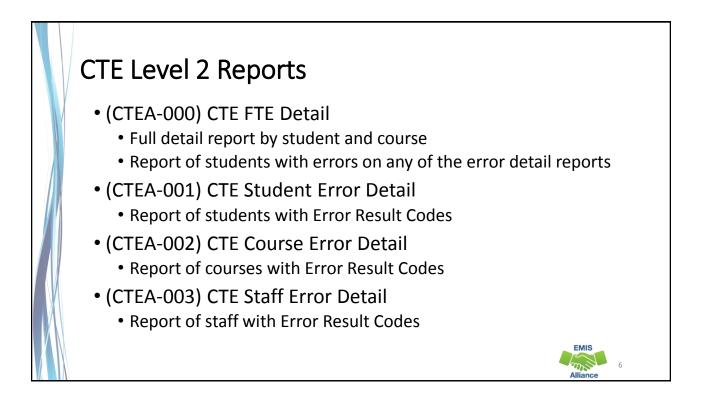
Overview

CTE reports are generated for Local Education Agencies (LEAs) who have students reported with CTE EMIS data. CTE program funding is generated through CTE FTEs which are part of the CTE reports. This presentation will provide data verification and error resolution guidance.

Outline

- CTE Level 2 Reports
- Accessing and Formatting Level 2 CTE Reports
- Understanding the CTE FTE Detail Report
- Connecting the CTE FTE Detail Report and the CTE Error Detail Reports
- Troubleshooting the CTE Error Detail Reports
- Understanding the CTE Summary Reports
- Requesting CTE Overrides
- CTE FTE Daily Summary Reports



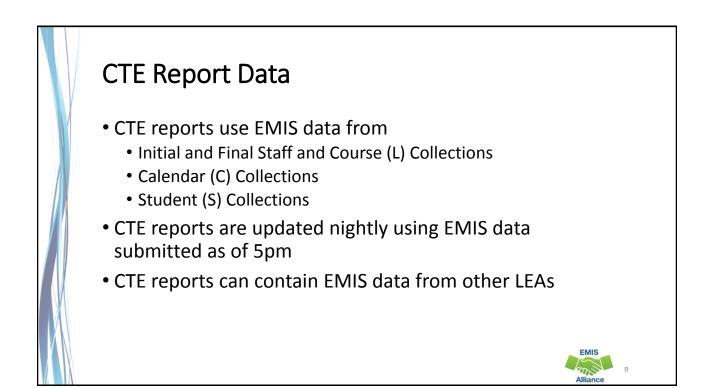


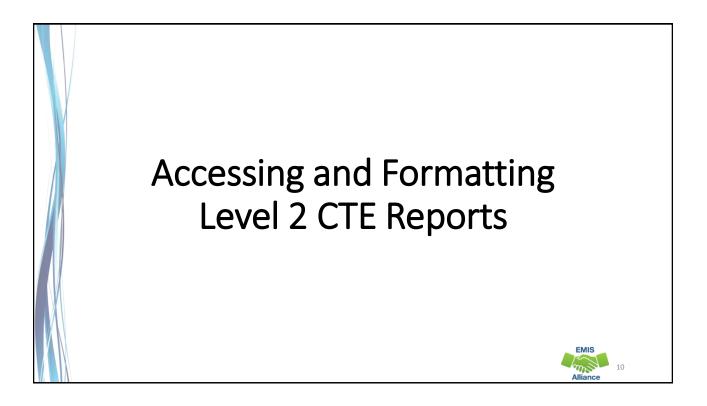
<section-header><list-item><list-item><list-item><list-item><list-item><list-item>

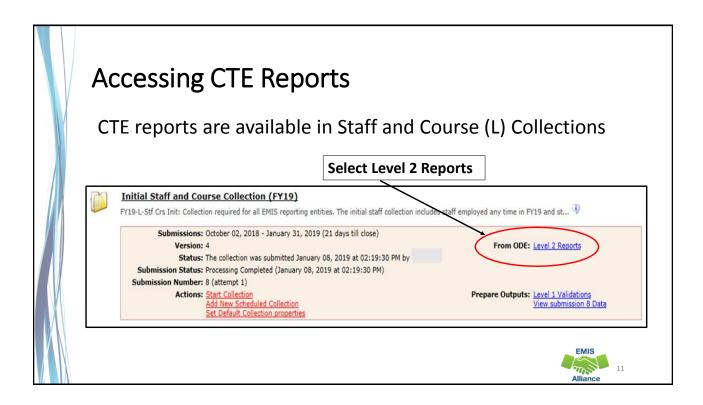


- (CTEA-007) CTE FTE Daily Summary Report Students District is Educating
 - Contains CTE FTEs summed by CTE Fund Category Number
- (CTEA-008) CTE FTE Daily Summary Report Students Initially Funded at District
 - Contains CTE FTEs summed by Result Code and CTE Fund Category Number
- (CTEA-009) CTE FTE Daily Summary Report Transfers
 - Contains CTE FTEs summed by Result Code and CTE Fund Category Number

EMIS







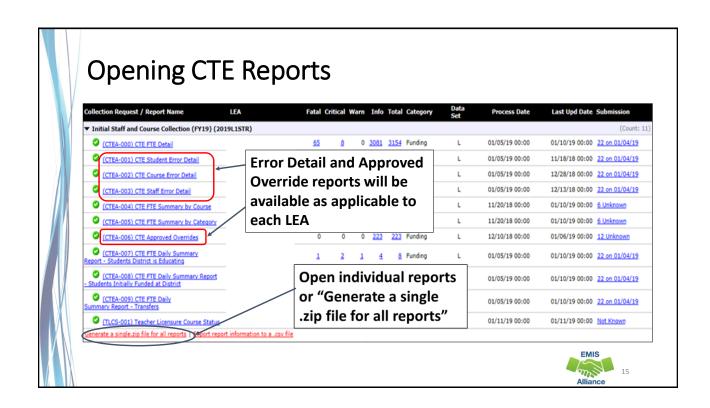
Accessing CTE Reports, cont'd
ollection Requests Collection Status Submissions Progress Reports Archives Preferences Data Sources Idention Requests Summary > Level 2 Reports Data Sources
The Level 2 Reports link will take you to the Reports tab and to Level 2 Reports to Level 2 Reports to Level 2 Reports te the list of Level 2 reports matching these criteria. To see the option to <i>Generate a single .a</i> the Category (and select a single LEA).
Filter Options LEA: V Collection Request: FY19-L-Stf Crs Init V Data Set: All V School Year: All V LEA IRN: Show closed collections Last Activity Within: All V Category: All Processed on or after: (mm/dd/yyyy) Last Updated on or after: (mm/dd/yyyy) With Data Only: Exclude reports with 0 rows Report Name includes: Display Options
Group By: Collection Request CLEA CLEVEL 2 Report Category Data Set None File Format: CSV HTML
Select "Show Reports"

Dates

- Process date when the report was last run for the entire state
- Last Updated date when report was updated with data that added, changed or removed rows
- Submission when LEA submitted data

Category	Data Set	Process Date	Last Upd Date	Submission
				(Count: 1
Funding	L	01/05/19 00:00	01/10/19 00:00	22 on 01/04/19
Funding	L	01/05/19 00:00	11/18/18 00:00	22 on 01/04/19
Funding	L	01/05/19 00:00	12/28/18 00:00	22 on 01/04/19
Funding	L	01/05/19 00:00	12/13/18 00:00	22 on 01/04/19

Select a full report	or a sub repo	ort by erro	or sev	verity		
Collection Request / Report Name	LEA			ritical Warn	Info	Total
▼ Initial Staff and Course Collectio	n (FY19) (2019L1STR)					
(CTEA-000) CTE FTE Detail	Full reports		<u>65</u>	<u>8</u> 0	<u>3081</u>	<u>3154</u>
(CTEA-001) CTE Student Error I	<u>Detail</u>		2	0 0	0	2
(CTEA-002) CTE Course Error D	etail		<u>11</u>	0 0	0	<u>11</u>
(CTEA-003) CTE Staff Error Detail	ail		9	0 0	0	<u>9</u>
(CTEA-004) CTE FTE Summary	by Course	Sub repor	ts 0	0 0	<u>184</u>	<u>184</u>
(CTEA-005) CTE FTE Summary	by Category		0	0 0	<u>184</u>	<u>184</u>



•	E Detail R	epor	t			
From the Level 2 I FTE Detail Report	Reports scre	en or t	the Z	IP file, c	pen	the CTE
CTEA-000) CTE FTE Detail0	Microsoft Excel	100 KB	No	1,269 KB	93%	1/12/2019 12:51 PM
(CTEA-001) CTE Student Er0	Microsoft Excel	1 KB	No	1 KB	60%	1/12/2019 12:51 PM
(CTEA-002) CTE Course Err0	Microsoft Excel	1 KB	No	2 KB	80%	1/12/2019 12:51 PM
(CTEA-003) CTE Staff Erro04	Microsoft Excel	1 KB	No	3 KB	84%	1/12/2019 12:51 PM
(CTEA-004) CTE FTE Summ	Microsoft Excel	4 KB	No	27 KB	88%	1/12/2019 12:51 PM
(CTEA-005) CTE FTE Summ	Microsoft Excel	1 KB	No	1 KB	61%	1/12/2019 12:51 PM
(CTEA-006) CTE Approved	Microsoft Excel	8 KB	No	107 KB	94%	1/12/2019 12:51 PM
(CTEA-007) CTE FTE Daily 0	Microsoft Excel	1 KB	No	2 KB	72%	1/12/2019 12:51 PM
(CTEA-008) CTE FTE Daily 0	Microsoft Excel	1 KB	No	4 KB	84%	1/12/2019 12:51 PM
a (CILA-000) CILITE Daily 0		1 KB	No	5 KB	87%	1/12/2019 12:51 PM

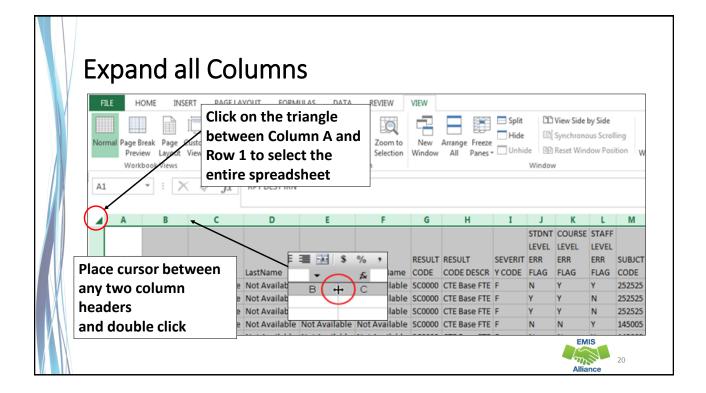
Formatting the CTE FTE Detail Report

The next series of slides will demonstrate these Excel basics

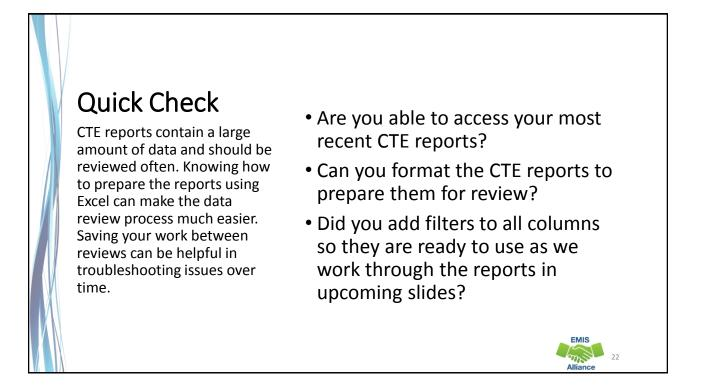
- Wrap text header row
- Freeze top row
- Expand all columns
- View formatted report with default sort
- Apply filters

		•						WC									
		HOME I	NSERT	PAGE LAYO	UT FOF	RMULAS	DATA	REVIEW	VIEW								
	- Xc		Calibri		11 - A	· _ =	= =	87- 🕞	Wrap Text	T	lext	Tho	n fra	om th	•		Bad
	aste					ام م ما		住住 目	Merge & Co	enter +	5 . 96 ,				-		Explana
	- P	100000	Irst s	elect	the	nead	er	and a second second		15	Numbe		ne ta	ıb sel	ect		
-]	cipoc	naro r	ow b	v clic	king	on		Alignment		54	NUMDe		rap T	ovt"			
1	1	7		•	•							vv	apı	СЛІ			
		/ t	ne ni	impe	er "1"	•	_										
		В	C	D	E	F	G	н	I	J	К	L	М	N	0	P	Q
	RAT DES	-			FirstNam			RESULT	SEVERITY	STDNT	COURSE	STAFF	SUBJCT	SUBJCT		LOCAL	COURSE
1	RPI DES	SSID	EmisId	e	PITSUNAM	ame	CODE	DESCR	CODE		ERR FLAG	10000	1000	DESCR	LEA IRN	CODE	DATE
2	010101				Not Avail			CTE Base		N	Y	Y	252525	Career Ba		CSHS-CBI	
з	010101	RC282821	Not Avail	Not Avail	Not Avail	Not Avai	I. SC0000	CTE Base	F	Y	Y	N	252525	Career Ba	222222	CSHS-CBI	- 2017-08
4	010101	RM94282	Not Avail	Not Avail	Not Avail	Not Avai	I. SC0000	CTE Base	F	Y	Y	N	252525	Career Ba	222222	CSHS-CBI	- 2017-08
5	010101	SK775068	Not Avail	Not Avail	Not Avail	Not Avai	I. SC0000	CTE Base	F	N	N	Y	145005	Informat	010101	MMHS-70	5 2017-08
6	010101	UA22207	2 Not Avail	Not Avail	Not Avail	Not Avai	I. SC0000	CTE Base	F	N	N	Y	145005	Informat	010101	MMHS-70	5 2017-08
7	010101	TY629752	Not Avail	Not Avail	Not Avail	Not Avai	I. SC0000	CTE Base	F	N	N	Y	145005	Informat	010101	MMHS-7	5 2017-08
8	010101	TY590767	Not Avail	Not Avail	Not Avail	Not Avai	I. SC0000	CTE Base	F	N	N	Y	145005	Informat	010101	MMHS-76	5 2017-08
9	010101	SV297145	Not Avail	Not Avail	Not Avail	Not Avai	I. SC0000	CTE Base	F	N	N	Y	990364	Career Co	010101	MMHS-V	2017-08
10	010101	SV222742	Not Avail	Not Avail	Not Avail	Not Avai	I. SC0000	CTE Base	F	N	N	Y	990364	Career Co	010101	MMHS-V	2017-08
	010101			Not Avail		Not Aug	I. SC0000	CTE Base	E	N	N	v	990364	Career Co	010101	MMHS-V	1 2017-08

Er	00-	zo Ton	Po											
		ze Top	NU					\frown						
		e "View"	PAGE LAYO	✓ Form		DATA	REVIEW Zoom to Selection	VIEW	Afrange	Freeze	lide 🗈		oy Side us Scrolling low Position	Swite
tab		• : X V	fx R	Show	N	Zo	om		-	Kee			ible while the	
1.1	-	select "Fre s" and "Fre		/	-	9	Н	I		Kee the	rest of the w	w visible wh vorksheet.	ile scrolling t	hrough
		s and Fro Row"	CCZC	FirstNam	MiddleN	RESULT	RESULT	SEVERITY	STDNT	Kee	eze First <u>Co</u> p the first co ough the rest	olumn visibl	e while scroll ksheet،	ing
1 IRI		SSID EmisId	e	e	ame	CODE	DESCR	CODE		G ERR FLAG	G ERR FLAG		DESCR	LEA IRN
		RQ346751 Not Avai					CTE Base		N	Y	Y	252525	Career Ba	
		RC282821 Not Avai RM942821 Not Avai					CTE Base		Y	Y	N	252525 252525	Career Ba	
		SK775068 Not Avai					CTE Base		Y N	r N	Y	145005	Informati	
		UA222072 Not Avai					CTE Base		N	N	Y	145005	Informati	
7 01	0101	TY629752! Not Avai	il: Not Avail	Not Avail	Not Avail	SC0000	CTE Base	F	N	N	Y	145005	Informati	010101
8 01	0101	TV590767 Not Avai	il: Not Avail	Not Avail	Not Avail	SC0000	CTE Base	F	N	N	Y	145005	Informati	010101
												E	MIS	



1	LE HO	INSE INSE	RT PAGE L	AYOUT FORMUL	LAS DAT	A REVIEW	VIEW				
6					Connections	ĝ↓ Z A	KC KC			7 -	
Fr	mF		"Data"		roperties	100 C 100 C	ter		t to Flas	h Rem	ove D
Ac	533			100	dit Links	0* ···	A V	dvanced Colu	imns Fill	Dupli	cates Valid
	ch	oose "F	ilter"	Conne	ctions	Solt	& Filter				
A	1	• : ×	√ fx	RPT DEST IRN							
											1000
1	A	В	C	D	E	F	G	Н	I	J	K
4	A	B	с	D	E	F	G	н	I	1000	COURSE
-		B	c			F			I	LEVEL	COURSE LEVEL
	RPT DEST		[Filters will	be		RESULT	RESULT	I SEVERIT	LEVEL ERR	COURSE LEVEL ERR
1	RPT DEST	ssid 💌	Emisld	Filters will available to	be D	• MiddleNam •	RESULT	RESULT CODE DESC -	Y COD -	LEVEL ERR FLAC -	COURSE LEVEL ERR
1 2 3	RPT DEST IRN 💌	ssid 💌	[Filters will	be D		RESULT CODE - SC0000	RESULT CODE DESC - CTE Base FTE	Y COD 🛩 F	LEVEL ERR	COURSE LEVEL ERR
	RPT DEST IRN 💌 1 010101 I 010101 I	SSID • RQ3467518 RC2828211	Emisld Not Availab Not Availab	Filters will available to	be D ach	• MiddleNam • e Not Ava ilable	RESULT COTE - SC0000 SC0000	RESULT CODE DESC ¥ CTE Base FTE CTE Base FTE	Y COD ¥ F F	LEVEL ERR FLAC * N	COURSE LEVEL ERR FLAG • Y



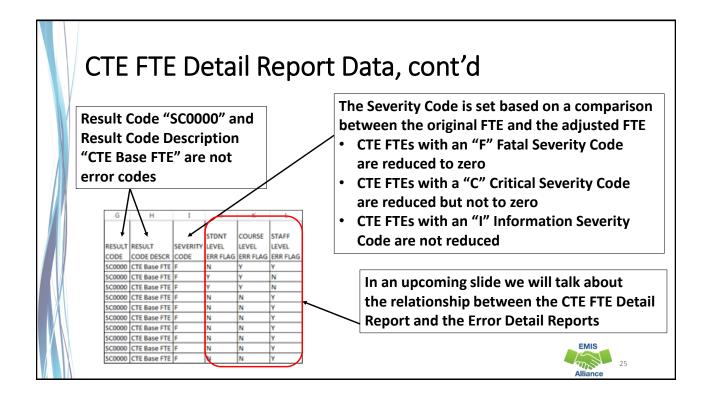
Understanding the CTE FTE Detail Report

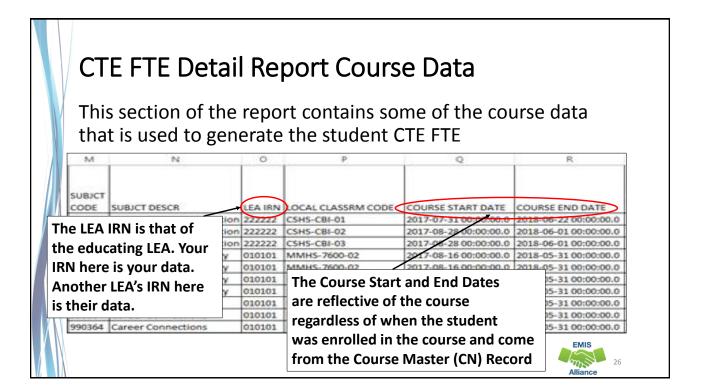
CTE FTE Detail Report Data

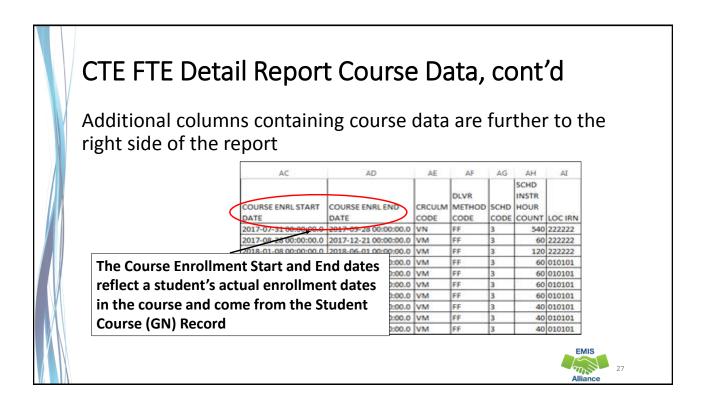
Contains rows of CTE data by student and CTE course in which they are enrolled

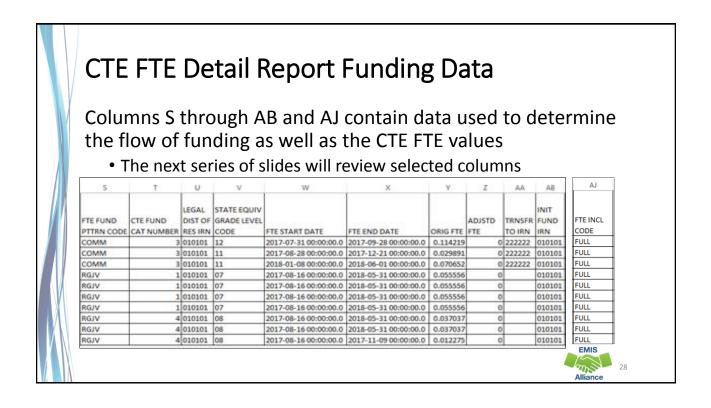
• Students with changes to their Student Standing (FS) and/or Student Attributes Date Effective (FD) Records can have multiple rows of data on the CTE FTE Detail Report

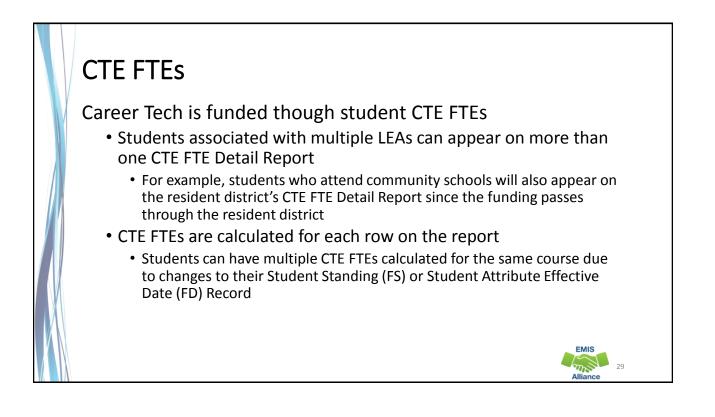
[/]	4	A	8	c	D	E	F
The first column contains		RPT DEST					
the IRN of the LEA	۴.		SSID	Emistd	LastName	FirstName	MiddleName
	2	010101	RQ3467518	Not Available	Not Available	Not Available	
receiving the report	P.,	010101	RC2828211				
receiving the report	1	010101	RM9428211		Not Available		
	5	010101	SK7750684	Not Available	Not Available	Not Available	Not Available
	6	010101	UA2220725	Not Available	Not Available	Not Available	Not Available
	7	010101	TY6297529	Not Available	Not Available	Not Available	Not Available
	8	010101	TY5907678	Not Available	Not Available	Not Available	Not Available
	9	010101	SV2971456	Not Available	Not Available	Not Available	Not Available
	10	010101	SV2227421	Not Available	Not Available	Not Available	Not Available
	11	010101	SV2677794	Not Available	Not Available	Not Available	Not Available
							Allian











• FTE Fund Patterns • FTE Fund Pattern Codes (Column S)

- Indicate how the funds will flow for that specific CTE FTE row
 - Examples, RGJV, JVNR, OJVR, etc.
- Initially Funded IRN (Column AB)
 - CTE FTE funding initially goes to this IRN
- Transferred to IRN (Column AA)
 - CTE FTE funding will be transferred to this IRN
 - When blank, the funding goes to the Initially Funded IRN

EMIS

32

Inclusion Codes

- Inclusion Codes (Column AJ) indicate where the CTE FTE will be counted
 - FULL included in the ADM of the LEA receiving the report
 - NONE not included in the ADM of the LEA receiving the report
- Inclusion codes can be confusing as to where the ADM is actually counting
 - Example, the Inclusion Code is set to FULL for COMM students for both the district of residence and the community school

CTE Categories, Subject Codes, and Programs

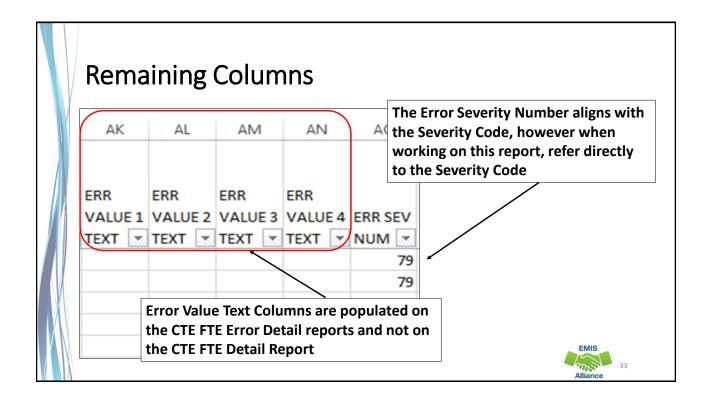
Category 1: WFD in Agriculture and Environmental Systems, Construction Technologies, Engineering and Science Technologies, Finance, Health Science, Information Technology and Manufacturing Technologies

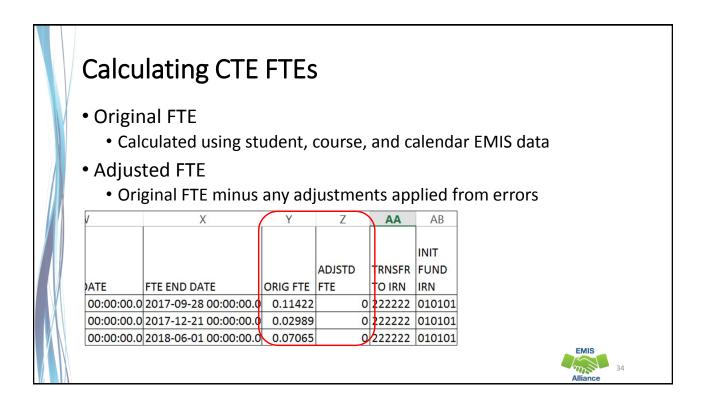
Category 2: WFD in Business Administration, Hospitality and Tourism, Human Services, Law and Public Safety, Transportation Systems and Arts and Communications

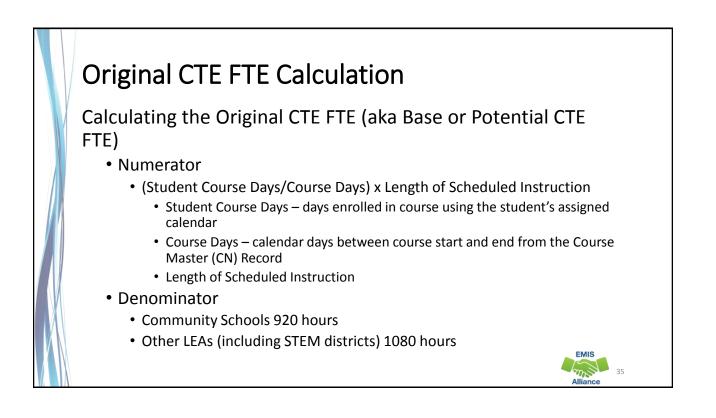
Category 3: Career Based Intervention Programs

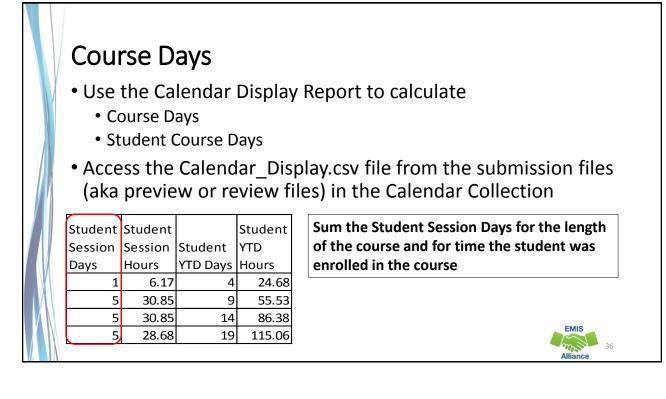
Category 4: WFD in Education and Training, marketing, WFD in Academics, Public Administration and Career Development

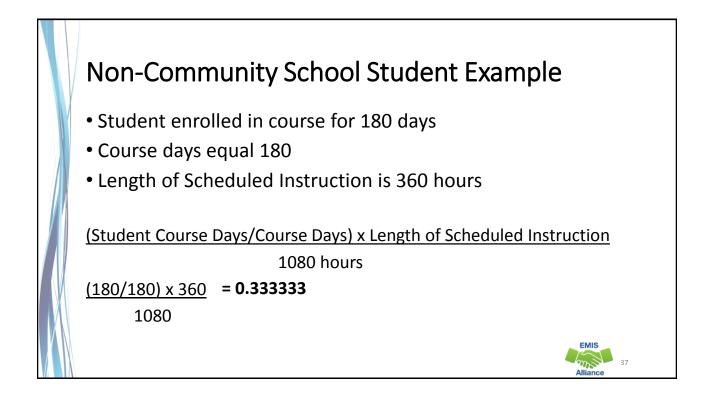
Category 5: Family and Consumer Science Programs

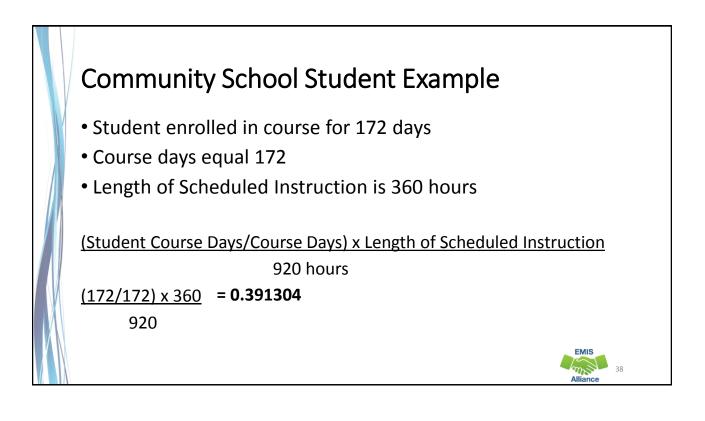










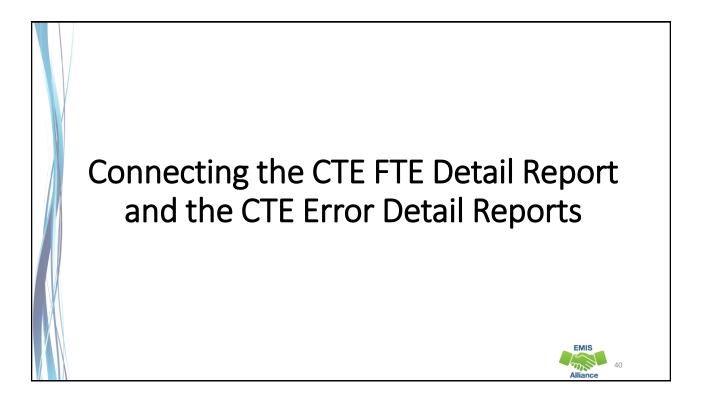


Quick Check

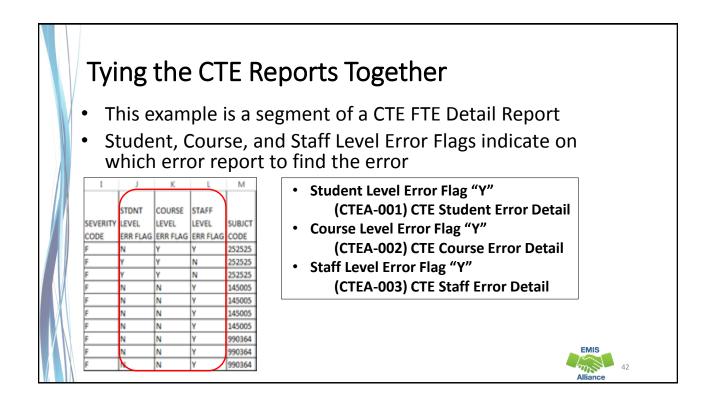
The CTE FTE Detail Report contains data that should be verified. Errors should be corrected when possible. Review all of the data for accuracy and completeness.

- Are all of your approved CTE program students appearing on the report?
- Are the CTE FTEs being calculated correctly?
- Can you confirm that the CTE FTE funding IRNs and FTE Fund Source codes are correct?





6) (C)	EA-000) CTE FTE Detail0	Micro From the	Staff and Co	ourse Colle	ction
Allowed 4	EA-001) CTE Student Er0		eports, open	the error	reports 19 12:51 PM
	EA-002) CTE Course Err0	Microsoft Excel	1 KB No	2 KB 809	•
	EA-003) CTE Staff Erro04	Microsoft Excel	1 KB No	3 KB 849	6 1/12/2019 12:51 PM
	TEA-004) CTE FTE Summ	Microsoft Excel . Ren	nember that er	ror reports v	vill appear as
	EA-005) CTE FTE Summ	Microsoft Excel . app	licable to each	LEA. LEAs co	ould receive any
	EA-006) CTE Approved	Microsoft Excel . nun	nber of error re	eports or nor	ne at all.
	EA-007) CTE FTE Daily 0	Microsoft Excel	1 KB No	2 KB 729	% 1/12/2019 12:51 PM
	TEA-008) CTE FTE Daily 0	Microsoft Excel	1 KB No	4 KB 849	% 1/12/2019 12:51 PM
E (C)	EA-009) CTE FTE Daily 0	Microsoft Excel	1 KB No	5 KB 879	6 1/12/2019 12:51 PM



43

CTE Errors

- A staff level error can reduce the CTE FTE for all students in courses that are affected by the staff error
- A course level error can reduce the CTE FTE for all of the students in the course
- A student level error can reduce a single student's CTE FTE
- Currently all severity codes on the Error Detail Reports appear as fatal

CTE S	Staff I	Error Detail Repo	ort	
			Staff Level Error Flags of "Y" from the CTE FTE Detail	
RPT DEST			Report will be listed on the CTE Staff Error Detail	
IRN	CODE	RESULT CODE DESCR	Report with a Result Code	
010101	SF0002	Teacher does not have appropr	1 -	irse
010101	SF0002		iate certificate/license to teach co	urse
010101	SF0004	Length of teacher scheduled in	struction over 1080 hours	
010101	SF0004	Length of teacher scheduled ins	struction over 1080 hours	
010101	SF0002	Teacher does not have appropr	iate certificate/license to teach co	urse
010101	SF0002	Teacher does not have appropr	iate certificate/license to teach co	urse

	CTE	Cou	Irse Error Detail	Report	
			N	Course Level Error Flags of "Y" from the CTE FTE	
	RPT DEST	RESULT		Detail Report will be listed on the CTE Course Error	SUBJCT
	IRN	CODE	RESULT CODE DESCR	Detail Report with a Result	CODE
	010101	CS0001	Curriculum code reported is not valic	Code that begins with "CS"	101300
	010101	CS0001	Curriculum code reported is not valic		101300
	010101	CS0003	Course with curriculum code V3 not o	correlated to anchor course	101300
	010101	CS0003	Course with curriculum code V3 not o	correlated to anchor course	101300
V	010101	CS0018	Correlated class missing for CBI cours	e	252525
	010101	CS0018	Correlated class missing for CBI cours	e	252525
					EMIS Alliance

CTE Student Error Detail Report

Student Level Error Flags of "Y" from the CTE FTE Detail Report will be listed on the CTE Student Error Detail Report with a Result Code that begins with "SC"

RPT DEST	RESULT		SEVERITY
IRN	CODE	RESULT CODE DESCR	CODE
010101	SC0001	CBI student not coded as disadvantaged	F
010101	SC0001	CBI student not coded as disadvantaged	F
010101	SC0001	CBI student not coded as disadvantaged	F
010101	SC0001	CBI student not coded as disadvantaged	F
010101	SC0014	Course CTE FTE is higher than student regular FTE	F
010101	SC0014	Course CTE FTE is higher than student regular FTE	F



Quick Check

The CTE FTE Detail Report uses Error Flags to indicate which Error Detail Report contains an error for that row of data. Sometimes an error is for a single student and sometimes an error relates to a classroom or classrooms of students.

- Can you find the Error Flag columns on the CTE FTE Detail Report and find the error on the associated student, course, or staff error report?
- Do your errors apply to single students or to groups of students?
- Have you applied filters to your error reports so that we can review each error in the next set of slides?



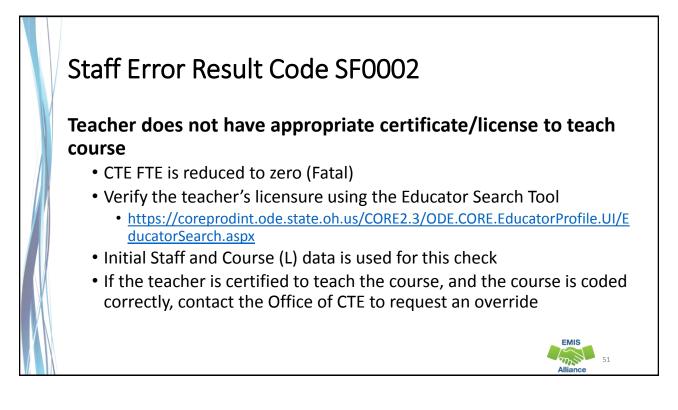


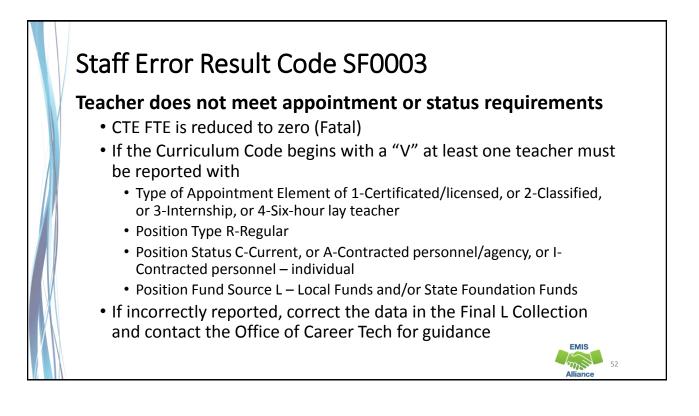
		rors				
(CTE	4-003) CTE Staff Error Detail	In the nex of slides w			
• F	Report	of staff with Error Result Codes				
RPT DEST	RESULT		on the Result Code and discuss troubleshooting the			
IRN 💌	CODE 🔽	RESULT CODE DESCR				
010101	SF0002	Teacher does not have appropriate certificate/licens				
010101	SF0002	Teacher does not have appropriate certificate/licens				
010101	SF0002	Teacher does not have appropriate certificate/licens	errors			
010101	SF0002	Teacher does not have appropriate certificate/license	e to teach course			
010101	SF0002	Teacher does not have appropriate certificate/license	e to teach course			
010101	SF0004	Length of teacher scheduled instruction over 1080 hou	th of teacher scheduled instruction over 1080 hours			
010101	SF0004	Length of teacher scheduled instruction over 1080 hou	10115			
010101	SF0004	ength of teacher scheduled instruction over 1080 hours				
010101	SF0004	Length of teacher scheduled instruction over 1080 hours				

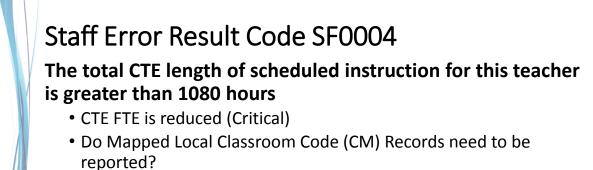


- When multiple teachers are associated with a course, the teacher who appeared on the Teacher Licensure Course Status Report (TLC) will be listed on this report
- Errors on the CTE Staff Error Detail Report can affect an entire classroom of students, so a single line on this report could cause multiple students to be affected on the CTE FTE Detail Report



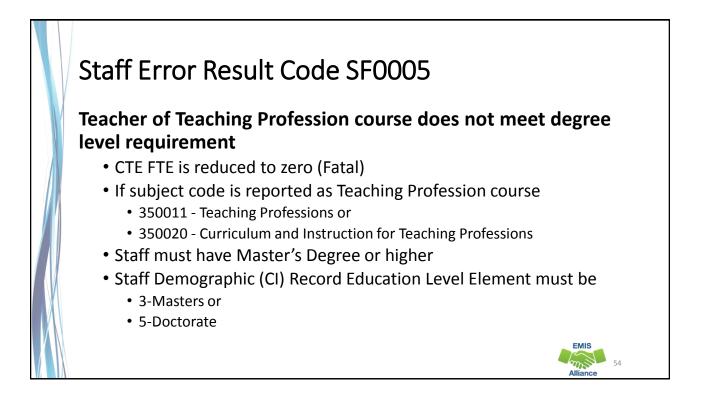


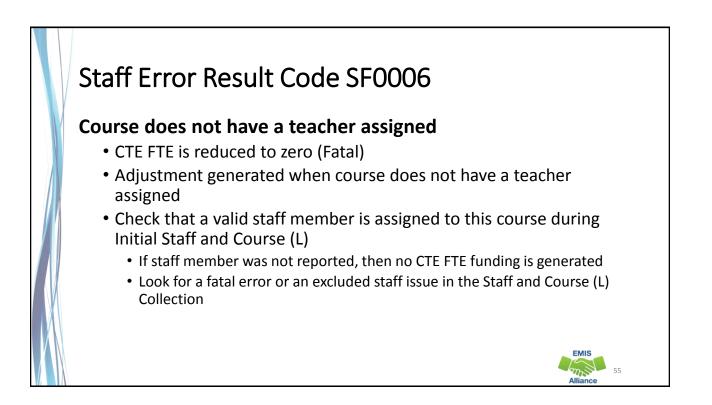


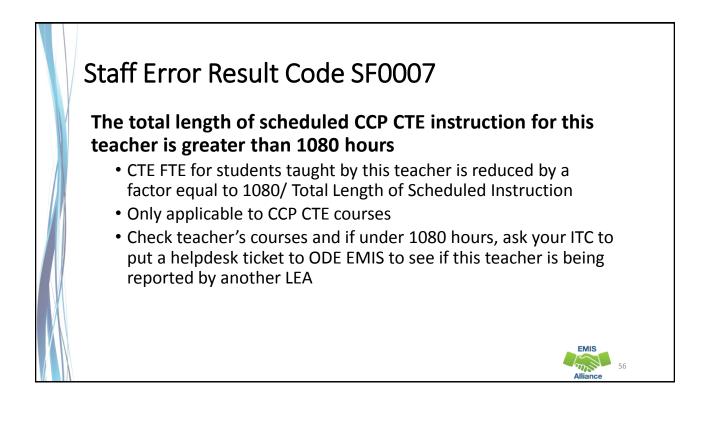


- Refer to EMIS Manual Section 4.6 Mapped Local Classroom Code (CM) Record for guidance
- Is this teacher teaching at multiple LEAs?
 - When a teacher teaches at multiple LEAs all hours are used in this check
- When there are multiple teachers associated with the course who are all over 1080 hours, the one with the lowest hours is used. In the case of a tie, the lowest Staff ID is used

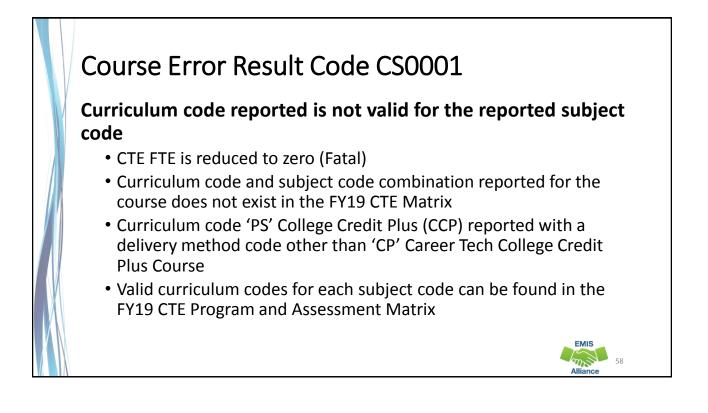


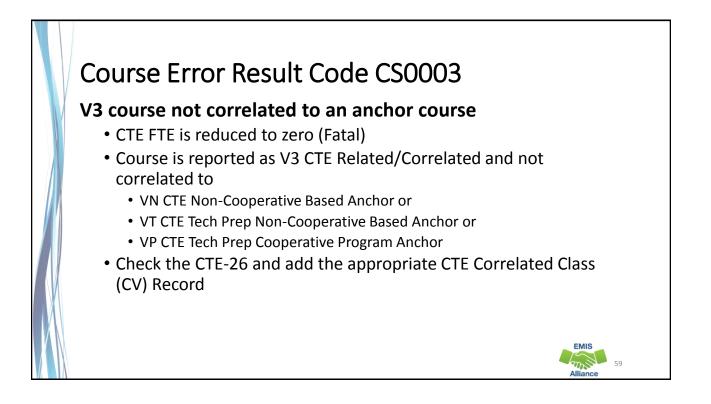


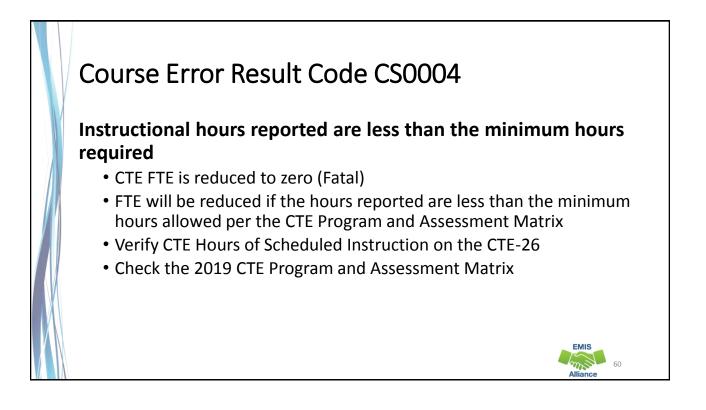




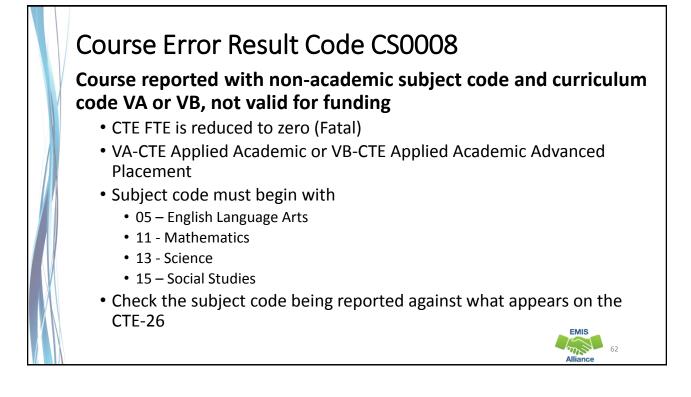
Cοι	irse	Errors			
(CTE	A-00)2) CTE Course Error Detail			
•	Repo	rt of courses with Error Result Codes	In the ne	ext	series
RPT DEST IRN 010101	CODE	RESULT CODE DESCR Curriculum code reported is not valid for the reported subject code	Result Co	ode	e will filter on the e and discuss oting the errors
010101	-	Curriculum code reported is not valid for the reported subject code	101	1300	Manufacturing
010101	CS0003	Course with curriculum code V3 not correlated to anchor course	101	L300	Manufacturing
010101	CS0003	Course with curriculum code V3 not correlated to anchor course	101	1300	Manufacturing
010101	CS0018	Correlated class missing for CBI course	252	2525	Career Based Interventio
010101	CS0018	Correlated class missing for CBI course	252	2525	Career Based Interventio
010101	CS0018	Correlated class missing for CBI course	252	2525	Career Based Interventio
					Alliance 57



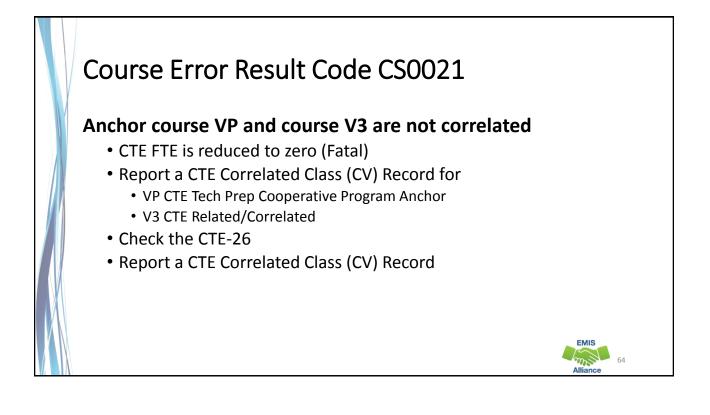


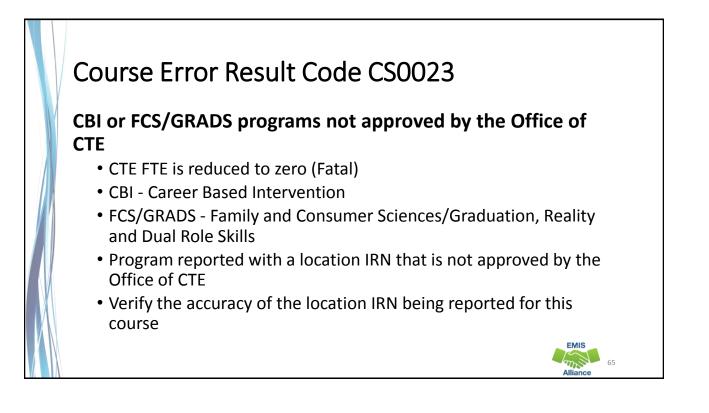


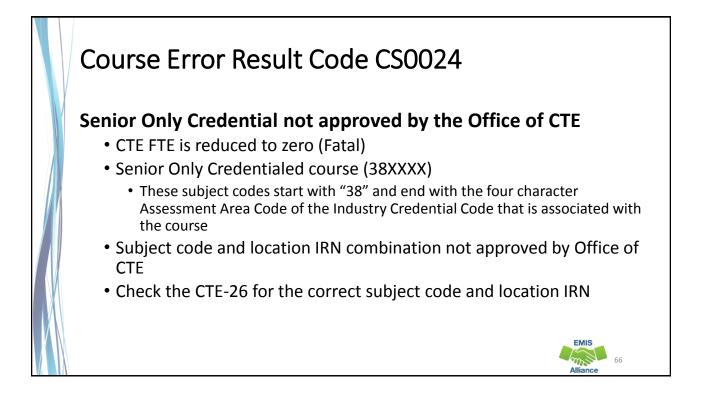
<section-header><section-header><section-header><section-header><list-item><list-item><list-item><list-item>

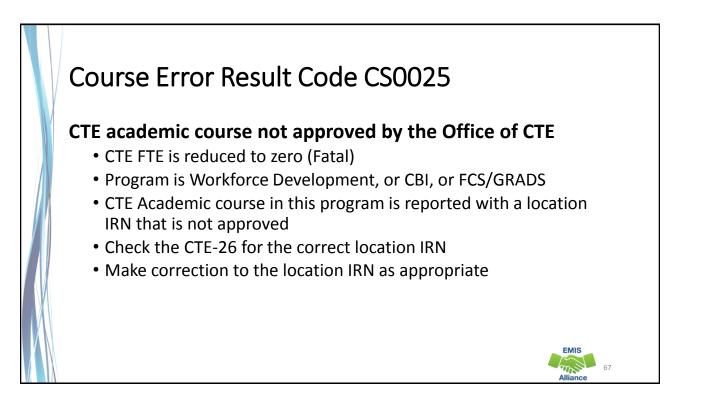


<section-header><section-header><list-item><list-item><list-item><list-item><list-item><list-item>

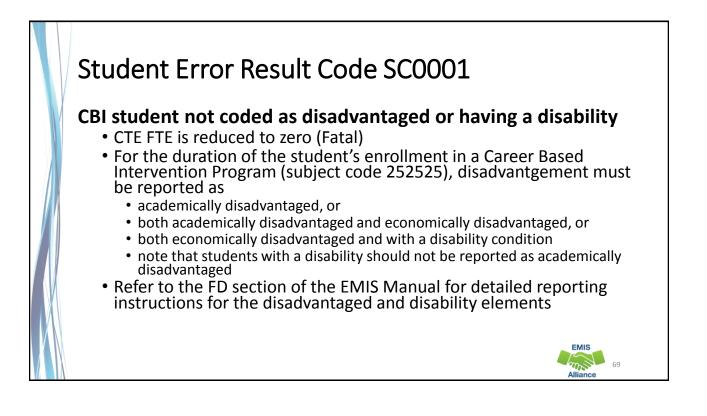


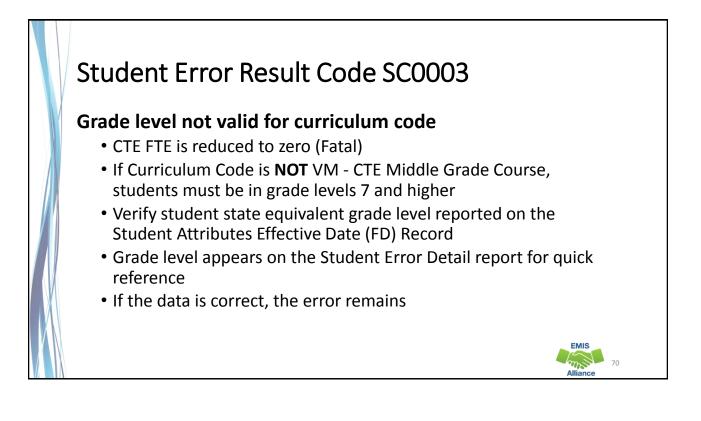


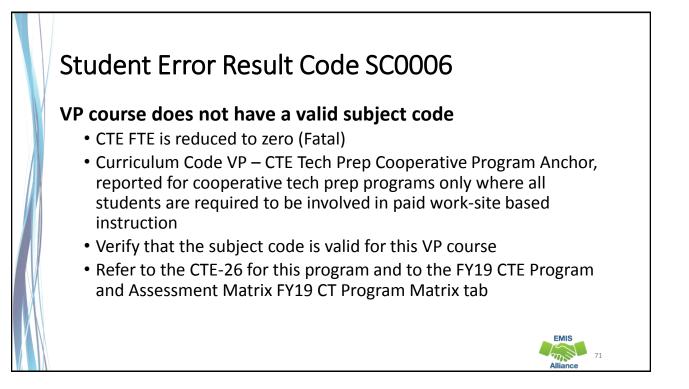


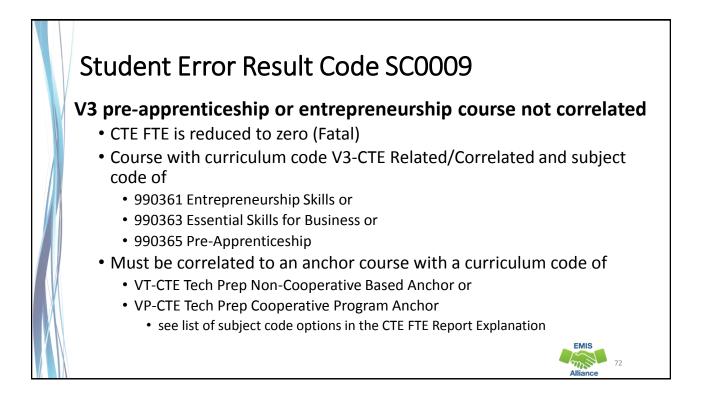


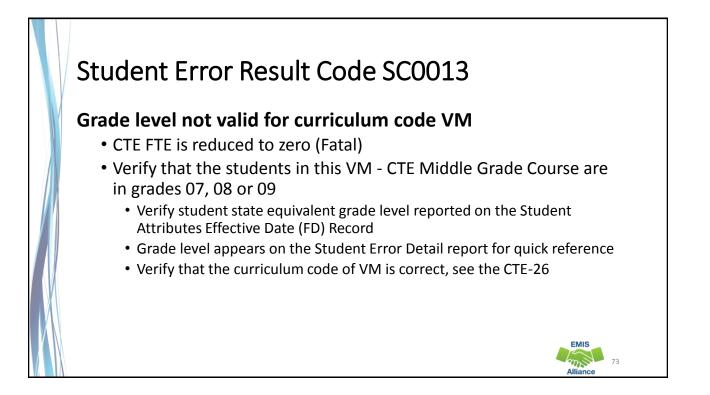
Stu	aen	t Errors				
(CTE	A-00	1) CTE Student Error Detail				
•	Report of students with Error Result Codes			In the next series of slides we will filter on the Result Code and discuss		
RPT DEST	RESULT		SEVERITY			
IRN 🔽	CODE	RESULT CODE DESCR	CODE 💌	troubles	shooting the errors	
010101	SC0001	CBI student not coded as disadvantaged	F	RO0666248		
010101	SC0001	CBI student not coded as disadvantaged	F	RO0666248		
010101	SC0001	CBI student not coded as disadvantaged	F	RO0666248		
010101	SC0001	CBI student not coded as disadvantaged	F	RO0666248		
010101	SC0001	CBI student not coded as disadvantaged	F	JB8220022		
010101	SC0001	CBI student not coded as disadvantaged	F	JB8220022		
010101	SC0001	CBI student not coded as disadvantaged	F	JB8220022		
010101	SC0001	CBI student not coded as disadvantaged	F	JB8220022		
010101	SC0014	Course CTE FTE is higher than student regular FTE	F	PN6622862		
010101	SC0014	Course CTE FTE is higher than student regular FTE	F	VW6604600		

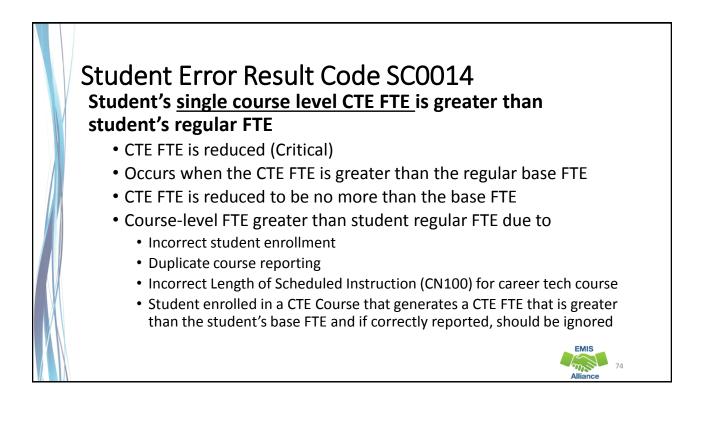


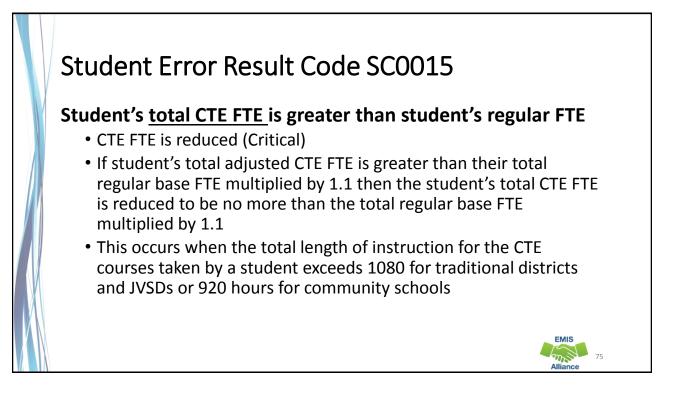


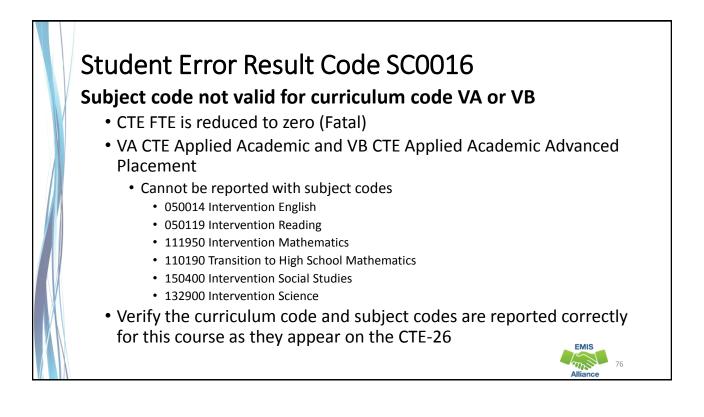


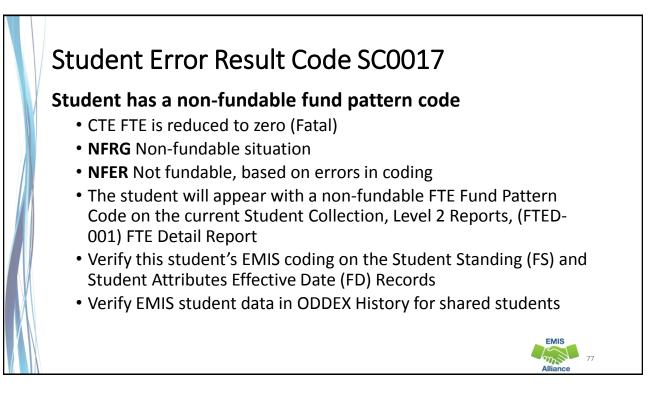










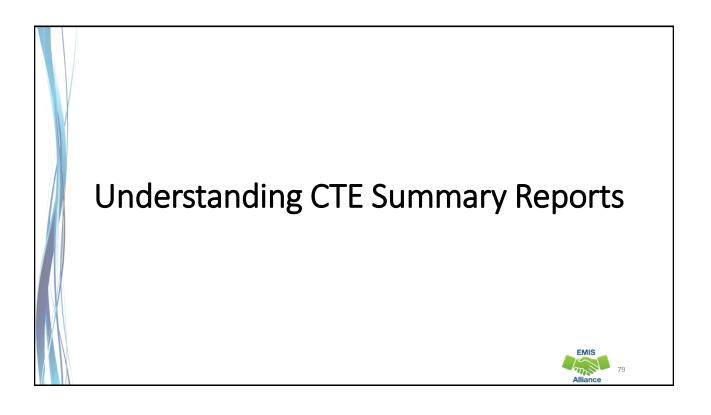


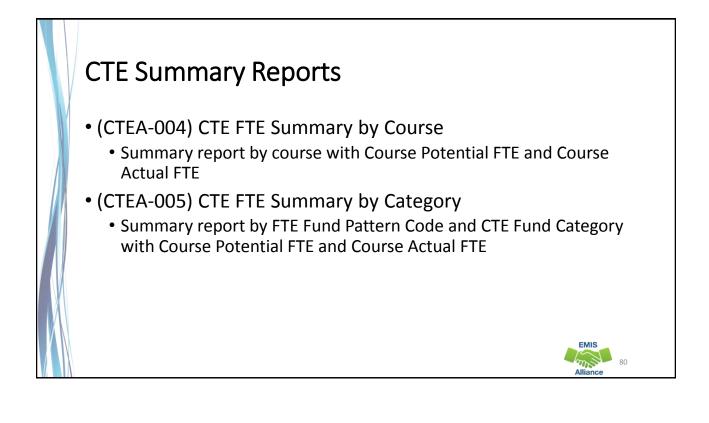
Quick Check

Resolving CTE FTE errors can require data correction and can sometimes require contacting the Office of Career Tech or the ODE EMIS Office

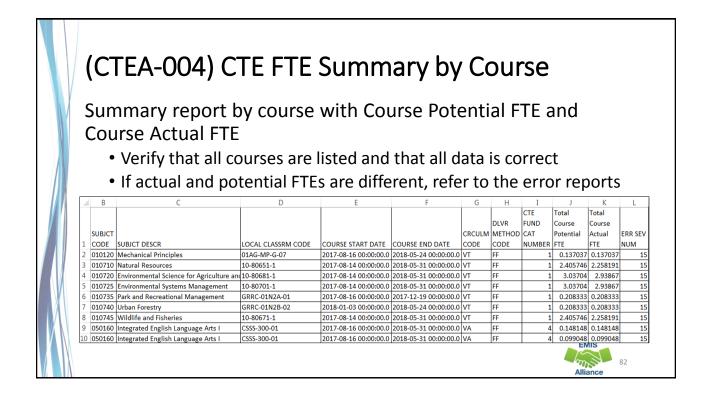
- Are you using the CTE FTE Report Explanation to understand the errors?
- Does the EMIS data align with the CTE-26 and the CTE Program and Assessment Matrix?
- Are you submitting updated EMIS data as changes are made?

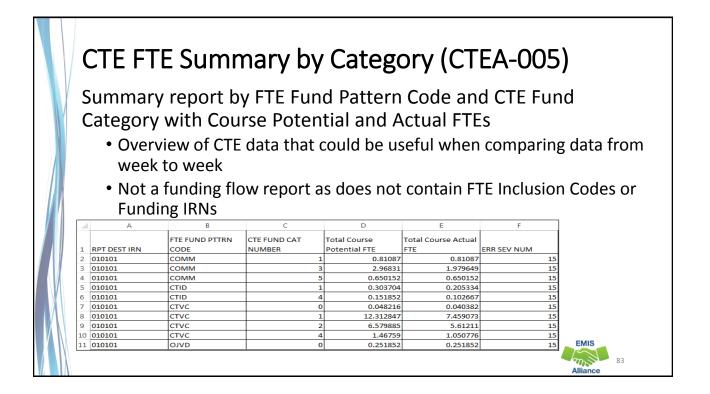


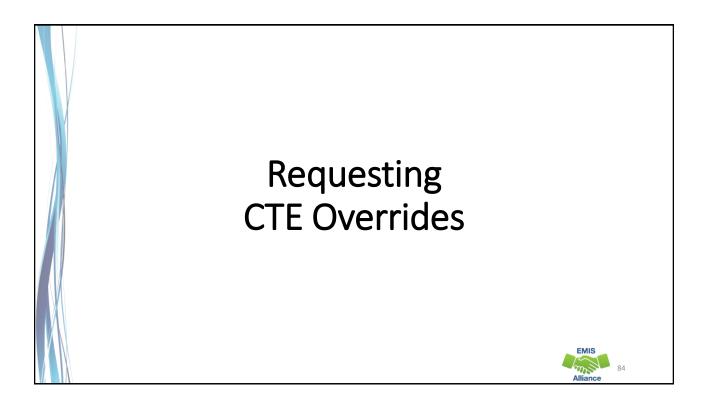




CTEA-000) CTE FTE Detail0 CTEA-001) CTE Student Er0	Microsoft Excel . Microsoft Excel . Microsoft Excel .	From the Level 2 Re Summary	ports	, open t			PM PM PM
(CTEA-002) CTE Staff Erro04	Microsoft Excel	. 1 KB	No	3 KB	84%	1/12/2019 12:51	
(CTEA-004) CTE FTE Summ	Microsoft Excel	. 4 KB	No	27 KB	88%	1/12/2019 12:51	PM
(CTEA-005) CTE FTE Summ	Microsoft Excel	. 1 KB	No	1 KB	61%	1/12/2019 12:51	PM
(CTEA-006) CTE Approved	Microsoft Excel	. 8 KB	No	107 KB	94%	1/12/2019 12:51	PM
(CTEA-007) CTE FTE Daily 0	Microsoft Excel	. 1 KB	No	2 KB	72%	1/12/2019 12:51	PM
(CTEA-008) CTE FTE Daily 0	Microsoft Excel	. 1 KB	No	4 KB	84%	1/12/2019 12:51	PM
(CTEA-009) CTE FTE Daily 0	Microsoft Excel	. 1 KB	No	5 KB	87%	1/12/2019 12:51	PM





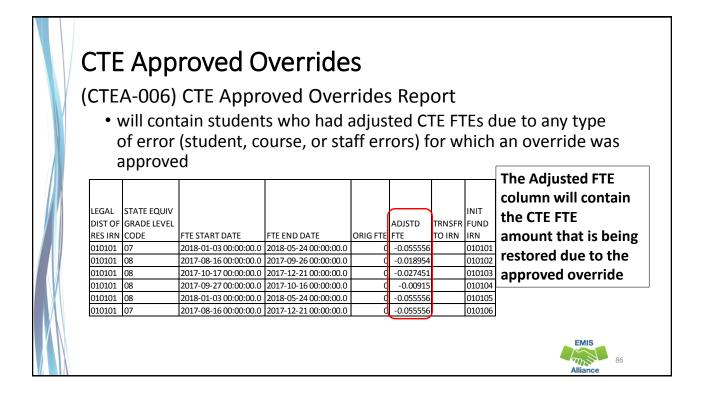


EMIS

85

CTE Overrides

- When CTE EMIS data is correct and CTE errors are generated, sometimes it is appropriate to request an override
- Once an override is approved, a CTE Approved Override Report will be generated in the Staff and Course (L) Collection Level 2 Reports
- The approved override will restore the CTE FTE for students affected by the error and the error will no longer appear in a CTE error report



Office of Career Tech

- To contact the Office of Career Tech, districts should call the main number (877-644-6338) and ask for a Career Technical Education Data Manager
- Some instances where districts should contact the Office of Career Tech
 - Career Technical Overrides
 - CTE-26 approval process
- Questions pertaining to CTE Accountability/CTE Report Card should be sent to accountability@education.ohio.gov

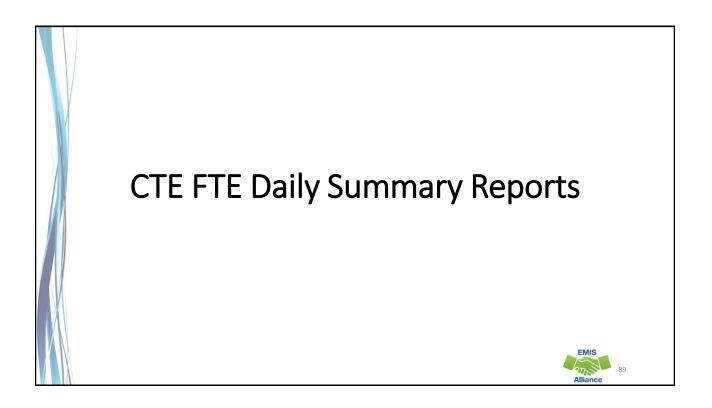
Quick Check

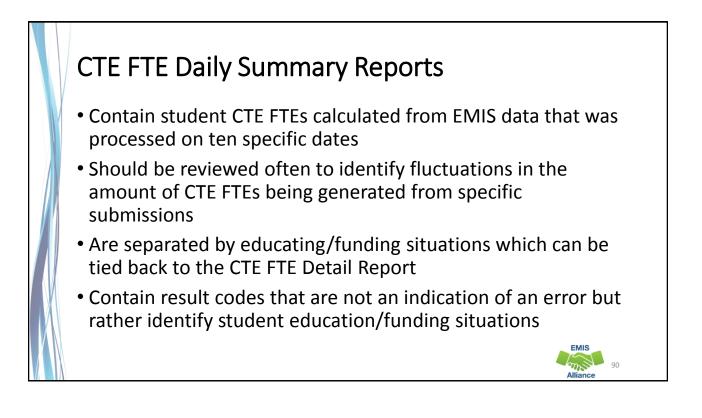
CTE overrides are sometimes necessary to allow CTE programs to be funded correctly. An override request can sometimes take a considerable amount of time to process. Submitting override requests as early as possible is recommended.

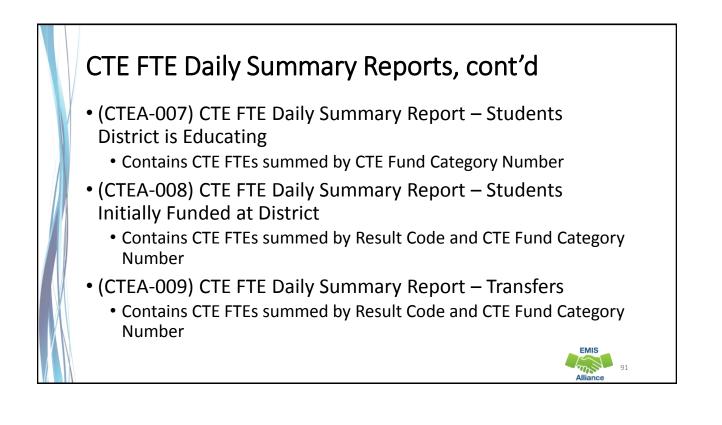
- Have you identified an issue that may require a CTE override?
- Have you contacted the Office of Career Tech to request an override?
- Did you check to see that an (CTEA-006) CTE Approved Overrides Report was received?



EMIS







CTE FTE Run Dates

- All three daily summary reports contain the same 10 Run Date Columns
- Most recent CTE FTEs are to the left and prior CTE FTEs are to the right

н	I	J	К	L	M	N	0	P	Q
LATEST RUN DATE- 01/10/2019	DATE-	SEC PRIOR RUN DATE- 01/06/2019	THIRD PRIOR RUN DATE- 01/04/2019	FOURTH PRIOR RUN DATE- 01/03/2019		PRIOR RUN DATE-	MONTH PRIOR RUN DATE- 12/11/2018	TWO MONTH PRIOR RUN DATE- 11/11/2018	THIRTY DAY
86.791793									
18.808156									
0	0	0	0	0	0	0	0	0	0
5.793675	5.793675	5.793675	5.793675	5.793675	5.793675	5.695526	5.36219	5.535159	5.669832
0.618055	0.618055	0.618055	0.618055	0.618055	0.618055	0.618055	0.618055	0.467392	0.618055
2.642087	2.642087	2.642087	2.642087	2.642087	2.642087	2.674336	2.630984	2.437914	2.660508
0.483501	0.43587	0.43587	0.43587	0.43587	0.43587	0.43587	0	0	0.4402
0.097248	0.097248	0.097248	0.097248	0.097248	0.097248	0.097248	0.097248	0.097248	0.097248
0.057806	0.057806	0.057806	0.057806	0.057806	0.057806	0.057806	0.057806	0	0.057806

fx x x x x x x x x x x x x x x x x x x	DRMULAS ATA	(CTEA-008) CTE FTI REVIEW VIEW More Name	Sele CTE fron	ect the b FTE values the Fo	lank cel ues and rmulas find flu	ls belov select A tab to	v the lutoSum	P	Q
LATEST RUN	PRIOR RUN	SEC PRIOR	THIRD PRIOR RUN	FOURTH PRIOR RUN	WEEK PRIOR		MONTH PRIOR RUN	PRIOR RI	nirty Day verage
DATE- 01/10/2019	a second second second	RUN DATE- 01/06/2019	DATE- 01/04/2019	DATE- 01/03/2019	RUN DATE- 01/03/2019	DATE- 12/27/2018	DATE- 12/11/2018	DATE- 11/11/2018	PRIOR
86.791793	86.791793	43.733444	86.658135	86.658135	86.658135	86.658135	86.658135	87.398331	86.679549
0 5.793675	0 5.793675	0 5.793675	0 5.793675	Dip in	CTE FTE	s after t	his run.	0 5.535159	5.669832
0.618055	0.618055	0.618055	0.618055	Issue v	vas reso	lved an	d	0.467392	0.618055
0.483501	0.43587	0.43587	0.43587				-	0	0.4402
0.097248	a tomat a state of the state of the	0.097248	0.057248		quent ru	n is higi	ner	0.097248	and the second second second
3.224378		3.224378	3.224378			3.224378			3.216721
0.116666	0.116666	0.116666	0.116666	0.116666	0.116666	0.116666	0.116666	0.116666	0.116666

Erre	or	Sev	ver	rity Codes								
the v	alue	fro	m tł	oks at the Thiri ne Latest Run t ou can miss it i	o dra	aw at	tent 't <u>loo</u>	ion t <u>ok of</u>	o diffe ten.	rence	s that ma	У
	RPT	ERR				LEVEL 2					e indicates a e value to ze	
MNIFST	DEST	SEV	RESULT CODE	RESULT CODE DESCR		REC TYPE	CAT NUMBER	SHORT	ACTIVE FLAG	LATEST RUN	N CTHIRTY DAY AVG	
	010101			District is initially funded - no tra		CTEA-008	1	-	Y	0	214.443993	
	010101	C		District is initially funded - no tra		CTEA-008	2	-	Y	100.061703		
				District is initially funded - no tra District is initially funded - no tra		CTEA-008 CTEA-008	5	1	Y	112.475788 502.269293	119.655085 386.382531	
	010101			District is initially funded - no tra		CTEA-008	5		Y	386.382531	386.382531	
	• •	licate	s a de	ecrease of 10% or h the Latest Run	Warn	• •			decrease ease of 2			94

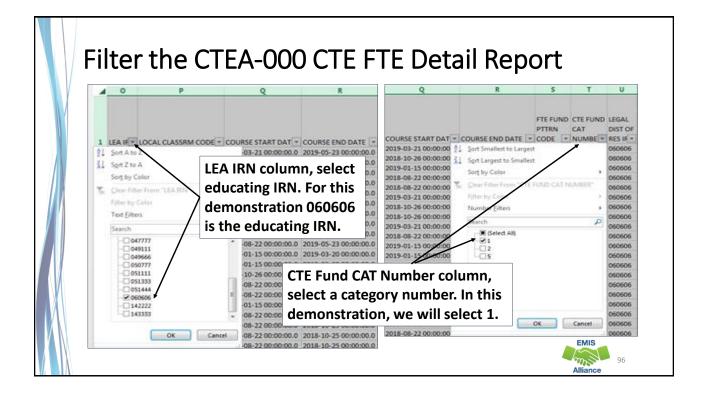
EMIS


Alliance

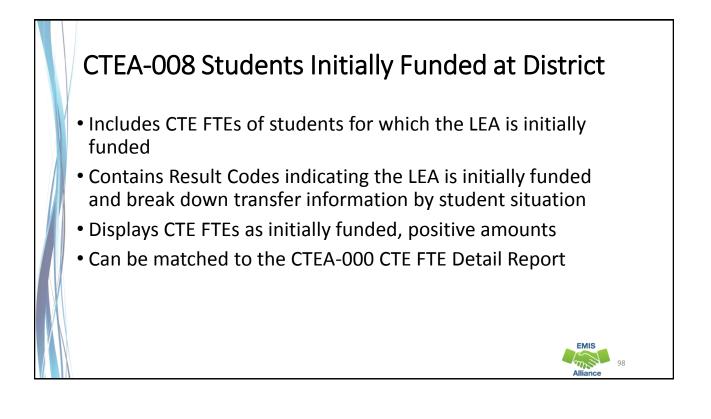
95

CTEA-007 Students District is Educating

- Includes CTE FTEs for students the LEA is educating regardless if the district is initially funded or if the funding will transfer to another LEA
- Result Code is SC0100 Students LEA is educating
 - This is the only result code on the CTEA-007 report
 - This result code could appear for any entity that receives CTE reports
- Match the data to the CTEA-000 CTE FTE Detail report to identify the students as part of a troubleshooting process
 - Filter on LEA IRN (educating) = IRN of entity receiving the report
 - Filter on CTE Fund Category Number



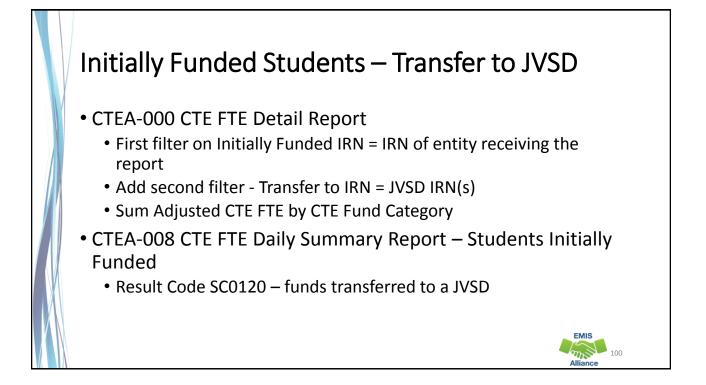





EMIS

Initially Funded Students – No Transfer

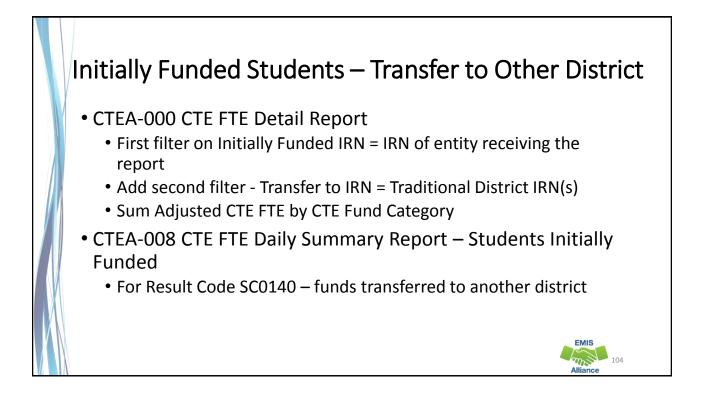
- CTEA-000 CTE FTE Detail Report
 - First filter on Initially Funded IRN = IRN of entity receiving the report
 - Add second filter Transfer to IRN = Blank
 - Sum Adjusted CTE FTE by CTE Fund Category
- CTEA-008 CTE FTE Daily Summary Report Students Initially Funded
 - For Result Code SC0110 no transfer of funds



	iy i dhaca			en to JVSD
Match th	he data to the CT	FEA-000 CTE	FTE D	etail report to identify the
				· · · · ·
initially f	unded students	whose fund	ing wii	ll be transferred to a JVSD
T U V	W X	Y Z AA AB	AC	Filter on Initially Funded
CTFA-0	00 CTE FTE Detail F	Report		Filler on milliany Funded
CTE FUN	be creite betairt	-		IRN= IRN of entity receiving
CAT DIST OF LEVEL		ADJSTD TRNSFR INIT	COURSE ENRL	ININ- ININ OF EITHEY FECERVING
NUMBE - RES IF - COD		DRIG F - FTE - TO IR - FUND IF		the report
	2019-03-21 00:00:00.0 2019-05 A to Z	060606	2019-03-21 00	thereport
	2018-10-26 00:00:00.0 2019-01 Z	860606	2018-10-26 00	
	2019-01-15 00:00:00.0 2019-03 Sort by Colo	or > 060606	2019-01-15 00	
	2018-08-22 00:00:00.0 2018-10	rom "TRNSFR TO IRN" 060606	2018-08-22 00	
	2018-10-03 00:00:00:0 2019-01	000000	2018-08-22 00	
	2018-10-26 00:00:00.0 2019-01 Text Eilters	^] FI	iter on	Transfer to IRN for specific LEA typ
	2019-03-21 00:00:00.0 2019-05			
	2018-08-22 00:00:00 0 2019-05	n 🚽 In	this de	emonstration we select the four
	2019-01-15 00:00:00.0 2019-03		'SD IRN	S
	2018-10-26 00:00:00.0 2019-01			
	2018-08-22 00:00:00 0 2019-05		2018-08-22 00	
	2018-08-22 00:00:00.0 2019-01 □ 14222	14	2018-08-22 00	
5 060606 12	2019-01-15 00:00:00.0 2019-05		2019-01-15 00	
5 060606 08	2018-08-22 00:00:00.0 2018-10		2018-08-22 00	
	2018-09-04 00:00:00.0 2018-10	060606	2018-08-22 00	
	2018-08-22 00:00:00.0 2018-09	OK Cancel 060606	2018-08-22 00	EMIS
5 060606 08	2018-08-22 00:00:00.0 2018-10	.: 060606	2018-08-22 00	



Initially Funded Students – Transfer to COMM/STEM CTEA-000 CTE FTE Detail Report First filter on Initially Funded IRN = IRN of entity receiving the report Add second filter – Fund Pattern Code = COMM and STEM Sum Adjusted CTE FTE by CTE Fund Category CTEA-008 CTE FTE Daily Summary Report – Students Initially Funded For Result Code SC0130 – funds transferred to a Community School/STEM

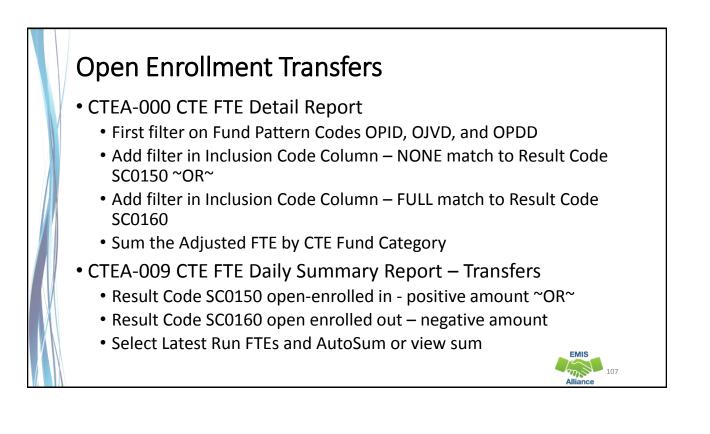


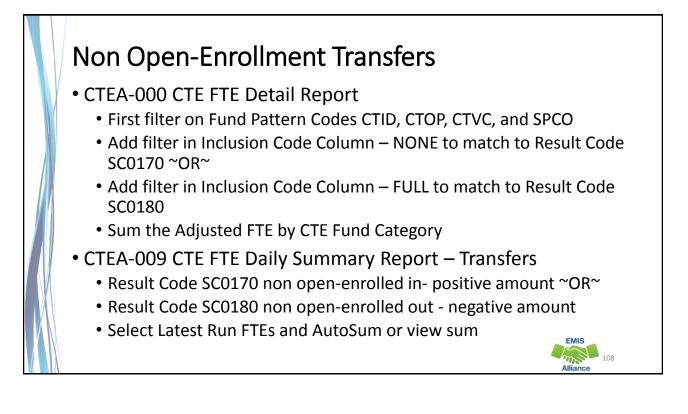
CTEA-009 Transfers Includes CTE FTEs that will either transfer in or out from the LEA receiving the report Displays CTE FTEs that transfer in as positive amounts and CTE FTEs that transfer out as negative amounts Includes CTE FTEs for students who are in open enrollment situations attending community schools or STEM schools Can be matched to the CTEA-000 CTE FTE Detail Report

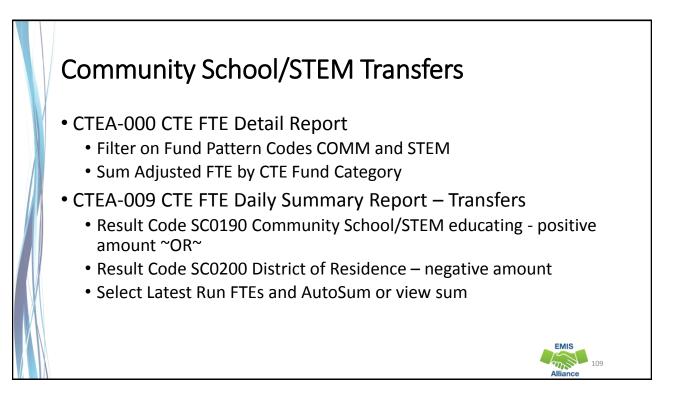
Result Codes

- SC0150 Open-enrolled in, initially funded elsewhere and funding transferred to educating LEA (positive amount)
- SC0160 Open-enrolled out, initially funded then funding is transferred to the educating LEA (negative amount)
- SC0170 Non open-enrolled in, initially funded elsewhere then funding is transferred to educating LEA (positive amount)
- SC0180 Non open-enrolled out, initially funded then funding is transferred to the educating LEA (negative amount)
- SC0190 Community School/STEM educating, funding transferred in (positive amount)
- SC0200 Resident student at Community School/STEM, funding transferred (negative amount)









Quick Check

CTE FTE Daily Summary Reports are helpful to identify fluctuations in CTE FTEs that could affect funding. They can also be used to follow the flow of CTE funding based on student situations.

- Are you checking the Daily Summary reports often to avoid any negative impacts on CTE funding?
- Can you identify individual students in the Daily Summary reports by filtering the CTE FTE Detail Report?
- Are you sharing these reports with others in your district?



Summary

- CTE reports contain data to verify and issues to correct
- The troubleshooting process requires interaction between the CTE FTE Detail Report and the error reports
- Use the CTE FTE Summary Reports to verify data and to compare data from previous versions of the reports
- Confirm that corrections have been made in the source system and that new EMIS data has been submitted in order for CTE reports to be updated

